

Unsupervised learning of object landmarks by factorized spatial embeddings

James Thewlis
University of Oxford
jdt@robots.ox.ac.uk

Hakan Bilen
University of Oxford
University of Edinburgh
hbilen@robots.ox.ac.uk

Andrea Vedaldi
University of Oxford
vedaldi@robots.ox.ac.uk

Abstract

Learning automatically the structure of object categories remains an important open problem in computer vision. In this paper, we propose a novel unsupervised approach that can discover and learn landmarks in object categories, thus characterizing their structure. Our approach is based on factorizing image deformations, as induced by a viewpoint change or an object deformation, by learning a deep neural network that detects landmarks consistently with such visual effects. Furthermore, we show that the learned landmarks establish meaningful correspondences between different object instances in a category without having to impose this requirement explicitly. We assess the method qualitatively on a variety of object types, natural and man-made. We also show that our unsupervised landmarks are highly predictive of manually-annotated landmarks in face benchmark datasets, and can be used to regress these with a high degree of accuracy.

1. Introduction

The appearance of objects in images depends strongly not only on their intrinsic properties such as shape and material, but also on accidental factors such as viewpoint and illumination. Thus, learning from images about objects as intrinsic physical entities is extremely difficult, particularly if no supervision is provided.

Despite these difficulties, the performance of object detection algorithms has been rising steadily, and deep neural networks now achieve excellent results on benchmarks such as PASCAL VOC [17] and Microsoft COCO [39]. Still, it is unclear whether these models conceptualise objects as intrinsic entities. Early object detectors such as HOG [13] and DPMs [18] were based on 2D templates applied in a translation and scale invariant manner to images. Recent detectors such as SSD [42] make this even more extreme and learn different templates (filters) for different scales and even different aspect ratios of objects. Hence, these models are likely to capture objects as image-based phenomena, representing them as a collection of weakly-related 2D pat-

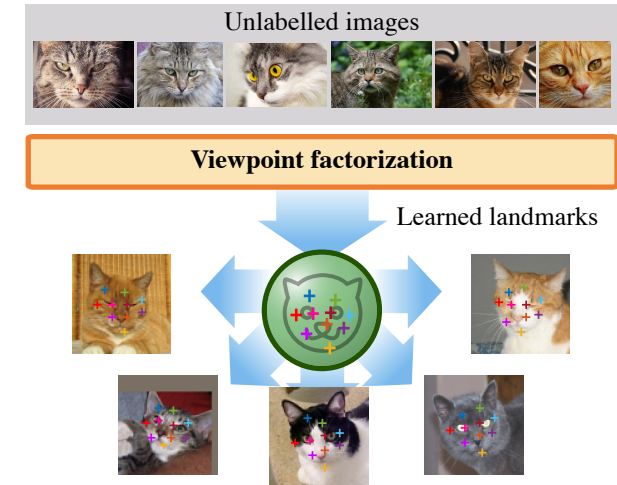


Figure 1. We present a novel method that can learn **viewpoint invariant landmarks without any supervision**. The method uses a process of viewpoint factorization which learns a deep landmark detector compatible with image deformations. It can be applied to rigid and deformable objects and object categories.

terns.

Achieving a deeper understanding of objects requires to model their intrinsic viewpoint-independent structure. Often this structure is defined manually by specifying entities such as landmarks, parts, and skeletons. Given sufficient manual annotations, it is possible to teach deep neural networks and other models to recognize such structures in images. However, the problem of *learning such structures without manual supervision* remains largely open.

In this paper, we contribute a new approach to learn viewpoint-independent representations of objects from images without manual supervision (fig. 1). We formulate this task as a *factorization problem*, where the effects of image deformations, arising for example from a viewpoint change, are explained by the motion of a reference frame attached to the object and independent of the viewpoint.

After describing the general principle (sec. 3.1), we investigate a particular instantiation of it. In this model, the structure of an object is expressed as a set of *landmark points* (sec. 3.2) detected by a neural network. Differently

from traditional keypoint detectors, however, the network is learned without manual supervision. Learning considers pairs of images related by a warp and requires the detector’s output to be *equivariant* with the transformation (sec. 3.3). Transformations could be induced by real-world viewpoint changes or object deformations, but we show that meaningful landmarks can be learned even by considering random perturbations only.

We show that this method works for individual rigid and deformable object *instances* (sec. 3.1.1) as well as for object *categories* (sec. 3.1.2). This only requires to learn a single neural network to detect the same set of landmarks for images containing different objects in a category. While there is no *explicit* constraint that forces landmarks for different instances to align, we show that, in practice, this tends to occur automatically.

The method is tested qualitatively on a variety of different object types, including shoes, animals, and human faces (sec. 4). We also show that the unsupervised landmarks are highly predictive of manually-annotated landmarks, and can be used to detect these with a high degree of accuracy. In this manner, our method can be used for unsupervised pre-training of semantic landmark detectors.

2. Related work

Flow. Matching images up to a motion-induced deformation links back to the work of Horn and Schunck [26] on optical flow and to deep learning approaches for its computation [21, 57, 28]. Flow can also be defined semantically rather than geometrically [40, 32, 46, 77, 76]. While our method also establishes geometric and (indirectly) semantic correspondences, it goes beyond that by learning a single set of viewpoint independent landmarks which are valid for *all* images at once.

Parts. A traditional method to describe the structure of objects is to decompose them into their constituent parts. Several unsupervised methods to learn parts exist, from the constellation approach used in [19, 9, 62] to the Deformable Parts Model (DPM) [18] and many others. More recently, AnchorNet [48] successfully learns parts that match different object instances as well as different object categories using only image-level supervision; furthermore, they propose a part orthogonality constraint similar to our own. While the concepts of landmarks and parts are similar, our training method differs substantially from these approaches: rather than learning parts as a byproduct of learning a (deformable) discriminator, our landmark points are trained to fit geometric deformations directly.

Deformation-prediction networks. *Warpnet* [30] learns a neural networks that, given two images, predicts a Thin Plate Spline (TPS [6]) that aligns them. While our landmarks can also be seen as a representation of transformations (as matching them between image pairs induces one),

learning such landmarks is unique to our method. The Deep Deformation Network of [69] predicts image transformations to refine landmarks using a “Point Transformer Network”, but their landmarks are learned using full manual supervision, whereas our method is fully unsupervised. Very recently [53] learn a neural network that also aligns two images by estimating the transformation between them, implicitly learning feature extractors that could be similar to keypoints; however, our work explicitly trains a network to output keypoints that are equivariant to such transformations.

Landmark detection. There is an extensive literature on landmark detectors, particularly for faces. Examples include Active Appearance Models [11], along with subsequent improvements [44, 12] and others using templates [51] or parts [80]. Other approaches directly regress the landmark coordinates [59, 14, 10, 52]. Deep learning methods use cascaded CNNs [56], coarse-to-fine autoencoders [70], auxiliary attribute prediction [73, 74], learned deformations [69] and LSTMs [64]. Beyond faces, there is work on humans [65, 58], birds [55, 41, 69] and furniture [63]. More general pose estimation including the case of landmarks is explored in [16]. Our method can build on any such detector architecture and can be used as a pre-training strategy to learn landmarks with no or less supervision.

Equivariance constraint. A variant of the equivariance constraint used by our method was proposed by [37] to learn feature point detectors for image matching. We build on a similar principle, but use it to learn intrinsic landmarks for object categories instead of generic SIFT-like features with a robust learning objective and learn to detect a set of complementary landmarks rather than a single one at a time.

Unsupervised pretraining. Unsupervised pre-training has received significant interest with the popularization of data-hungry deep networks [5, 24, 23]. Unsupervised learning is based on training a network to solve auxiliary tasks, for which supervision can be obtained without manual annotations. The most common of such tasks is to *generate* the data (autoencoders [7, 4, 25]); or one can remove some information in images and train a network to reconstruct it (denoising [60], ordering patches [15, 47], inpainting [50], analyzing motion [1, 49, 61, 20, 45], and colorizing images [71, 35]). Our method can be seen in this light as trying to undo a synthetic deformation applied to an image.

Our method is also related to unsupervised learning for faces, such as alignment based on a face model [78], learning meaningful descriptors [67, 22], and learning a part model [38]. Huang *et al.* [27] learn joint alignment of faces using deep features, and Jaiswal *et al.* [29] use clustering to discover head modes in order to refine manually-defined landmarks in an unsupervised manner, both using generative principles. None of these methods learns landmarks from scratch.

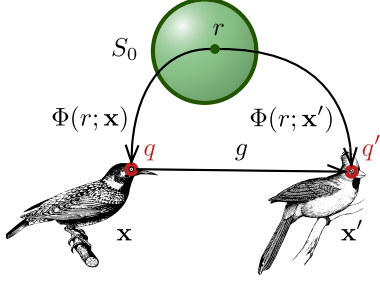


Figure 2. **Modelling the structure of objects.** Points r in the reference space S_0 (conceptually a sphere) index corresponding points in different object instances. Given an image \mathbf{x} , the map $\Phi(r; \mathbf{x})$ detects the location q of the reference point r . The map must be compatible with warps g of the objects. For different views of the same (deformable) object instance, the warp g is defined geometrically, whereas for object categories (as shown) it is defined semantically.

3. Method

Sec. 3.1 introduces the method of viewpoint factorization for learning an intrinsic reference frame for object instances and categories. Then, sec. 3.2 applies it to learn object landmarks and sec. 3.3 discusses the details of the learning formulation.

3.1. Structure from viewpoint factorization

Let $S \subset \mathbb{R}^3$ be the surface of a physical object, say a bird, and let $\mathbf{x} : \Lambda \rightarrow \mathbb{R}$ be an image of the object, where $\Lambda \subset \mathbb{R}^2$ is the image domain (fig. 2). The surface S is an intrinsic property of the object, independent of the particular image \mathbf{x} and of the corresponding viewpoint. We consider the problem of learning a function $q = \Phi_S(p; \mathbf{x})$ that maps object points $p \in S$ to the corresponding pixels $q \in \Lambda$ in the image.

We propose a new method to learn Φ_S automatically through a process of viewpoint factorization. To this end, consider a second image \mathbf{x}' of the object seen from a different viewpoint. Occlusion notwithstanding, one can write $\mathbf{x}' \approx \mathbf{x} \circ g$ where $g : \mathbb{R}^2 \rightarrow \mathbb{R}^2$ is the image warp induced by the viewpoint change. Using the map Φ_S , the warp g can be factorised as follows:

$$g = \Phi_S(\cdot; \mathbf{x}') \circ \Phi_S(\cdot; \mathbf{x})^{-1}. \quad (1)$$

In other words, we can decompose the warp $g : q \mapsto q'$ as first finding the intrinsic object point $p = \Phi_S^{-1}(q; \mathbf{x})$ corresponding to pixel q in image \mathbf{x} and then finding the corresponding pixel $q' = \Phi_S(p; \mathbf{x}')$ in image \mathbf{x}' .

The factorization eq. (1) is more conveniently expressed as the following *equivariance constraint*:

$$\forall p \in S : \Phi_S(p; \mathbf{x} \circ g) = g(\Phi_S(p; \mathbf{x})). \quad (2)$$

This constraint simply states that the points p must be detected in a manner which is consistent with a viewpoint change.

In order to learn the map Φ_S , we express the latter as a deep neural network and learn it to satisfy constraint (2) in a Siamese configuration, supplying triplets $(\mathbf{x}, \mathbf{x}', g)$ to the learning process. Note that, if we are given two views \mathbf{x} and \mathbf{x}' of the same object, the viewpoint transformation g is often unknown. Instead of trying to recover g , inspired by [30], we propose to synthesize transformations g at random and use them to generate \mathbf{x}' from \mathbf{x} . While this approach only uses unannotated images of the object, it can still learn meaningful landmarks (sec. 4).¹

Discussion. While learning only considers deformations of the same image, the model still learns to bridge automatically across moderately different viewpoints (see fig. 5). However we leave very large out-of-plane rotations, which would require to handle partial occlusions of the landmarks, to future work.

3.1.1 Deformable objects

The method developed above extends essentially with no modification to deformable objects. Suppose that the surface S deforms between images according to isomorphisms $w : \mathbb{R}^3 \rightarrow \mathbb{R}^3$. We tie the shape variants $wS = \{w(p) : p \in S\}$ together by introducing a common reference space S_0 , which we call an *object frame*. Barring topological changes, we can establish isomorphisms π_S mapping reference points $r \in S_0$ to fixed surface points $\pi_S(r) \in S$, in the sense that $\forall w : w(\pi_S(r)) = \pi_{wS}(r)$. Then, by using the substitution $\Phi(r; \mathbf{x}) = \Phi_S(\pi_S(r); \mathbf{x})$, we can rewrite the equivariance constraint (2) as

$$\forall r \in S_0 : \Phi(r; \mathbf{x} \circ g) = g(\Phi(r; \mathbf{x})). \quad (3)$$

This simply states that one expects surface points to be detected equivariantly with viewpoint-induced deformations as well as with deformations of the object surface.

3.1.2 Object categories

In addition to deformable objects, our formulation can easily account for shape variations between object instances in the same category. To do this, one simply makes the assumption that all object surfaces S are isomorphic to the same reference shape S_0 (fig. 2).

Differently from the case of deformable objects, geometry alone does not force the mappings π_S for different object instances S to be related. Nevertheless, we would like to choose such mappings to be *semantically consistent*; for example, if $\pi_S(r)$ is the right eye of face S , then we would like

¹If \mathbf{x} and \mathbf{x}' are given but g is unknown, one can rewrite eq. (2) by expressing the warp g as a function of the predicted landmarks (as the solution of the equation $\forall p : \Phi_S(p; \mathbf{x}') = g\Phi_S(p; \mathbf{x})$), and then by measuring the alignment quality in appearance space as $\|\mathbf{x}' - \mathbf{x} \circ g\|$. However, this approach provides a weaker supervisory signal and is somewhat more complex to implement.

$\pi_{S'}(r)$ to be the right eye of face S' . An important contribution of this work is to show that semantically-meaningful correspondences emerge automatically by simply sharing *the same learned mapping* Φ between all object instances in a given category. The idea is that, by learning a single rule that detects object points consistently with deformations, these points tend to align between different object instances as this is the smoothest solution.

3.2. Landmark detection networks

In this section we instantiate concretely the method of sec. 3.1. First, one needs to decide how to represent the maps $\Phi(\cdot; \mathbf{x}) : S_0 \rightarrow \Lambda$ as the output of a neural network or other computational model. Our approach is to *sample* this function at a set of K discrete reference locations $\Phi(\mathbf{x}) = (\Phi(r_1; \mathbf{x}), \dots, \Phi(r_K; \mathbf{x}))$. In this manner, the function $\Phi(\mathbf{x})$ can be thought of as detecting the location $p_k = \Phi(r_k; \mathbf{x})$ of K *object landmarks*. We do not attach particular constraints to the set of landmarks, which can be thought of as an index set $r_k = k, k = 1, 2, \dots, K$.

If Φ is implemented as a neural network, one can use any of the existing architectures for keypoint detection (sec. 2). Most of such architectures are based on estimating *score maps* $\Psi(\mathbf{x}) \in \mathbb{R}^{H \times W \times K}$, associating a score $\Psi(\mathbf{x})_{uk}$ to each landmark r_k and image location $u \in \{1, \dots, H\} \times \{1, \dots, W\} \subset \mathbb{R}^2$. The score maps can be transformed into probability maps by using the *softmax* operator σ :

$$p(u|\mathbf{x}, r) = \sigma[\Psi(\mathbf{x})]_{ur} = \frac{e^{\Psi(\mathbf{x})_{ur}}}{\sum_v e^{\Psi(\mathbf{x})_{vr}}}.$$

Following [66], it is then possible to extract a landmark location by using the soft argmax operator, which computes the expected value of this density:

$$u_r^* = \sigma_{\arg}[\Psi(\mathbf{x})]_r = \sum_u u p(u|\mathbf{x}, r) = \frac{\sum_u u e^{\Psi(\mathbf{x})_{ur}}}{\sum_v e^{\Psi(\mathbf{x})_{vr}}}.$$

The overall network, computing the location of the K landmarks, can then be expressed as

$$\Phi(\mathbf{x}) = \sigma_{\arg}[\Psi(\mathbf{x})]. \quad (4)$$

Discussion. An alternative approach for representing the maps $S_0 \rightarrow \Lambda$ is to predict the parameters of a parametric transformation t . Assuming that the reference set $S_0 \subset \mathbb{R}^2$ is a space of continuous coordinates, the transformation t could be an affine one [37] or a thin plate spline (TPS) [30]. This has the advantage of capturing in one step a dense set of object points and can be used to impose smoothness on the map.

However, using discrete landmarks is more robust and general. For example, individual landmarks may be undetectable because occluded, and this model can handle this

case more easily without disrupting the estimate of the visible landmarks. Furthermore, one does not need to make assumptions on the family of allowable transformations, which could be difficult in general.

3.3. Learning formulation

In this section, we show how the equivariance constraint (3) can be used to learn Φ from examples. The idea is to setup the learning problem as a *Siamese* configuration, in which the output of Φ on two images \mathbf{x} and \mathbf{x}' is assessed for compatibility with respect to the deformation g and the equivariance constraint (3). We can express this condition as the loss term:

$$\mathcal{L}_{\text{align}} = \frac{1}{K} \sum_{r=1}^K \|\Phi(\mathbf{x} \circ g)_r - g(\Phi(\mathbf{x})_r)\|^2. \quad (5)$$

In the rest of the section, we discuss two extensions to eq. (5) that allow the system to train better landmarks: formulating the loss directly in terms of the keypoint probabilities and adding a diversity term.

Probability maps loss. Equation (5) uses the soft argmax operator in order to localise and then compare landmarks. We show here that one can skip this step by writing a loss directly in terms of the probability maps, which provides a more direct and stable gradient signal. The idea is to replace eq. (5) with the loss term

$$\mathcal{L}'_{\text{align}} = \frac{1}{K} \sum_{r=1}^K \sum_{uv} \|u - g(v)\|^2 p(u|\mathbf{x}, r) p(v|\mathbf{x}', r) \quad (6)$$

where $p(u|\mathbf{x}, r) = \sigma[\Psi(\mathbf{x})]_{ur}$ and $p(v|\mathbf{x}', r) = \sigma[\Psi(\mathbf{x}')_{vr}]$ are the landmark probability maps extracted from images \mathbf{x} and \mathbf{x}' .

Minimizing loss (6) has two desirable effects. First, it encourages the two probability maps to overlap and, second, it encourages them to be highly concentrated. In fact, the loss is zero if, and only if, both p and q are delta functions *and* if the corresponding landmark locations match up to g .

While a naive implementation of (6) requires to visit all pairs of pixels u and v in both images, with a quadratic complexity, a linear-time implementation is possible by decomposing the loss as:

$$\begin{aligned} & \sum_u \|u\|^2 p(u|\mathbf{x}, r) + \sum_v \|g(v)\|^2 p(v|\mathbf{x}', r) \\ & - 2 \left(\sum_u u p(u|\mathbf{x}, r) \right)^\top \cdot \left(\sum_v g(v) p(v|\mathbf{x}', r) \right). \end{aligned}$$

Diversity loss. The equivariance constraint eq. (3) and its corresponding losses eqs. (5) and (6) ensure that the network learns at least one landmark aligned with image deformations. However, there is nothing to prevent the network from learning K identical copies of the same landmark.

In order to avoid this degenerate solution, we add a *diversity* loss that requires probability maps of different landmarks to fire in different parts of the image. The most obvious approach is to penalize the mutual *overlap* between maps for different landmarks r and r' :

$$\mathcal{L}_{\text{div}}(\mathbf{x}) = \frac{1}{K^2} \sum_{r=1}^K \sum_{r'=1}^K \sum_u p(u|\mathbf{x}, r) p(u|\mathbf{x}, r'). \quad (7)$$

This term is zero only if, and only if, the support of the different probability maps is disjoint.

The disadvantage of this approach is that it is *quadratic* in the number of landmarks. An alternative and more efficient diversity loss is:

$$\mathcal{L}'_{\text{div}}(\mathbf{x}) = \sum_u \left(\sum_{r=1}^K p(u|\mathbf{x}, r) - \max_{r=1, \dots, K} p(u|\mathbf{x}, r) \right). \quad (8)$$

Just like eq. (7), this loss is zero only if the support of the distributions is disjoint. In fact the sum of probability values at a given point u is always greater than the max unless all but one probability are zero. Note that we can rewrite (8) more compactly as:

$$\mathcal{L}'_{\text{div}}(\mathbf{x}) = K - \sum_u \max_{r=1, \dots, K} p(u|\mathbf{x}, r).$$

In practice, we found it beneficial to apply the diversity loss after *downsampling* (by $m \times m$ sum pooling) the probability maps as this encourages landmarks to be extracted farther apart. Thus we consider:

$$\mathcal{L}''_{\text{div}}(\mathbf{x}) = K - \sum_u \max_{r=1, \dots, K} \sum_{\delta_u} p(mu + \delta_u | \mathbf{x}, r).$$

where $\delta_u \in \{0, \dots, m-1\}^2$.

Learning objective. The learning objective considers triplets $(\mathbf{x}_i, \mathbf{x}'_i, g_i)$ of images \mathbf{x}_i and \mathbf{x}'_i related by a view-point warp g_i and optimizes:

$$\min_{\Psi} \lambda \mathcal{R}(\Psi) + \frac{1}{N} \sum_{i=1}^N \left(\mathcal{L}'_{\text{align}}(\mathbf{x}_i, \mathbf{x}'_i, g_i; \Psi) + \gamma \mathcal{L}''_{\text{div}}(\mathbf{x}_i; \Psi) + \gamma \mathcal{L}''_{\text{div}}(\mathbf{x}'_i; \Psi) \right), \quad (9)$$

where \mathcal{R} is a regulariser (weight shrinkage for a neural network). As noted before, if triplets are not available, they can be *synthesized* by applying a random transformation g_i to an image \mathbf{x}_i to obtain $\mathbf{x}'_i = \mathbf{x}_i \circ g_i$. Note that all functions are easily differentiable for backpropagation.

4. Experiments

In this section, we first describe the implementation details (sec. 4.1) and then report both qualitative (sec. 4.2) and quantitative (sec. 4.3) results demonstrating the power of our unsupervised landmark learning method.

4.1. Implementation details

In all the experiments, the detector Φ contains six convolutional layers with 20, 48, 64, 80, 256, K filters respectively, where K is the number of object landmarks. Each convolutional layer is followed by a batch normalization and a ReLU layer. This network is proposed in [74] for supervised facial keypoint estimation. Differently, instead of downsampling the feature map after each convolutional layer, we use only one 2×2 max pooling layer with a stride of 2 after the first convolutional layer (`conv1`). Thus, given an input size of $H \times W \times 3$, the network outputs an $\frac{H}{2} \times \frac{W}{2} \times K$ feature map. We apply a spatial softmax operator to the output of the last convolutional layer to obtain K probability maps, one for each landmark.

During training, we supply a set of triplets of $(\mathbf{x}_i, \mathbf{x}'_i, g_i)$ as input to the network. In order to generate them, given an example image \mathbf{I} , one can naively sample a random TPS and warp the image accordingly. However, as the input images are typically centered and at most very slightly rotated, the learned weights can be biased towards such a setting. Instead, we randomly sample two TPS transformations (g_1, g_2) and consecutively warp the given image to generate an image pair *i.e.* $\mathbf{x} = \mathbf{I} \circ g_1$ and $\mathbf{x}' = \mathbf{x} \circ g_2$ (computed using inverse image warping as $\mathbf{x} \circ (g_2 \circ g_1)$). The TPS warps are parametrized as in [6] which can be decomposed into affine and deformation parts. To render realistic and diverse warps, we randomly sample scale, rotation angle and translation parameters within the pre-determined ranges. Examples of the transformations are shown in figs. 3 to 5.

We initialize the weights of convolutions with random gaussian noise and optimize the objective function (eq. (9)) (weight decay $\lambda = 5 \cdot 10^{-4}$, $\gamma = 500$) by using Adam [33] with an initial learning rate 10^{-4} until convergence, then reduce it by one tenth until no further improvement is seen.

4.2. Qualitative results

We train our unsupervised landmarks from scratch on three different domains: shoes (fig. 3), cat faces (fig. 4), and faces (fig. 5), and assess them qualitatively. We train landmark detectors on 49525 shoes from the UT Zappos50k dataset of [68] and 8609 images from the cat heads dataset of [72] and keep the rest for validation. Facial landmarks are learned on the CelebA dataset [43] which contains more than 200k celebrity images for 10k identities with 5 annotated landmarks. We use the provided cropped face images, which are roughly centered and scaled into same size.

We train a 10-landmark network for each of the tasks to allow for clearer visualization. In addition, we show examples of a 30-landmark network for faces in fig. 6). In all cases we observe that: i) landmarks are detected consistently up to synthetic warps (affine or TPS) of the corresponding images and that ii) as a byproduct of learning to be consistent with such transformations, landmarks are very consistent across different object instances as well.



Figure 3. Unsupervised landmarks on shoes (10 landmark network). Top: synthetic TPS deformations (original image leftmost). Bottom: different instances. Note that landmarks are consistently detected despite the significant variation in pose, shape, materials, etc.

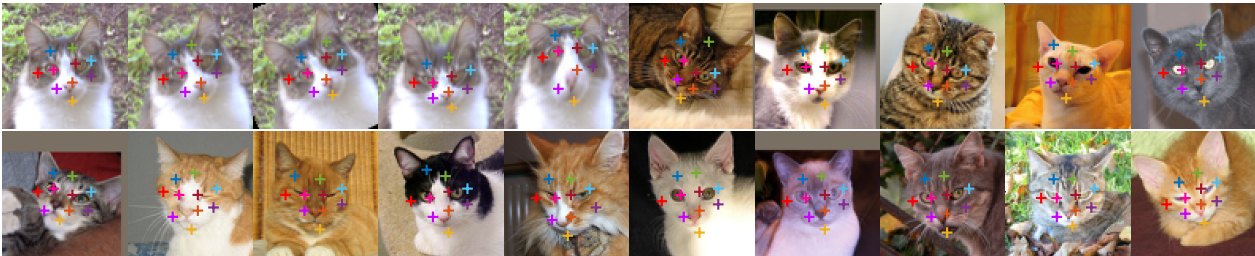


Figure 4. Unsupervised landmarks on cat faces (10 landmark network). Top-left quintuple: synthetic deformations (original image leftmost) transformed by rotation (images 2,3) and TPS warps (images 4,5). Remaining examples: different instances.

n landmarks	Regressor training	Mean error
10	MAFL	7.95
30	MAFL	7.15
50	MAFL	6.67
10	CelebA	6.32
30	CelebA	5.76
50	CelebA	5.33

Table 1. Results on MAFL test set in terms of the inter-ocular distance as in [74, 52]. For each setting, n unsupervised landmarks, that is learned on the CelebA training set, are regressed into 5 manually-defined landmarks. The regressor is learnt on CelebA or MAFL training set.

Method	Mean Error
TCDCN [74]	7.95
Cascaded CNN [56]	9.73
CFAN [70]	15.84
Our Method (50 points)	6.67

Table 2. Comparison to state-of-the-art supervised landmark detectors on MAFL.

4.3. Quantitative results

In this section we evaluate the performance of our unsupervised landmarks quantitatively by testing how well they

Method	Mean Error
RCPR [8]	11.6
Cascaded CNN [56]	8.97
CFAN [70]	10.94
TCDCN [74]	7.65
RAR [64]	7.23
Our Method (51 points)	10.53

Table 3. Comparison to state-of-the-art supervised landmark detectors on AFLW (5pts) in terms of inter-ocular distance.

Supervised training images	Mean Error
All (19,000)	7.15
20	8.06
10	8.49
5	9.25
1	10.82

Table 4. Localization results for different number of training images from MAFL used for supervised training.

correlate with and predict manually-labelled landmarks. To do this, we consider standard facial landmark benchmarks containing manual annotations for semantic landmarks (e.g. eyes, corner of the mouth, etc). We first learn a detector for K landmarks without supervision, freeze its weights, and then use the supervised training data in the benchmark to




Figure 5. Unsupervised landmarks on CelebA faces (10 landmarks network). Top: synthetic rigid and TPS deformations (original image leftmost). Bottom: different instances. We observe landmarks highly aligned with facial features such as the mouth corners and eyes. Note that, being unsupervised, it needn't prefer the centers of the eyes, but consistently localizes points on the eye boundary.




Figure 6. Regression of supervised landmarks from 30 unsupervised ones (left in each pair) on MAFL. The green dot is the predicted annotation and a small blue dot marks the ground-truth. A failure case is shown to the right.

Method	Mean Error (68 pts)
DRMF [2]	9.22
CFAN [70]	7.69
ESR [10]	7.58
ERT [31]	6.40
LBF [52]	6.32
CFSS [79]	5.76
cGPRT [36]	5.71
DDN [69]	5.65
TCDCN [74]	5.54
RAR [64]	4.94
Ours (50 landmarks)	9.30
Ours (50 landmarks, finetune)	7.97

Table 5. Comparison to state-of-the-art supervised landmark detectors on 300-W.

learn a linear regressor mapping the unsupervised landmark to the manually defined ones. The regressor takes as input the $2K$ coordinates of the unsupervised landmarks, stacks them in a vector $x \in \mathbb{R}^{2K}$, and maps the latter to the corresponding coordinates of the manually-defined landmarks as $y = Wx$. Learning W can be seen as a fully connected layer with no bias, and is trained similarly to the unsupervised network, using our warps as data augmentation. Note that there is no backpropagation to the unsupervised weights, which remain fixed. W is visualized in fig. 7.

Benchmark data. We first report results on the MAFL dataset [74], a subset of CelebA with 19k training images

and 1k test images annotated with 5 facial landmarks (corners of mouth, eyes and nose). We follow the standard evaluation procedure in [74] and report errors in inter-ocular distance (IOD) in table 1. Since the MAFL test set and the CelebA training set overlap partially, we remove the MAFL test images from CelebA when the latter is used for training.

We also consider the more challenging 300-W dataset [54] containing 68 landmarks, obtained by merging and re-annotating other benchmarks. We follow [52] and use 3148 images from AFW [80], LFPW-train [3] and Helen-train [75] as training set, and 689 images from IBUG, LFPW-test and Helen-test as test set.

Finally we use the AFLW [34] dataset, which contains 24,386 faces from Flickr. Although it contains up to 21 annotated landmarks, we follow [74, 64] in only evaluating five and testing on the same 2995 faces cropped and distributed in the MTFL set of [73]. For training we use 10,122 faces that have all five points labelled and whose images are not in the test set.

MAFL results. First, we train the unsupervised landmarks on the CelebA training set and learn a corresponding regressor on the MAFL training set. The accuracy of the regressor on the MAFL test data is reported in table 1 and qualitative results are shown in fig. 6.

Regressing from $K = 10, 30, 50$ unsupervised landmarks improves the results. This can be explained by the fact that more unsupervised landmarks means a higher

chance of finding some highly correlated with the five manually-labelled ones and thus a more robust mapping (fig. 7). This can also increase accuracy since our landmarks are detected with a resolution of two pixels (due to the downsampling in the network). Table 2 compares these results to state-of-the-art *fully supervised* landmark localization methods. Encouragingly, our best regressor outperforms the supervised methods (6.67 error rate vs 7.95 of TCDCN [74]). This shows that our unsupervised training method is indeed able to find meaningful landmarks.

Next, in Table 4 we assess how many manual landmark annotations are required to learn the regressor. We consider the problem of regressing from $K = 30$ unsupervised landmarks and we observe that the regressor performs well even if only 10 or 20 images are considered (errors 8.5 and 8.06). By comparison, using all 19,000 training samples reduces the error to 7.15, which shows that most of the required information is contained in the unsupervised landmarks from the outset. This indicates that our method is very effective for **unsupervised pre-training** of manually annotated landmarks as well, and can be used to learn good semantic landmarks with few annotations.

300-W results. We use our best performing model, the 50 point network, trained unsupervised on CelebA, and report results in table 5 for two settings. In the first one, the unsupervised landmarks are learned on CelebA and only the regressor is learned on the 300-W training set; we obtain an error of 9.30. In the second setting, the unsupervised detector is fine-tuned (also without supervision) on the 300-W data to adapt the features to the target dataset. The fine-tuning lowers the error to 7.97 and yields a comparable result with the state-of-the-art supervised methods. This shows another strength of our method: our unsupervised learner can be used to adapt an existing network to new datasets, also without using labels.

AFLW results. Due to tighter face crops, we adapt our 50-landmark CelebA network, fine-tuning it first on similarly cropped CelebA images and then on the AFLW training set. The adapted network has 51 landmarks. We compare against other methods in table 3. Once more, landmarks linearly-regressed from the unsupervised ones are competitive with fully supervised detectors (10.53 vs 7.23). The regressor can be trained with as low as 1 or 5 labelled images almost saturating performance (errors 14.79 and 12.94 respectively). By comparison, the same architecture trained supervised from scratch using 2 and 20 labelled images with TPS data augmentation but no unsupervised pre-training has substantially higher 24.19 and 23.85 errors (achieved essentially by predicting the average landmark locations which has error 24.40).

We also visualize what the regressor learns and which of the source (discovered) landmarks contribute to the target (semantic) ones in fig. 7. To do so, for each target landmark, we take the corresponding column of the regressor,

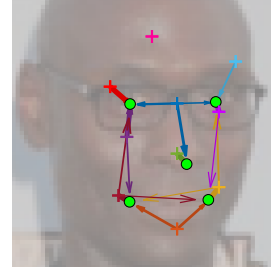


Figure 7. **Unsupervised \leftrightarrow supervised landmark correlation.** The thickness of each arrow from our unsupervised landmarks (crosses) to the supervised ones (circles) represents the averaged magnitude of each contribution in the learned linear regressor.

compute the absolute value of its coefficients, ℓ^1 normalize it, remove the entries smaller than 0.2. We show this mapping as a directional graph with arrows between the target landmarks (green circular nodes) and the source ones (colored crosses). We observe that the contributions are proportional to the distance between source and target points. In addition, the landmark on the forehead, not in the convex hull of the target points is ignored, as expected.

5. Conclusions

In this paper we have presented a novel approach to learn the structure of objects in an *unsupervised manner*. Our key contribution is to reduce this problem to the one of learning landmark detectors that are equivariant, i.e. compatible, with image deformations. This can be seen as a particular instantiation of the more general idea of *factorizing deformations* by learning an intrinsic reference frame for the object. We have shown that this technique works for rigid and deformable objects as well as object categories, it results in landmarks highly-predictive of manually annotated ones, and can be used effectively for pre-training.

Acknowledgments: This work acknowledges the support of the AIMS CDT (EPSRC EP/L015897/1) and ERC 677195-IDIU.

References

- [1] P. Agrawal, J. Carreira, and J. Malik. Learning to see by moving. In *Proc. ICCV*, 2015. 2
- [2] A. Athana, S. Zafeiriou, S. Cheng, and M. Pantic. Robust discriminative response map fitting with constrained local models. In *Proc. CVPR*, 2013. 7
- [3] P. N. Belhumeur, D. W. Jacobs, D. J. Kriegman, and N. Kumar. Localizing parts of faces using a consensus of exemplars. *PAMI*, 2013. 7
- [4] Y. Bengio. Learning deep architectures for AI. *Foundations and trends in Machine Learning*, 2009. 2
- [5] Y. Bengio, A. Courville, and P. Vincent. Representation learning: A review and new perspectives. In *PAMI*, 2013. 2
- [6] F. L. Bookstein. Principal Warps: Thin-Plate Splines and the Decomposition of Deformations. *PAMI*, 1989. 2, 5

- [7] H. Bourlard and Y. Kamp. Auto-Association by Multilayer Perceptrons and Singular Value Decomposition. *Biological Cybernetics*, 1988. 2
- [8] X. P. Burgos-Artizzu, P. Perona, and P. Dollár. Robust face landmark estimation under occlusion-suppl. mat. In *Proc. ICCV*, 2013. 6
- [9] M. C. Burl, M. Weber, and P. Perona. A probabilistic approach to object recognition using local photometry and global geometry. In *Proc. ECCV*, 1998. 2
- [10] X. Cao, Y. Wei, F. Wen, and J. Sun. Face Alignment by Explicit Shape Regression. *IJCV*, 2014. 2, 7
- [11] T. Cootes, G. Edwards, and C. Taylor. Active Appearance Models. *Proc. ICCV*, 1998. 2
- [12] D. Cristinacce and T. Cootes. Automatic feature localisation with constrained local models. *Pattern Recognition*, 2008. 2
- [13] N. Dalal and B. Triggs. Histograms of Oriented Gradients for Human Detection. In *Proc. CVPR*, 2005. 1
- [14] M. Dantone, J. Gall, G. Fanelli, and L. Van Gool. Real-time facial feature detection using conditional regression forests. In *Proc. CVPR*, 2012. 2
- [15] C. Doersch, A. Gupta, and A. A. Efros. Unsupervised Visual Representation Learning by Context Prediction. In *Proc. ICCV*, 2015. 2
- [16] P. Dollár, P. Welinder, and P. Perona. Cascaded pose regression. In *Proc. CVPR*, 2010. 2
- [17] M. Everingham, L. Van Gool, C. K. Williams, J. Winn, and A. Zisserman. The Pascal Visual Object Classes (VOC) Challenge. *IJCV*, 88(2), 2010. 1
- [18] P. F. Felzenszwalb, R. B. Girshick, D. McAllester, and D. Ramanan. Object Detection with Discriminatively Trained Part Based Models. *PAMI*, 2010. 1, 2
- [19] R. Fergus, P. Perona, and A. Zisserman. Object class recognition by unsupervised scale-invariant learning. In *Proc. CVPR*, 2003. 2
- [20] B. Fernando, H. Bilen, E. Gavves, and S. Gould. Self-supervised video representation learning with odd-one-out networks. In *Proc. CVPR*, 2017. 2
- [21] P. Fischer, A. Dosovitskiy, E. Ilg, P. Häusser, C. Hazrba, V. Golkov, P. van der Smagt, D. Cremers, and T. Brox. FlowNet: Learning Optical Flow with Convolutional Networks. In *Proc. ICCV*, 2015. 2
- [22] M. K. Fleming and G. W. Cottrell. Categorization of faces using unsupervised feature extraction. In *International Joint Conference on Neural Networks*, 1990. 2
- [23] I. Goodfellow, Y. Bengio, and A. Courville. *Deep Learning*. MIT Press, 2016. <http://www.deeplearningbook.org>. 2
- [24] G. E. Hinton, S. Osindero, and Y. W. Teh. A fast learning algorithm for deep belief nets. *Neural computation*, 2006. 2
- [25] G. E. Hinton and R. R. Salakhutdinov. Reducing the Dimensionality of Data with Neural Networks. *Science*, 2006. 2
- [26] B. K. Horn and B. G. Schunck. Determining optical flow. *Artificial Intelligence*, 1981. 2
- [27] G. Huang, M. Mattar, H. Lee, and E. G. Learned-Miller. Learning to align from scratch. In *Proc. NIPS*, 2012. 2
- [28] E. Ilg, N. Mayer, T. Saikia, M. Keuper, A. Dosovitskiy, and T. Brox. FlowNet 2.0: Evolution of Optical Flow Estimation with Deep Networks. In *Proc. CVPR*, 2017. 2
- [29] S. Jaiswal, T. R. Almaev, and M. F. Valstar. Guided unsupervised learning of mode specific models for facial point detection in the wild. In *ICCV Workshops*, 2013. 2
- [30] A. Kanazawa, D. W. Jacobs, and M. Chandraker. WarpNet: Weakly supervised matching for single-view reconstruction. In *Proc. CVPR*, 2016. 2, 3, 4
- [31] V. Kazemi and J. Sullivan. One Millisecond Face Alignment with an Ensemble of Regression Trees. In *Proc. CVPR*, 2014. 7
- [32] I. Kemelmacher-Shlizerman and S. M. Seitz. Collection flow. In *Proc. CVPR*, 2012. 2
- [33] D. Kingma and J. Ba. Adam: A method for stochastic optimization. In *Proc. ICLR*, 2015. 5
- [34] M. Koestinger, P. Wohlhart, P. M. Roth, and H. Bischof. Annotated facial landmarks in the wild: A large-scale, real-world database for facial landmark localization. In *First IEEE International Workshop on Benchmarking Facial Image Analysis Technologies*, 2011. 7
- [35] G. Larsson, M. Maire, and G. Shakhnarovich. Learning representations for automatic colorization. In *Proc. ECCV*, 2016. 2
- [36] D. Lee, H. Park, and C. D. Yoo. Face alignment using cascade Gaussian process regression trees. In *Proc. CVPR*, 2015. 7
- [37] K. Lenc and A. Vedaldi. Learning covariant feature detectors. In *ECCV Workshop on Geometry Meets Deep Learning*, 2016. 2, 4
- [38] H. Li, G. Hua, Z. Lin, J. Brandt, and J. Yang. Probabilistic elastic part model for unsupervised face detector adaptation. In *Proc. ICCV*, 2013. 2
- [39] T.-Y. Lin, M. Maire, S. Belongie, J. Hays, P. Perona, D. Ramanan, P. Dollár, and C. L. Zitnick. Microsoft coco: Common objects in context. In *Proc. ECCV*, 2014. 1
- [40] C. Liu, J. Yuen, and A. Torralba. SIFT Flow: Dense correspondence across scenes and its applications. *PAMI*, 2011. 2
- [41] J. Liu and P. N. Belhumeur. Bird part localization using exemplar-based models with enforced pose and subcategory consistency. *Proc. ICCV*, 2013. 2
- [42] W. Liu, D. Anguelov, D. Erhan, C. Szegedy, S. Reed, C.-Y. Fu, and A. C. Berg. SSD: Single shot multibox detector. In *Proc. ECCV*, 2016. 1
- [43] Z. Liu, P. Luo, X. Wang, and X. Tang. Deep learning face attributes in the wild. In *Proc. ICCV*, 2015. 5
- [44] I. Matthews and S. Baker. Active Appearance Models Revisited. *IJCV*, 2004. 2
- [45] I. Misra, C. L. Zitnick, and M. Hebert. Shuffle and learn: unsupervised learning using temporal order verification. In *Proc. ECCV*, pages 527–544. Springer, 2016. 2
- [46] H. Mobahi, C. Liu, and W. T. Freeman. A Compositional Model for Low-Dimensional Image Set Representation. *Proc. CVPR*, 2014. 2
- [47] M. Noroozi and P. Favaro. Unsupervised learning of visual representations by solving jigsaw puzzles. In *Proc. ECCV*, 2016. 2
- [48] D. Novotny, D. Larlus, and A. Vedaldi. AnchorNet: A weakly supervised network to learn geometry-sensitive features for semantic matching. In *Proc. CVPR*, 2017. 2

- [49] D. Pathak, R. Girshick, P. Dollár, T. Darrell, and B. Hariharan. Learning Features by Watching Objects Move. In *Proc. CVPR*, 2017. 2
- [50] D. Pathak, P. Krahenbuhl, J. Donahue, T. Darrell, and A. A. Efros. Context Encoders: Feature Learning by Inpainting. In *Proc. CVPR*, 2016. 2
- [51] M. Pedersoli, T. Tuytelaars, and L. Van Gool. Using a deformation field model for localizing faces and facial points under weak supervision. In *Proc. CVPR*, 2014. 2
- [52] S. Ren, X. Cao, Y. Wei, and J. Sun. Face alignment at 3000 FPS via regressing local binary features. In *Proc. CVPR*, 2014. 2, 6, 7
- [53] I. Rocco, R. Arandjelović, and J. Sivic. Convolutional neural network architecture for geometric matching. In *Proc. CVPR*, 2017. 2
- [54] C. Sagonas, E. Antonakos, G. Tzimiropoulos, S. Zafeiriou, and M. Pantic. 300 faces in-the-wild challenge: Database and results. *Image and Vision Computing*, 47, 2016. 7
- [55] K. J. Shih, A. Mallya, S. Singh, and D. Hoiem. Part Localization using Multi-Proposal Consensus for Fine-Grained Categorization. In *Proc. BMVC*, 2015. 2
- [56] Y. Sun, X. Wang, and X. Tang. Deep convolutional network cascade for facial point detection. In *Proc. CVPR*, 2013. 2, 6
- [57] J. Thewlis, S. Zheng, P. H. S. Torr, and A. Vedaldi. Fully-Trainable Deep Matching. In *Proc. BMVC*, 2016. 2
- [58] A. Toshev and C. Szegedy. DeepPose: Human pose estimation via deep neural networks. *Proc. CVPR*, 2014. 2
- [59] M. Valstar, B. Martinez, X. Binefa, and M. Pantic. Facial point detection using boosted regression and graph models. In *Proc. CVPR*, 2010. 2
- [60] P. Vincent, H. Larochelle, Y. Bengio, and P.-A. Manzagol. Extracting and composing robust features with denoising autoencoders. In *Proc. ICML*, 2008. 2
- [61] X. Wang and A. Gupta. Unsupervised Learning of Visual Representations Using Videos. *Proc. ICCV*, 2015. 2
- [62] M. Weber, M. Welling, and P. Perona. Towards automatic discovery of object categories. In *Proc. CVPR*, 2000. 2
- [63] J. Wu, T. Xue, J. J. Lim, Y. Tian, J. B. Tenenbaum, A. Torralba, and W. T. Freeman. Single Image 3D Interpreter Network. In *Proc. ECCV*, 2016. 2
- [64] S. Xiao, J. Feng, J. Xing, H. Lai, S. Yan, and A. Kassim. Robust Facial Landmark Detection via Recurrent Attentive-Refinement Networks. In *Proc. ECCV*, 2016. 2, 6, 7
- [65] Y. Yang and D. Ramanan. Articulated pose estimation with flexible mixtures-of-parts. *Proc. CVPR*, 2011. 2
- [66] K. M. Yi, E. Trulls, V. Lepetit, and P. Fua. LIFT: Learned invariant feature transform. *Proc. ECCV*, 2016. 4
- [67] J. Ylioinas, J. Kannala, A. Hadid, and M. Pietikainen. Unsupervised learning of overcomplete face descriptors. In *CVPR Workshops*, 2015. 2
- [68] A. Yu and K. Grauman. Fine-Grained Visual Comparisons with Local Learning. In *Proc. CVPR*, 2014. 5
- [69] X. Yu, F. Zhou, and M. Chandraker. Deep Deformation Network for Object Landmark Localization. In B. Leibe, J. Matas, N. Sebe, and M. Welling, editors, *Proc. ECCV*, Cham, 2016. 2, 7
- [70] J. Zhang, S. Shan, M. Kan, and X. Chen. Coarse-to-fine auto-encoder networks (cfan) for real-time face alignment. In *Proc. ECCV*, 2014. 2, 6, 7
- [71] R. Zhang, P. Isola, and A. A. Efros. Colorful Image Colorization. In *Proc. ECCV*, 2016. 2
- [72] W. Zhang, J. Sun, and X. Tang. Cat head detection - How to effectively exploit shape and texture features. In *Proc. ECCV*, 2008. 5
- [73] Z. Zhang, P. Luo, C. C. Loy, and X. Tang. Facial landmark detection by deep multi-task learning. In *Proc. ECCV*, 2014. 2, 7
- [74] Z. Zhang, P. Luo, C. C. Loy, and X. Tang. Learning Deep Representation for Face Alignment with Auxiliary Attributes. *PAMI*, 2016. 2, 5, 6, 7, 8
- [75] E. Zhou, H. Fan, Z. Cao, Y. Jiang, and Q. Yin. Extensive facial landmark localization with coarse-to-fine convolutional network cascade. In *ICCV Workshops*, 2013. 7
- [76] T. Zhou, P. Krähenbühl, M. Aubry, Q. Huang, and A. A. Efros. Learning Dense Correspondences via 3D-guided Cycle Consistency. In *Proc. CVPR*, 2016. 2
- [77] T. Zhou, Y. J. Lee, S. X. Yu, and A. A. Efros. FlowWeb: Joint image set alignment by weaving consistent, pixel-wise correspondences. In *Proc. CVPR*, 2015. 2
- [78] J. Zhu, L. Van Gool, and S. C. Hoi. Unsupervised face alignment by robust nonrigid mapping. In *Proc. ICCV*, 2009. 2
- [79] S. Zhu, C. Li, C. C. Loy, and X. Tang. Face alignment by coarse-to-fine shape searching. In *Proc. CVPR*, 2015. 7
- [80] X. Zhu and D. Ramanan. Face detection, pose estimation, and landmark localization in the wild. In *Proc. CVPR*, 2012. 2, 7