

Visualizing the atomic-scale origin of metallic behavior in Kondo insulators

Harris Pirie,^{1,2} Eric Mascot,³ Christian E. Matt,¹ Yu Liu,¹ Pengcheng Chen,¹ M. H. Hamidian,¹ Shanta Saha,⁴ Xiangfeng Wang,⁴ Johnpierre Paglione,⁴ Graeme Luke,⁵ David Goldhaber-Gordon,^{6,7} Cyrus F. Hirjibehedin,^{8,9,10,*} J. C. Séamus Davis,^{2,11,12,13} Dirk K. Morr,³ and Jennifer E. Hoffman^{1,†}

¹*Department of Physics, Harvard University, Cambridge, MA 02138, USA*

²*Clarendon Laboratory, University of Oxford, Oxford, OX1 3PU, UK*

³*Department of Physics, University of Illinois at Chicago, Chicago, IL 60607, USA*

⁴*Maryland Quantum Materials Center, Department of Physics,
University of Maryland, College Park, MD 20742, USA*

⁵*Department of Physics and Astronomy, McMaster University, Hamilton, ON L8S 4M1, Canada*

⁶*Department of Physics, Stanford University, Stanford, CA 94305, USA*

⁷*Stanford Institute for Materials and Energy Sciences,
SLAC National Accelerator Laboratory, Menlo Park, CA 94025, USA*

⁸*London Centre for Nanotechnology, University College London (UCL), London WC1H 0AH, UK*

⁹*Department of Physics and Astronomy, UCL, London WC1E 6BT, UK*

¹⁰*Department of Chemistry, UCL, London WC1H 0AJ, UK*

¹¹*Department of Physics, University College Cork, Cork T12 R5C, Ireland*

¹²*LASSP, Department of Physics, Cornell University, Ithaca, NY 14850, USA*

¹³*Max-Planck Institute for Chemical Physics of Solids, D-01187 Dresden Germany*

(Dated: March 24, 2023)

A Kondo lattice is often electrically insulating at low temperatures. However, several recent experiments have detected signatures of bulk metallicity within this Kondo insulating phase. Here we visualize the real-space charge landscape within a Kondo lattice with atomic resolution using a scanning tunneling microscope. We discover nanometer-scale puddles of metallic conduction electrons centered around uranium-site substitutions in the heavy-fermion compound URu₂Si₂, and around samarium-site defects in the topological Kondo insulator SmB₆. These defects disturb the Kondo screening cloud, leaving behind a fingerprint of the metallic parent state. Our results suggest that the mysterious 3D quantum oscillations measured in SmB₆ could arise from these Kondo-lattice defects, although we cannot rule out other explanations. Our imaging technique could enable the development of atomic-scale charge sensors using heavy-fermion probes.

1 When the electrons in a material interact strongly with one another, they often produce unexpected behavior. Above a characteristic temperature T_K , a lattice of local f moments within a conducting Fermi sea behaves like an ordinary magnetic metal, with a Curie-Weiss susceptibility. But below T_K , the competition between antiferromagnetic ordering of the local moments and their screening by conduction electrons leads to a rich phase diagram, exhibiting quantum criticality [1], unconventional superconductivity [2], and heavy fermions [3, 4]—quasiparticles with f -electron character (Fig. 1A). A Kondo insulator forms if the spectral gap opened by hybridization between the conduction band and the renormalized f band spans the Fermi level. Mysteriously, some Kondo insulators seem to remember their metallic parent state long after this gap is fully developed. For example, the topological Kondo insulator SmB₆ displays a sizable bulk optical conductivity at terahertz frequencies [5] and a finite electronic specific heat at low temperatures [6–9]. A complete 3D Fermi surface matching its high-temperature metallic state was reconstructed from quantum oscillation [9, 10] and Compton scattering [11] measurements performed in the insulating regime. Notably, these metallic properties persist even as the bulk resistivity of SmB₆ increases by 10 orders of magnitude

[12]. This discrepancy led to several theoretical proposals: some argue that the metallic behavior is intrinsic, either a consequence of the small hybridization gap in Kondo insulators [13], or arising from exotic charge-neutral quasiparticles [14, 15]; others suggest an extrinsic origin [16–19], which implies the presence of microscopic metallic pockets.

2 Charge inhomogeneity is commonplace at nanometer length scales, especially in materials with strong electron interactions that promote competing orders [20]. In a Kondo lattice, defects that substitute or remove the f -contributing moment, called Kondo holes, have a widespread impact on the nearby electronic structure [21–23]. First, these defects locally untangle the hybridized wavefunction, leaving puddles of unhybridized conduction electrons behind (Fig. 1B). In theory, these charge puddles should have the same itinerant character as the metallic parent state [22], but they have not been imaged directly. Additionally, the excess conduction electrons released from hybridization adjust the strength of their interactions with the remaining f moments [22, 24], leading to enhanced local magnetism [25] (Fig. 1C). For example, Sm_{1-x}La_xB₆ samples with non-magnetic La dopants are known to display increased specific heat and magnetic susceptibility compared to un-

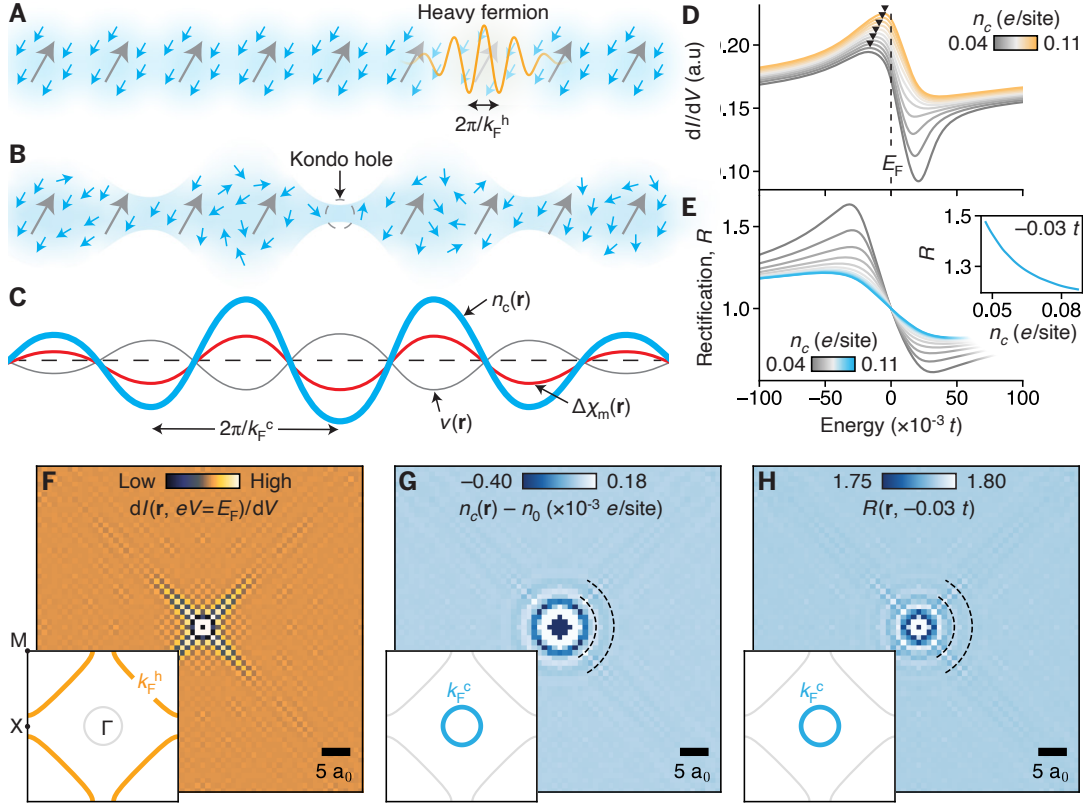


FIG. 1. Expected disruption of the screening cloud around Kondo holes. (A) In a uniform Kondo lattice, magnetic moments at each site (gray arrows) are coherently screened by itinerant conduction electrons (blue cloud) to form a spinless ground state of heavy fermions (orange line), characterized by the wavevector k_F^h . (B) If one moment is removed to create a Kondo hole, the conduction electrons previously screening it can redistribute themselves. (C) The redistributed screening cloud causes oscillations of the local conduction electron density $n_c(r)$, interaction strength $v(r)$, and magnetic susceptibility $\chi_m(r)$ at the conduction-band wavevector k_F^c , as shown schematically. (D) In a uniform Kondo lattice, the Kondo resonance creates a peak-dip feature in the calculated dI/dV , caused by the quantum interference between tunneling into the conduction band and the f -electron states with respective amplitudes t_c and t_f . The energy position of the peak (black triangles) shifts linearly according to the local conduction-electron density n_c . (E) The calculated rectification $R(V) = |I(+V)/I(-V)|$ acquires a strong peak because dI/dV is asymmetric around the Fermi level E_F (which occurs at $V = 0$). The $R(V)$ peak amplitude depends on the dI/dV peak energy. These changes are almost linear over the small range of local doping expected around a Kondo hole (inset). (F) The calculated oscillations in $dI(r, V)/dV$ at the Fermi level around a Kondo hole match the hybridized Fermi surface (k_F^h , orange line in inset). (G) In contrast, the calculated $n_c(r)$ varies according to the circular wavevector of the unhybridized Fermi surface (k_F^c , blue line in inset) as it mainly reflects the disturbance to the screening cloud. (H) Calculated $R(r, V)$ is dominated by unhybridized electrons for biases within the hybridization gap. The calculations in (D)-(H) are based on a Kondo-Heisenberg model with nearest-neighbor hopping strength t , Kondo coupling $J = 2t$, antiferromagnetic exchange $I = 0.002t$, and tunneling amplitudes $t_f/t_c = -0.025$. In (D) and (E), the hybridization strength is fixed at $\nu = 0.1t$ and the antiferromagnetic correlation strength is fixed at $\chi = 0.0003t$. The Fermi wavelength is $\lambda_F^c = 8a_0$ in (F)-(H), where a_0 is the lattice spacing.

doped samples [26–28]. More recently, the existence of local metallic puddles around Gd dopants in $\text{Sm}_{1-x}\text{Gd}_x\text{B}_6$ was inferred from electron spin-resonance measurements [29]. Meanwhile, an increased concentration of Sm vacancies in $\text{Sm}_{1-x}\text{B}_6$ was shown to globally inhibit the development of the hybridization gap [30], eventually leading to bulk conduction [12, 31]. All of these findings suggest that Sm-site defects manifest as Kondo holes in SmB_6 , yet their key signature—the accompanying charge oscillations relating to the parent metallic Fermi surface [22]—remain undetected by any microscopic probe.

3 Directly imaging the metallic puddles around Kondo holes is difficult, because the inherent screening strongly renormalizes the bare charge distribution. However, there are a few promising approaches [32–34]. The most common is to decorate the tip of a Kelvin probe force microscope with a single atom or molecule [35, 36]. This technique was used to image the charge variations within an adsorbed molecule [37]. However, it becomes inaccurate for small tip-sample separations because of the influence of short-range forces [38, 39], complicating further improvements to its spatial resolution [40]. Meanwhile, a

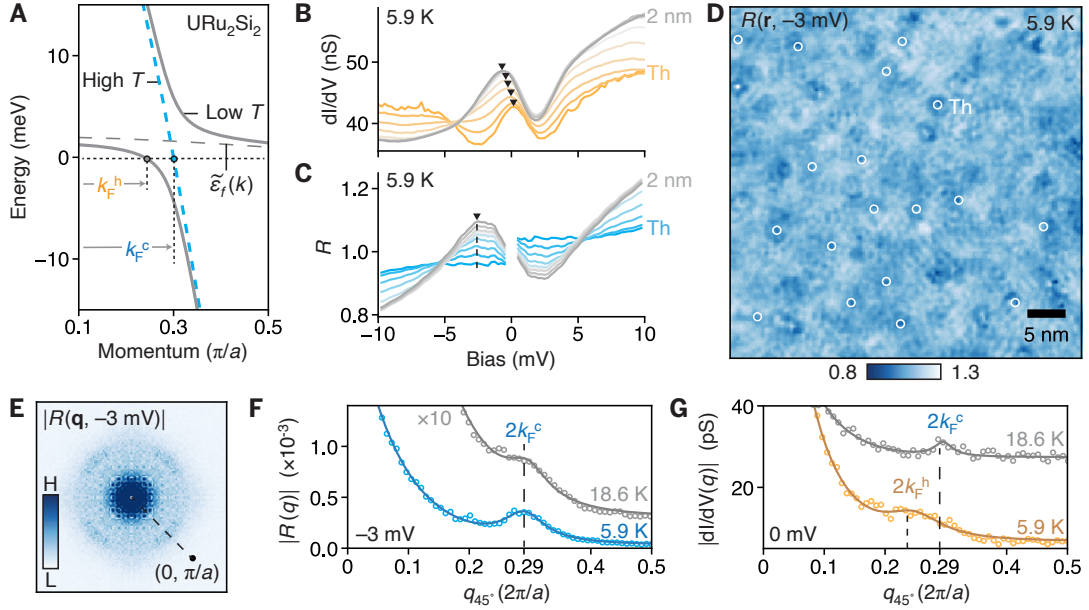


FIG. 2. **Thorium dopants induce Kondo-hole behavior in URu₂Si₂.** (A) Schematic band structure of URu₂Si₂ showing the onset of heavy fermion bands (gray solid lines) at temperatures below $T_0 = 17.5$ K, as itinerant conduction electrons (blue line) hybridize with a renormalized $5f$ level (gray dashed line), reducing the Fermi wavevector from k_F^c to k_F^h . (B) Experimental measurement of an asymmetric Fano lineshape in the tunneling conductance at temperatures below T_0 on the U termination (gray curve). This feature shifts towards the Fermi level near a thorium dopant (black triangles), consistent with an expected change in local charge density. (C) For a fixed bias, the $R(V)$ peak amplitude (black triangle) is highly sensitive to the dI/dV peak position. The spectra in (B) and (C) are averaged over the 18 well-isolated thorium dopants marked in (D). (D) The measured $R(\mathbf{r}, V)$ exhibits clear oscillations that manifest as a ring in (E) the 4-fold-symmetrized Fourier transform. (F) These oscillations match the high-temperature Fermi wavevector of $2k_F^c \approx 0.3$ ($2\pi/a$), both above and below T_0 . (G) In contrast, a conventional dI/dV measurement couples to the temperature-dependent Fermi surface, which changes dramatically from 18.6 K to 5.9 K. For clarity, the 18.6 K data have been scaled in (F) and offset in (G).

scanning tunneling microscope (STM) routinely achieves the sub-nanometer spatial resolution, cryogenic temperatures, and sub-meV energy resolution required to access atomic charge distributions, but existing methods to extract the electrostatic potential from the STM vacuum decay length contain significant artifacts [41]. Consequently, simultaneously achieving the high charge precision and high spatial resolution required to measure the charge environment around a Kondo hole is not possible using existing techniques.

4 Here we develop a dedicated STM modality to image the charge environment within a Kondo lattice with sub-ångström resolution. At temperatures below T_K , we image charge oscillations matching the parent Fermi surface centered around spinless thorium atoms in the Kondo metal URu₂Si₂, and around three separate Sm-site defects in the Kondo insulator SmB₆. Importantly, the charge puddles we image in SmB₆ exhibit the same metallic wavevector seen in recent quantum oscillation experiments [9, 10], suggesting Kondo-lattice defects are the source of those oscillations.

Measuring local charge density in a Kondo lattice

5 To visualize the conduction-electron density $n_c(\mathbf{r})$ in a Kondo lattice (and hence local charge $-en_c(\mathbf{r})$, where $-e$ is the electron charge), we first show theoretically that $n_c(\mathbf{r})$ determines the energy position of the Kondo resonance $\tilde{\epsilon}_f(\mathbf{r})$, which forms near the Fermi level as the magnetic f moments are screened by conduction electrons. Then, we establish an experimental metric capable of detecting the sub-meV variations in $\tilde{\epsilon}_f(\mathbf{r})$ around a Kondo hole. Our technique takes advantage of how the many-body Kondo resonance responds to local doping. In the Abrikosov fermion representation for local moments, $\tilde{\epsilon}_f$ is the Lagrange multiplier that enforces uniform f -electron density, typically $n_f = 1$ at each site. As additional charge carriers Δn_c enter a uniform Kondo lattice, the hybridized Fermi surface reshapes to accommodate them, leading to a corresponding change in $\tilde{\epsilon}_f$ in order to maintain $n_f = 1$ (see black triangles in Fig. 1D, and Fig. S2E). The magnitude and direction of the shift in $\tilde{\epsilon}_f$ depend on the details of the band structure. But the relationship between n_c and $\tilde{\epsilon}_f$ is linear over a wide range of band parameters and charge doping (see Fig. S2), implying that the charge density at position \mathbf{r} , can usually

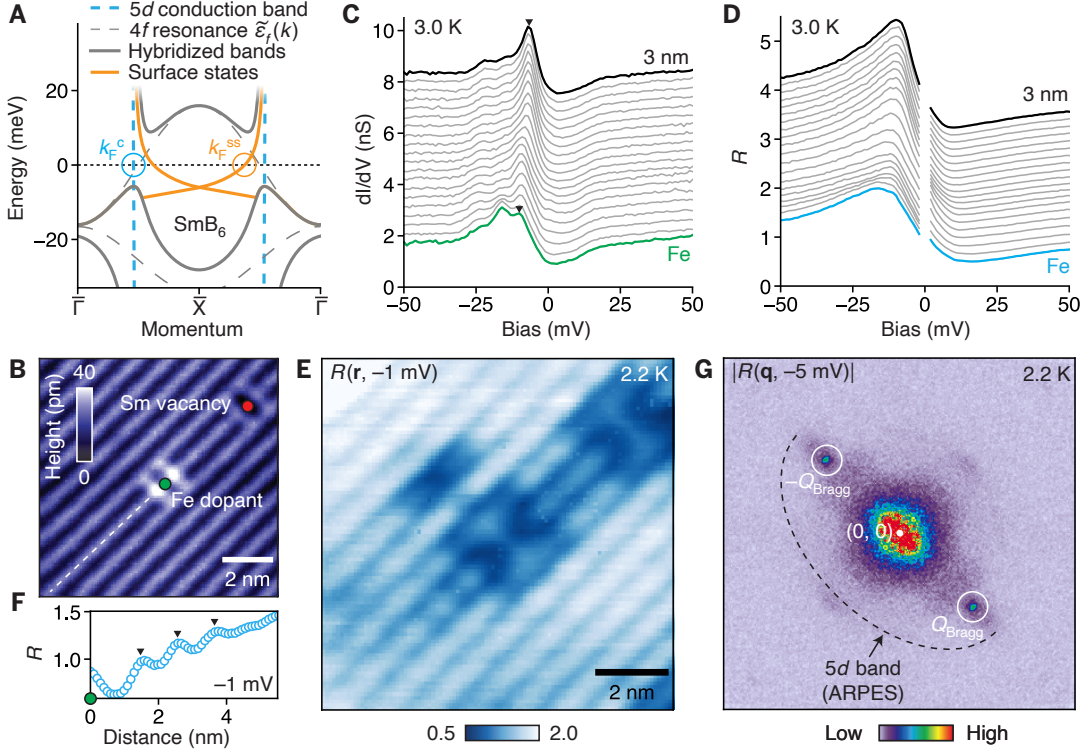


FIG. 3. **Kondo holes nucleate metallic puddles in SmB_6 .** (A) Schematic band structure of SmB_6 showing the hybridization between conduction electrons (blue dashed line) and localized $4f$ moments (gray dashed line), which leads to an inverted band structure (gray solid line) hosting emergent heavy Dirac surface states with a reduced Fermi wavevector (orange). (B) STM topography of the (2×1) -reconstructed Sm surface of lightly Fe-doped SmB_6 . Both the Fe dopant and Sm vacancy in this image are expected to act as Kondo holes because they each displace a $4f$ moment. (C-D) Near the Fe dopant, the measured dI/dV peak changes energy position (black triangles), leading to large variations in $R(\mathbf{r}, V)$ peak amplitude. The spectra in (C) and (D) have been offset for clarity. (E) $R(\mathbf{r}, V)$ in the same area as shown in (B) contains clear oscillations around the two impurities. (F) Linecut of $R(\mathbf{r}, V)$ along the white dashed line in (B). (G) $R(\mathbf{r}, V)$ oscillations appear as a sharp ring in the 2-fold-symmetrized Fourier transform (taken from a larger $65 \times 80\text{-nm}^2$ area for enhanced \mathbf{q} resolution), which matches the unhybridized $5d$ Fermi surface inferred from ARPES experiments [42] (dashed line). The surface reconstruction creates a sharp peak in $R(\mathbf{r}, V)$ at $Q_{\text{Bragg}} = (0, \pi/a)$.

be inferred by measuring $\tilde{\epsilon}_f(\mathbf{r})$. In fact, the linear dependence of $\tilde{\epsilon}_f(\mathbf{r})$ on $n_c(\mathbf{r})$ was recently verified experimentally by micron-scale angle-resolved photoemission (ARPES) measurements in Eu-doped SmB_6 [43].

6 In STM measurements, the Kondo resonance normally appears as a peak-dip feature in the tunneling conductance dI/dV [44] (where I is the sample-to-tip tunneling current at applied sample bias V), because of the presence of multiple tunneling channels [45, 46] (see calculation in Fig. 1D). In simple cases, $\tilde{\epsilon}_f$ can be estimated by fitting dI/dV to a Fano-like model [47, 48]. However, the exact value of $\tilde{\epsilon}_f$ depends on the model used, so this approach is not immediately suitable for detecting the small, sub-meV energy shifts in $\tilde{\epsilon}_f(\mathbf{r})$ expected around a Kondo hole. Instead, we track the ratio of forward-to-backward tunneling current, i.e. the local rectification $R(\mathbf{r}, V) = |I(\mathbf{r}, +V)/I(\mathbf{r}, -V)|$. This ratio is insensitive to STM setup artifacts, and it was previously used to track charge inhomogeneity from the spectral weight transfer at high biases in hole-doped cuprates

[49]. Here, we focus on low biases, typically $V \lesssim 10$ mV, where the small shifts in $\tilde{\epsilon}_f(\mathbf{r})$ generate large variations in $R(\mathbf{r}, V)$ owing to the energy asymmetry of dI/dV about the Fermi level at $V = 0$ (see calculations in Fig. 1, D and E, and Fig. S2). To demonstrate this effect locally, we self-consistently calculated $dI(\mathbf{r}, V)/dV$, $n_c(\mathbf{r})$, and $R(\mathbf{r}, V)$ around a Kondo hole in a metallic Kondo lattice, as shown in Fig. 1, F to H. The calculated $dI(\mathbf{r}, V)/dV$ at $V = 0$ tracks the local Fermi-level density of states, so it reveals the hybridized Fermi surface of heavy fermions with a wavevector $2k_F^h$. In contrast, both $n_c(\mathbf{r})$ and $R(\mathbf{r}, V)$ are dominated by static oscillations at the unhybridized wavevector $2k_F^c$, associated with the Friedel-like redistribution of the Kondo screening cloud. The correlation between $n_c(\mathbf{r})$ and $R(\mathbf{r}, V)$ establishes $R(\mathbf{r}, V)$ as a qualitative probe of local charge, except at very short distances from a Kondo hole ($|\mathbf{r}| \sim a$) likely because $n_f = 1$ is not enforced at that site.

Kondo holes in URu₂Si₂

7 To test our technique, we first studied the Kondo metal URu₂Si₂ with 1% thorium dopants, which are known to induce Kondo-hole behavior [24, 50]. Previous STM measurements mapped a metal-like Fermi surface in URu₂Si₂ for temperatures above $T_0 = 17.5$ K, consisting of a single conduction band with wavevector $k_F^c \approx 0.3 \pi/a$, where a is the lattice constant ([47], see Fig. 2A). The onset of coherent heavy fermion bands below T_0 [51] is accompanied by the appearance of a peak-dip feature in dI/dV , i.e. the Kondo-Fano resonance (see Fig. 2B). Close to a thorium dopant, this feature shifts upwards in energy, towards the Fermi level. This energy shift—and even the barely perceptible shifts 2 nm away from the dopant—are easily detected in the amplitude of $R(\mathbf{r}, V)$ (see Fig. 2C). For biases within the hybridization gap $|V| < \Delta/e \approx 5$ mV (where Δ is the gap magnitude), $R(\mathbf{r}, V)$ displays widespread spatial oscillations emanating from thorium dopants, as shown in Fig. 2, D to F. Their wavevector of 0.29 ± 0.01 ($2\pi/a$) agrees perfectly with the hybridization oscillations previously measured around Kondo holes in this compound [24]. It matches the URu₂Si₂ parent metallic Fermi surface detected above T_0 from our measured quasiparticle interference patterns in $dI(\mathbf{r}, V)/dV$ at $V = 0$, but it is distinct from the heavy bands that we measured below T_0 (see Fig. 2G). As a final check, we independently extracted $\tilde{\epsilon}_f(\mathbf{r})$ by fitting $dI(\mathbf{r}, V)/dV$ curves to a Fano model (see Fig. S3). The excellent agreement between $\tilde{\epsilon}_f(\mathbf{r})$ and $R(\mathbf{r}, V)$ corroborates the existence of charge oscillations at $2k_F^c$ in URu₂Si₂, indicating that some electrons retain their itinerant character around Kondo holes, even below T_0 .

Metallic puddles in SmB₆

8 In our Kondo insulating SmB₆ samples, any atomic defect that replaces a Sm atom to alter the $4f$ moment could generate metallic puddles like those seen in URu₂Si₂. We searched for these puddles in flux-grown samples lightly doped with Fe, which contain two clear Sm-site defects: Sm vacancies and Fe substitutions (see Fig. 3B). We focused on the (2×1) Sm termination, as its charge environment most closely represents that of the bulk [52]. As in URu₂Si₂, we noticed that the dI/dV peak attributed to the Kondo resonance changes its energy position near candidate Kondo holes (Fig. 3C), strongly impacting the $R(\mathbf{r}, V)$ peak amplitude (Fig. 3D). Similar shifts in dI/dV peak position were previously linked to the buildup of charge around boron clusters on the Sm (1×1) termination [53]. For biases within the hybridization gap $|V| < \Delta/e \approx 10$ mV, $R(\mathbf{r}, V)$ reveals prominent oscillations around Sm-site defects (see Fig. 3, E and F). These oscillations create a sharp ellipse in the

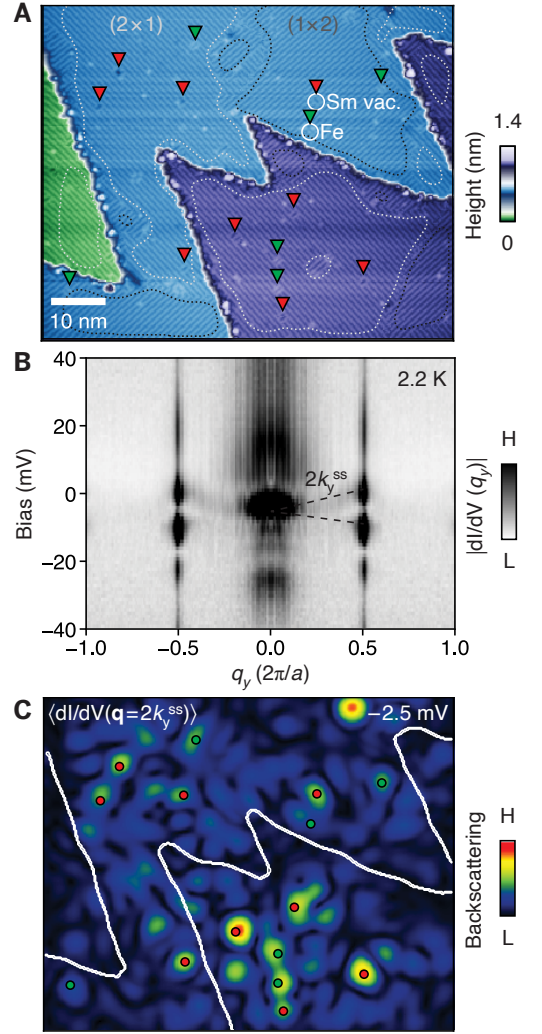


FIG. 4. **Kondo holes backscatter heavy Dirac fermions.** (A) Topography of an SmB₆ region that contains 15 well-isolated Kondo holes (position indicated by red and green triangles) on several (2×1) - or (1×2) -reconstructed domains (dotted lines). (B) For energies within the Kondo-insulating gap, the Fourier-transformed dI/dV along q_y (perpendicular to Sm rows) contains a linearly dispersing signal (black dashed line) corresponding to quasiparticle interference from backscattered heavy Dirac fermions. The Fourier transform from the (1×2) domains was rotated by 90° before being averaged with that from the (2×1) domains. (C) The intensity of backscattering from topological states, calculated from Fourier-filtering dI/dV at the y component of the backscattering wavevector $q_y = 2k_y^{ss}$, is strongly peaked around each Kondo hole. This map is computed only for ordered patches of the sample, as marked in (A), and excludes step edges.

Fourier transform of $R(\mathbf{r}, V)$, as shown in Fig. 3G. The wavevectors of the $R(\mathbf{q}, V)$ ellipse are larger than those of the surface state detected by quasiparticle interference imaging [54] and they do not disperse for biases within the hybridization gap, indicating a different origin (see Fig. S4). On the other hand, the size and shape of the

ellipse matches the unhybridized $5d$ band found by extrapolating ARPES data [42] to the Fermi level (i.e. it matches the SmB_6 metallic parent state), after accounting for band folding on the (2×1) surface (see Fig. 3G and Fig. S5). Our observation of this $5d$ wavevector within the Kondo insulating gap is direct evidence of atomic-scale metallicity around Kondo holes. This metallicity is supported by the large residual dI/dV at $V = 0$ mV that we measured around Kondo holes (green curve in Fig. 3C), indicating a sizable Fermi-level density of states even when the metallic surface states are suppressed [55]. We confirmed this discovery by checking for $R(\mathbf{r}, V)$ oscillations around a third type of Kondo hole, Gd dopants, as detailed in Fig. S6.

Magnetic fluctuations at Kondo holes in SmB_6

9 Our $R(\mathbf{r}, V)$ maps show the real-space structure of the metallic puddles around Kondo holes in SmB_6 . For these puddles to contribute to the measured de Haas-van Alphen oscillations in magnetization, they must have a finite magnetic susceptibility. Several Sm-site defects are already suspected to be locally magnetic based on their impact on bulk susceptibility [7, 26, 27, 56] and their influence on the topologically emergent surface states [54, 55]. In general, topological surface states can provide a test of local magnetism because they are protected against backscattering from non-magnetic defects, but not from magnetic defects that locally break time-reversal symmetry [57]. This additional magnetic backscattering was previously imaged around Fe dopants in two Bi-based topological insulators [58, 59]. Here we visualize the intensity of magnetic fluctuations at Sm-site defects in SmB_6 by identifying spatial regions where its surface states backscatter. For biases within the hybridization gap, we measured large-area $dI(\mathbf{r}, V)/dV$ maps that contain clear quasiparticle interference patterns at the backscattering wavevector $\mathbf{q} \equiv \mathbf{k}_f - \mathbf{k}_i = 2\mathbf{k}^{\text{ss}}$ (Fig. 4B), consistent with our previous report [54]. We determined the spatial origin of this signal by Fourier-filtering $dI(\mathbf{r}, V)/dV$ at the wavevector $2\mathbf{k}^{\text{ss}}$ to create an image of the local backscattering strength (Fig. 4C). Most of the peaks in this image align with the positions of Sm vacancies or Fe dopants, indicating that these Kondo holes harbor the necessary magnetic fluctuations to backscatter topological states.

Discussion and Outlook

10 The charge puddles around Kondo holes present an alternative yet compelling origin for many of the strange observations of metallic behavior in SmB_6 . First, the detection of de Haas-van Alphen (magnetic) oscillations without accompanying Shubnikov-de Haas (resistivity)

oscillations [8–10] is expected for electrically isolated metallic puddles, provided they do not meet the percolation threshold (which could be unreachable [17]). Second, the large Fermi surface size and light effective mass extracted by bulk probes [9–11] is in excellent agreement with our observation of itinerant $5d$ electrons. Third, the magnetic length of the high-frequency (large- k_F) quantum oscillations that onset above 35 T [9, 10] is comparable to the $R(\mathbf{r})$ decay length of $\gamma = 2.6$ nm, such that a Landau orbit could fit inside a metallic puddle. Additionally, many of the metallic properties were detected in floating-zone-grown samples [5, 6, 9–11], which are known to have higher concentrations of Sm vacancies than samples grown with an aluminum flux [60]. Floating-zone samples also contain a higher concentration of dislocations [31], which may similarly disrupt the Kondo screening cloud and thus further enhance the quantum oscillation amplitude beyond that expected from Sm vacancies alone. In contrast, the quantum oscillations completely disappear in flux-grown samples once embedded aluminum is removed [8].

11 Atomic-scale charge inhomogeneity has a profound impact on many interacting quantum materials, but it has typically not been possible to measure. In Kondo-lattice systems, $R(\mathbf{r}, V)$ provides a peek at the ground-state charge landscape, which is strongly perturbed by Kondo holes. These Kondo holes nucleate nanometer-scale metallic puddles that could explain many of the strange phenomena detected by bulk probes. More broadly, the sensitivity to local charge within a Kondo lattice may enable atomic-scale charge imaging using STM tips decorated with a Kondo impurity [61] or fabricated from heavy-fermion materials [62].

12 **Acknowledgements** We thank An-Ping Li, Brian Skinner, Christian Wagner, Felix Lüpke, Stefan Ulrich, Yun Suk Eo, and Zachary Fisk, for helpful conversations. We thank Anjan Soumyanarayanan, Michael Yee, and Yang He for their help measuring Gd-doped SmB_6 . **Funding:** This project was supported by the Gordon and Betty Moore Foundation’s EPIQS Initiative through grants GBMF4536, GBMF9071, and GBMF9457. The experiments at Harvard were supported by the US National Science Foundation grant DMR-1410480. The data interpretation received support from AFOSR grant FA9550-21-1-0429. The work of E.M. and D.K.M. was supported by the US Department of Energy, Office of Science, Basic Energy Sciences, under Award DE-FG02-05ER46225. C.E.M. is supported by the Swiss National Science Foundation under fellowship P400P2_183890. Work at the University of Maryland was supported by AFOSR FA9550-22-1-0023. Research at McMaster University was supported by the Natural Sciences and Engineering Research Council. J.C.S.D. acknowledges support from the Science Foundation of Ireland under Award SFI 17/RP/5445, and from the European Research Council

under Award DLV-788932. This project received funding from the European Union's Horizon 2020 research and innovation programme under the Marie Skłodowska-Curie grant agreement 893097. **Author contributions:** H.P., C.E.M., Y.L., P.C., and M.H.H. carried out the STM experiments. S.S., X.W., J.P., and G.L. synthesized the samples. E.M. and D.K.M. developed the theoretical model. D.G.G., C.F.H., and J.C.S.D. contributed to the understanding of the results. H.P. and J.E.H. analyzed the data and wrote the manuscript with contributions from E.M., C.F.H., J.C.S.D., and D.K.M. **Competing interests:** The authors have no competing interests. **Data and materials availability:** All data and analysis presented in this paper are deposited in Zenodo [63].

* Present address: Lincoln Laboratory, Massachusetts Institute of Technology, Lexington, MA 02421-6426, USA.

† jhoffman@physics.harvard.edu

- [1] S. Doniach, The Kondo lattice and weak antiferromagnetism, *Physica B* **91**, 231 (1977).
- [2] F. Steglich, J. Aarts, C. D. Bredl, W. Lieke, D. Meschede, W. Franz, and H. Schäfer, Superconductivity in the Presence of Strong Pauli Paramagnetism: CeCu_2Si_2 , *Physical Review Letters* **43**, 1892 (1979).
- [3] K. Andres, J. E. Graebner, and H. R. Ott, $4f$ -Virtual-Bound-State Formation in CeAl_3 at Low Temperatures, *Physical Review Letters* **35**, 1779 (1975).
- [4] Z. Fisk, H. R. Ott, T. M. Rice, and J. L. Smith, Heavy-electron metals, *Nature* **320**, 124 (1986).
- [5] N. J. Laurita, C. M. Morris, S. M. Koohpayeh, P. F. S. Rosa, W. A. Phelan, Z. Fisk, T. M. McQueen, and N. P. Armitage, Anomalous three-dimensional bulk ac conduction within the Kondo gap of SmB_6 single crystals, *Physical Review B* **94**, 165154 (2016).
- [6] K. Flachbart, S. Gabáni, K. Neumaier, Y. Paderno, V. Pavlík, E. Schuberth, and N. Shitsevalova, Specific heat of SmB_6 at very low temperatures, *Physica B: Condensed Matter* **378–380**, 610 (2006).
- [7] W. T. Fuhrman, J. R. Chamorro, P. A. Alekseev, J.-M. Mignot, T. Keller, J. A. Rodriguez-Rivera, Y. Qiu, P. Nikolić, T. M. McQueen, and C. L. Broholm, Screened moments and extrinsic in-gap states in samarium hexaboride, *Nature Communications* **9**, 1539 (2018).
- [8] S. M. Thomas, X. Ding, F. Ronning, V. Zapf, J. D. Thompson, Z. Fisk, J. Xia, and P. F. S. Rosa, Quantum Oscillations in Flux-Grown SmB_6 with Embedded Aluminum, *Physical Review Letters* **122**, 166401 (2019).
- [9] M. Hartstein, W. H. Toews, Y.-T. Hsu, B. Zeng, X. Chen, M. C. Hatnean, Q. R. Zhang, S. Nakamura, A. S. Padgett, G. Rodway-Gant, J. Berk, M. K. Kingston, G. H. Zhang, M. K. Chan, S. Yamashita, T. Sakakibara, Y. Takano, J.-H. Park, L. Balicas, N. Harrison, N. Shitsevalova, G. Balakrishnan, G. G. Lonzarich, R. W. Hill, M. Sutherland, and S. E. Sebastian, Fermi surface in the absence of a Fermi liquid in the Kondo insulator SmB_6 , *Nature Physics* **14**, 166 (2018).
- [10] B. S. Tan, Y.-T. Hsu, B. Zeng, M. C. Hatnean, N. Harrison, Z. Zhu, M. Hartstein, M. Kiourlappou, A. Srivastava, M. D. Johannes, T. P. Murphy, J.-H. Park, L. Balicas, G. G. Lonzarich, G. Balakrishnan, and S. E. Sebastian, Unconventional Fermi surface in an insulating state, *Science* **349**, 287 (2015).
- [11] T. E. Millichamp, D. Billington, H. C. Robarts, J. Lave-rock, D. O'Neill, M. C. Hatnean, G. Balakrishnan, J. A. Duffy, J. W. Taylor, S. R. Giblin, and S. B. Dugdale, Direct measurement of a remnant Fermi surface in SmB_6 , (2021), [arXiv:2111.07727](https://arxiv.org/abs/2111.07727) [cond-mat].
- [12] Y. S. Eo, A. Rakoski, J. Lucien, D. Mihaliov, Ç. Kurdak, P. F. S. Rosa, and Z. Fisk, Transport gap in SmB_6 protected against disorder, *Proceedings of the National Academy of Sciences* **116**, 12638 (2019).
- [13] J. Knolle and N. R. Cooper, Quantum Oscillations without a Fermi Surface and the Anomalous de Haas-van Alphen Effect, *Physical Review Letters* **115**, 146401 (2015).
- [14] G. Baskaran, Majorana Fermi Sea in Insulating SmB_6 : A proposal and a Theory of Quantum Oscillations in Kondo Insulators, (2015), [arXiv:1507.03477](https://arxiv.org/abs/1507.03477) [cond-mat].
- [15] O. Erten, P.-Y. Chang, P. Coleman, and A. M. Tsvelik, Skyrme Insulators: Insulators at the Brink of Superconductivity, *Physical Review Letters* **119**, 057603 (2017).
- [16] H. Shen and L. Fu, Quantum Oscillation from In-Gap States and a Non-Hermitian Landau Level Problem, *Physical Review Letters* **121**, 026403 (2018).
- [17] B. Skinner, Properties of the donor impurity band in mixed valence insulators, *Physical Review Materials* **3**, 104601 (2019).
- [18] W. T. Fuhrman and P. Nikolić, Magnetic impurities in Kondo insulators: An application to samarium hexaboride, *Physical Review B* **101**, 245118 (2020).
- [19] M. Abele, X. Yuan, and P. S. Riseborough, Topological nonmagnetic impurity states in topological Kondo insulators, *Physical Review B* **101**, 094101 (2020).
- [20] E. Dagotto, Complexity in Strongly Correlated Electronic Systems, *Science* **309**, 257 (2005).
- [21] R. Sollie and P. Schlottmann, Local density of states in the vicinity of a Kondo hole, *Journal of Applied Physics* **70**, 5803 (1991).
- [22] J. Figgins and D. K. Morr, Defects in Heavy-Fermion Materials: Unveiling Strong Correlations in Real Space, *Physical Review Letters* **107**, 066401 (2011).
- [23] J. Figgins, L. S. Mattos, W. Mar, Y.-T. Chen, H. C. Manoharan, and D. K. Morr, Quantum engineered Kondo lattices, *Nature Communications* **10**, 5588 (2019).
- [24] M. H. Hamidian, A. R. Schmidt, I. A. Firmo, M. P. Allan, P. Bradley, J. D. Garrett, T. J. Williams, G. M. Luke, Y. Dubi, A. V. Balatsky, and J. C. Davis, How Kondo-holes create intense nanoscale heavy-fermion hybridization disorder, *Proceedings of the National Academy of Sciences* **108**, 18233 (2011).
- [25] R. R. Urbano, B.-L. Young, N. J. Curro, J. D. Thompson, L. D. Pham, and Z. Fisk, Interacting Antiferromagnetic Droplets in Quantum Critical CeCoIn_5 , *Physical Review Letters* **99**, 146402 (2007).
- [26] E. V. Nefedova, P. A. Alekseev, E. S. Klement'ev, V. N. Lazukov, I. P. Sadikov, M. N. Khlopin, M. B. Tsetlin, E. S. Konovalova, and Y. B. Paderno, Imperfection of the Sm sublattice and valence instability in compounds based on SmB_6 , *Journal of Experimental and Theoretical Physics* **88**, 565 (1999).
- [27] S. Gabáni, K. Flachbart, V. Pavlík, T. Her-

- rmannsdörfer, E. Konovalova, Y. Paderno, J. Briančin, and J. Trpčevská, Magnetic properties of SmB_6 and $\text{Sm}_{1-x}\text{La}_x\text{B}_6$ solid solutions, *Czechoslovak Journal of Physics* **52**, A225 (2002).
- [28] M. Orendáč, S. Gabáni, G. Pristáš, E. Gažo, P. Diko, P. Farkašovsky, A. Levchenko, N. Shitsevalova, and K. Flachbart, Isosbestic points in doped SmB_6 as features of universality and property tuning, *Physical Review B* **96**, 115101 (2017).
- [29] J. C. Souza, P. F. S. Rosa, J. Sichelschmidt, M. Carlone, P. A. Venegas, M. O. Malcolms, P. M. Menegasso, R. R. Urbano, Z. Fisk, and P. G. Pagliuso, Metallic islands in the Kondo insulator SmB_6 , *Physical Review Research* **2**, 043181 (2020).
- [30] M. E. Valentine, S. Koohpayeh, W. A. Phelan, T. M. McQueen, P. F. S. Rosa, Z. Fisk, and N. Drichko, Breakdown of the Kondo insulating state in SmB_6 by introducing Sm vacancies, *Physical Review B* **94**, 075102 (2016).
- [31] Y. S. Eo, A. Rakoski, S. Sinha, D. Mihaliov, W. T. Fuhrman, S. R. Saha, P. F. S. Rosa, Z. Fisk, M. C. Hatnean, G. Balakrishnan, J. R. Chamorro, W. A. Phelan, S. M. Koohpayeh, T. M. McQueen, B. Kang, M.-s. Song, B. Cho, M. S. Fuhrer, J. Paglione, and Ç. Kurdak, Bulk transport paths through defects in floating zone and Al flux grown SmB_6 , *Physical Review Materials* **5**, 055001 (2021).
- [32] B. Koslowski and C. Baur, New potentiometry method in scanning tunneling microscopy: Exploiting the correlation of fluctuations, *Journal of Applied Physics* **77**, 28 (1995).
- [33] C. Wagner, M. F. B. Green, P. Leinen, T. Deilmann, P. Krüger, M. Rohlfing, R. Temirov, and F. S. Tautz, Scanning Quantum Dot Microscopy, *Physical Review Letters* **115**, 026101 (2015).
- [34] P. Hapala, M. Švec, O. Stetsovych, N. J. van der Heijden, M. Ondráček, J. van der Lit, P. Mutombo, I. Swart, and P. Jelínek, Mapping the electrostatic force field of single molecules from high-resolution scanning probe images, *Nature Communications* **7**, 11560 (2016).
- [35] M. Nonnenmacher, M. P. O’Boyle, and H. K. Wickramasinghe, Kelvin probe force microscopy, *Applied Physics Letters* **58**, 2921 (1991).
- [36] L. Gross, F. Mohn, N. Moll, P. Liljeroth, and G. Meyer, The Chemical Structure of a Molecule Resolved by Atomic Force Microscopy, *Science* **325**, 1110 (2009).
- [37] F. Mohn, L. Gross, N. Moll, and G. Meyer, Imaging the charge distribution within a single molecule, *Nature Nanotechnology* **7**, 227 (2012).
- [38] U. Zerweck, C. Loppacher, T. Otto, S. Grafström, and L. M. Eng, Accuracy and resolution limits of Kelvin probe force microscopy, *Physical Review B* **71**, 125424 (2005).
- [39] S. Sadewasser, P. Jelinek, C.-K. Fang, O. Custance, Y. Yamada, Y. Sugimoto, M. Abe, and S. Morita, New Insights on Atomic-Resolution Frequency-Modulation Kelvin-Probe Force-Microscopy Imaging of Semiconductors, *Physical Review Letters* **103**, 266103 (2009).
- [40] F. Albrecht, J. Repp, M. Fleischmann, M. Scheer, M. Ondráček, and P. Jelínek, Probing Charges on the Atomic Scale by Means of Atomic Force Microscopy, *Physical Review Letters* **115**, 076101 (2015).
- [41] F. Albrecht, M. Fleischmann, M. Scheer, L. Gross, and J. Repp, Local tunneling decay length and Kelvin probe force spectroscopy, *Physical Review B* **92**, 235443 (2015).
- [42] J. Jiang, S. Li, T. Zhang, Z. Sun, F. Chen, Z. Ye, M. Xu, Q. Ge, S. Tan, X. Niu, M. Xia, B. Xie, Y. Li, X. Chen, H. Wen, and D. Feng, Observation of possible topological in-gap surface states in the Kondo insulator SmB_6 by photoemission, *Nature Communications* **4**, 3010 (2013).
- [43] E. Kotta, Y. Xu, J. Lee, S. Liu, L. Miao, Y. Xu, D. Jiang, J. Denlinger, T. Yilmaz, E. Vescovo, B. Cho, and L. A. Wray, *Metallic Chemical Potentials in an Insulating Topological State*, Preprint (In Review, 2022).
- [44] V. Madhavan, W. Chen, T. Jamneala, M. F. Crommie, and N. S. Wingreen, Tunneling into a Single Magnetic Atom: Spectroscopic Evidence of the Kondo Resonance, *Science* **280**, 567 (1998).
- [45] M. Maltseva, M. Dzero, and P. Coleman, Electron Co-tunneling into a Kondo Lattice, *Physical Review Letters* **103**, 206402 (2009).
- [46] J. Figgins and D. K. Morr, Differential Conductance and Quantum Interference in Kondo Systems, *Physical Review Letters* **104**, 187202 (2010).
- [47] A. R. Schmidt, M. H. Hamidian, P. Wahl, F. Meier, A. V. Balatsky, J. D. Garrett, T. J. Williams, G. M. Luke, and J. C. Davis, Imaging the Fano lattice to ‘hidden order’ transition in URu_2Si_2 , *Nature* **465**, 570 (2010).
- [48] I. Giannakis, J. Leshen, M. Kawai, S. Ran, C.-J. Kang, S. R. Saha, Y. Zhao, Z. Xu, J. W. Lynn, L. Miao, L. A. Wray, G. Kotliar, N. P. Butch, and P. Aynajian, Orbital-selective Kondo lattice and enigmatic f electrons emerging from inside the antiferromagnetic phase of a heavy fermion, *Science Advances* **5**, eaaw9061 (2019).
- [49] Y. Kohsaka, C. Taylor, K. Fujita, A. Schmidt, C. Lupien, T. Hanaguri, M. Azuma, M. Takano, H. Eisaki, H. Takagi, S. Uchida, and J. C. Davis, An Intrinsic Bond-Centered Electronic Glass with Unidirectional Domains in Underdoped Cuprates, *Science* **315**, 1380 (2007).
- [50] A. de la Torre, P. Visani, Y. Dalichaouch, B. Lee, and M. Maple, Th-doped URu_2Si_2 : Influence of “Kondo holes” on coexisting superconductivity and magnetism, *Physica B: Condensed Matter* **179**, 208 (1992).
- [51] A. F. Santander-Syro, M. Klein, F. L. Boariu, A. Nuber, P. Lejay, and F. Reinert, Fermi-surface instability at the ‘hidden-order’ transition of URu_2Si_2 , *Nature Physics* **5**, 637 (2009).
- [52] C. E. Matt, H. Pirie, A. Soumyanarayanan, Y. He, M. M. Yee, P. Chen, Y. Liu, D. T. Larson, W. S. Paz, J. J. Palacios, M. H. Hamidian, and J. E. Hoffman, Consistency between ARPES and STM measurements on SmB_6 , *Physical Review B* **101**, 085142 (2020).
- [53] Z. Sun, A. Maldonado, W. S. Paz, D. S. Inosov, A. P. Schnyder, J. J. Palacios, N. Y. Shitsevalova, V. B. Filipov, and P. Wahl, Observation of a well-defined hybridization gap and in-gap states on the SmB_6 (001) surface, *Physical Review B* **97**, 235107 (2018).
- [54] H. Pirie, Y. Liu, A. Soumyanarayanan, P. Chen, Y. He, M. M. Yee, P. F. S. Rosa, J. D. Thompson, D.-J. Kim, Z. Fisk, X. Wang, J. Paglione, D. K. Morr, M. H. Hamidian, and J. E. Hoffman, Imaging emergent heavy Dirac fermions of a topological Kondo insulator, *Nature Physics* **16**, 52 (2020).
- [55] L. Jiao, S. Rößler, D. Kasinathan, P. F. S. Rosa, C. Guo, H. Yuan, C.-X. Liu, Z. Fisk, F. Steglich, and S. Wirth, Magnetic and defect probes of the SmB_6 surface state, *Science Advances* **4**, eaau4886 (2018).
- [56] K. Akintola, A. Pal, M. Potma, S. R. Saha, X. F. Wang, J. Paglione, and J. E. Sonier, Quantum spin fluctuations

- in the bulk insulating state of pure and Fe-doped SmB_6 , *Physical Review B* **95**, 245107 (2017).
- [57] Q. Liu, C.-X. Liu, C. Xu, X.-L. Qi, and S.-C. Zhang, Magnetic Impurities on the Surface of a Topological Insulator, *Physical Review Letters* **102**, 156603 (2009).
 - [58] Y. Okada, C. Dhital, W. Zhou, E. D. Huemiller, H. Lin, S. Basak, A. Bansil, Y.-B. Huang, H. Ding, Z. Wang, S. D. Wilson, and V. Madhavan, Direct Observation of Broken Time-Reversal Symmetry on the Surface of a Magnetically Doped Topological Insulator, *Physical Review Letters* **106**, 206805 (2011).
 - [59] B. Jäck, Y. Xie, B. Andrei Bernevig, and A. Yazdani, Observation of backscattering induced by magnetism in a topological edge state, *Proceedings of the National Academy of Sciences* **117**, 16214 (2020).
 - [60] W. A. Phelan, S. M. Koohpayeh, P. Cottingham, J. A. Tutmaher, J. C. Leiner, M. D. Lumsden, C. M. Lavelle, X. P. Wang, C. Hoffmann, M. A. Siegler, N. Hal-dolaarachchige, D. P. Young, and T. M. McQueen, On the Chemistry and Physical Properties of Flux and Floating Zone Grown SmB_6 Single Crystals, *Scientific Reports* **6**, 20860 (2016).
 - [61] J. Bork, Y.-h. Zhang, L. Diekhöner, L. Borda, P. Simon, J. Kroha, P. Wahl, and K. Kern, A tunable two-impurity Kondo system in an atomic point contact, *Nature Physics* **7**, 901 (2011).
 - [62] A. Aishwarya, Z. Cai, A. Raghavan, M. Romanelli, X. Wang, X. Li, G. D. Gu, M. Hirsbrunner, T. Hughes, F. Liu, L. Jiao, and V. Madhavan, Spin-selective tunneling from nanowires of the candidate topological Kondo insulator SmB_6 , *Science* **377**, 1218 (2022).
 - [63] H. Pirie, E. Mascot, C. E. Matt, Y. Liu, P. Chen, M. H. Hamidian, S. Saha, X. Wang, J. Paglione, G. Luke, D. Goldhaber-Gordon, C. F. Hirjibehedin, J. C. S. Davis, D. K. Morr, and J. E. Hoffman, Dataset for visualizing the atomic-scale origin of metallic behavior in kondo insulators, Zenodo <https://doi.org/10.5281/zenodo.7510910> (2023).