

Pion-proton correlation in neutrino interactions on nuclei

Tejin Cai,¹ Xianguo Lu^{2,*} and Daniel Ruterbories¹

¹*University of Rochester, Rochester, New York 14627, USA*

²*Department of Physics, University of Oxford, Oxford OX1 3PU, United Kingdom*



(Received 25 July 2019; published 22 October 2019)

In neutrino-nucleus interactions, a proton produced with a correlated pion might exhibit a left-right asymmetry relative to the lepton scattering plane even when the pion is absorbed. Absent in other proton production mechanisms, such an asymmetry measured in charged-current pionless production could reveal the details of the absorbed-pion events that are otherwise inaccessible. In this study, we demonstrate the idea of using final-state proton left-right asymmetries to quantify the absorbed-pion event fraction and underlying kinematics. This technique might provide critical information that helps constrain all underlying channels in neutrino-nucleus interactions in the GeV regime.

DOI: [10.1103/PhysRevD.100.073010](https://doi.org/10.1103/PhysRevD.100.073010)

I. INTRODUCTION

In the GeV regime, neutrinos interact with nuclei via neutrino-nucleon quasielastic scattering (QE), resonant production (RES), and deeply inelastic scattering (DIS). These primary interactions are embedded in the nucleus, where nuclear effects can modify the event topology. For example, in interactions where no pion is produced outside the nucleus, one could find contributions from both RES that is followed by pion absorption in the nucleus—a type of final-state interaction (FSI)—and two-particle-two-hole ($2p2h$) excitation [1] besides QE. This admixture of underlying channels complicates the experimental studies of neutrino oscillations [2,3] where interaction cross sections and neutrino energy reconstruction are severely affected by nuclear dynamics.

The recent development of data analysis techniques [4,5] allows for the separation of QE from non-QE processes in the aforementioned zero-pion (0π) topology. And yet, the remaining RES—referred to as absorbed-pion events in this work—and $2p2h$ contributions occupy very similar phase space not only in the single-particle kinematics but also in the kinematic imbalance exploited by those techniques [6,7]. Their experimental evidence is the otherwise unaccounted for measured excess of event rates [8,9]. Complementary to the 0π topology, pion production [10,11] has provided important constraints on both primary pion production and pion FSIs (cf., for example, Refs. [12,13]).

Had there been no $2p2h$ contributions, details of absorbed-pion events could have been better determined. The lack of experimental signature to identify either process [14,15] is one of the biggest challenges in the study of neutrino interactions in the GeV regime. In this paper, we examine the phenomenon of pion-proton correlation and discuss the method of using final-state (i.e., post-FSI) protons to study absorbed-pion events.

II. METHODOLOGY

In neutrino-nucleon scattering where a proton and a pion are produced,

$$\nu p \rightarrow \ell^- p \pi^+, \quad (1)$$

$$\nu n \rightarrow \ell^- p \pi^0, \quad (2)$$

with ν , p , n , ℓ^- , and π being the neutrino, proton, neutron, charged lepton, and pions, respectively, the (lepton) scattering plane is defined as spanned by the momenta of the incoming and outgoing leptons, \vec{p}_ν and \vec{p}_ℓ . With a stationary initial nucleon, momentum conservation requires that the final-state proton and pion occupy either side of the scattering plane. If we define the direction of $\vec{p}_\nu \times \vec{p}_\ell$ to be the right of the plane, a proton on the left means a pion on the right, and a left-right asymmetry of the proton indicates an opposite asymmetry of the pion (Fig. 1). This is a spatial correlation between the pion and proton as a result of momentum conservation. In general neutrino interactions where a proton is produced, we define the proton left-right asymmetry (in the lab frame unless otherwise stated) as

$$A_{LR} \equiv \frac{N_L - N_R}{N_L + N_R}, \quad (3)$$

*Xianguo.Lu@physics.ox.ac.uk

Published by the American Physical Society under the terms of the [Creative Commons Attribution 4.0 International](https://creativecommons.org/licenses/by/4.0/) license. Further distribution of this work must maintain attribution to the author(s) and the published article's title, journal citation, and DOI. Funded by SCOAP³.

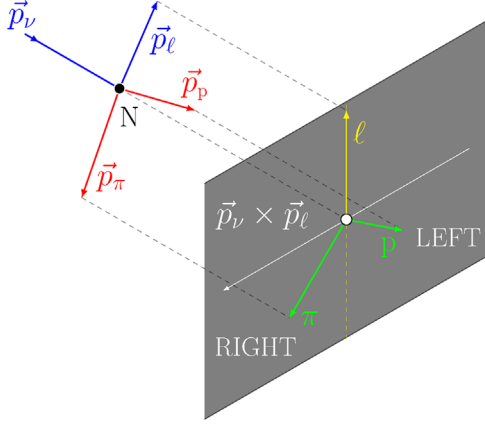


FIG. 1. Schematic of the kinematics in reactions (1) and (2). N is the target nucleon. The black screen is the transverse plane to the neutrino direction. Vectors on the screen represent the transverse projection of the respective momenta.

where $N_{L(R)}$ stands for the event rate of the proton being on the left (right) of the scattering plane. The left-right asymmetries reported in existing measurements, as quoted in later discussions, are defined for the pion and hence need to be flipped (i.e., multiplied by -1) to translate to the corresponding proton asymmetries in reactions (1) and (2).

In neutrino interactions on nuclei where there are no pions in the final state,

$$\nu A \rightarrow \ell^- p X, \quad (4)$$

with A being the target nucleus and X a hadronic system that does not include any pions, reactions (1) and (2) take place on the constituent nucleons. The pion is subsequently absorbed in FSIs, while the proton propagates through the nucleus, carrying all primary information, including A_{LR} . A detector then measures the final-state proton. However, protons from QE and $2p2h$ are indistinguishable from these correlated protons. As a result, all measured primary information from reactions (1) and (2) is diluted. The extent to which A_{LR} is reduced depends on the absorbed-pion fraction S_π in the sample. In other words, by measuring the attenuation of the proton A_{LR} , we could obtain S_π in reaction (4).

This method relies on the following assumptions. First, there is a pion-proton correlation unique to pion production on free nucleons. In this work, we consider the left-right asymmetry with respect to the scattering plane. In the 1970s and 1980s, hydrogen and deuterium bubble chamber experiments provided the only measurements on (quasi-) free nucleon targets. With a deuterium target, ANL reported $A_{LR} = 0.053 \pm 0.035$ of π^+ in reaction (1) with a neutrino beam energy distribution that peaked near 0.9 GeV [16]. In 2017, MINERvA reported $A_{LR} = 0.15 \pm 0.10$ of π^0 in the $p\pi^0$ rest frame from reaction (2) on a hydrocarbon target at the Low-Energy NuMI beam with peak energy about

3 GeV [11]. These asymmetries indicate the polarized production of resonances, dominated by $\Delta(1232)$, and are ascribed to the interference between the resonant and nonresonant amplitudes [17–20]. Most recently, T2K measured the left-right asymmetry in π^+ production on hydrocarbon over its off-axis neutrino beam spectrum peaking at 0.6 GeV and reported $A_{LR} = 0.038 \pm 0.046$ [21]. It is consistent with a linear extrapolation of the previous measurements as a function of the beam energy. Currently, the bubble chamber data are dominantly constraining theory calculations on the nucleon-level asymmetry. It would no longer be sufficient because of the required precision and the potential beam-energy dependence for current and future experiments. A new method to measure pion-proton production on hydrogen has been proposed in Ref. [22], which would provide renewed access to those asymmetries on free protons. The second assumption is that the correlation needs to survive nuclear effects, such as Fermi motion and nucleon FSIs. In the following, we investigate the impact of nuclear effects on A_{LR} and demonstrate the idea of measuring absorbed-pion events with A_{LR} attenuation.

III. MONTE CARLO CALCULATION

In this work, we use the neutrino event generator GENIE 2.12 [23] to study reaction (4) on carbon with a muon neutrino of energy 3 GeV. In this simulation, the QE cross section is based on Ref. [24], while RES, DIS, and $2p2h$ are described by the Rein-Sehgal model [25], the quark parton model [26] with the Bodek-Yang structure functions [27], and the Valencia model [1,28–30], respectively. PYTHIA6 [31] and models based on Koba-Nielsen-Olesen scaling [32] are used to describe hadronization. The initial nuclear state is modeled as a local Fermi gas, and the FSI model is hA2015 [33,34]. A sample of charged-current (CC) events is generated. The 0π sample for this study is selected by requiring that there are no final-state mesons, and the final-state muon and proton satisfy the following criteria:

$$1.5 \text{ GeV}/c < p_\mu < 10 \text{ GeV}/c, \quad \theta_\mu < 20^\circ, \quad (5)$$

$$0.45 \text{ GeV}/c < p_p, \quad \theta_p < 70^\circ, \quad (6)$$

where p_μ and θ_μ (p_p and θ_p) are the muon (proton) momentum and polar angle with respect to the neutrino direction, respectively. These criteria are inspired by MINERvA's recent mesonless production measurement [6]. In reaction (4), because the final-state proton may be the knockout product of a primary neutron undergoing FSI, an additional primary pion-neutron channel,

$$\nu n \rightarrow \ell^- n \pi^+, \quad (7)$$

is available in addition to the reactions (1) and (2).

In order to study A_{LR} attenuation in a controlled way, we removed the GENIE in-built empirical angular weight and restored isotropy in the resonant decay. The resulting distribution of the Adler angle ϕ^* [11,16]—redefined here as the nucleon azimuth in the primary pion-nucleon rest frame, cf., Appendix—is flat, giving a zero intrinsic left-right asymmetry. We then introduce the left-right asymmetry by weighting ϕ^* [35], where right is $0 < \phi^* < 180^\circ$. The following weighting schemes are used for comparison ($0^\circ \leq \phi^* < 360^\circ$):

$$w_1(\phi^*) = 1 + \text{sgn}(\phi^* - 180^\circ) \cdot A_0, \quad (8)$$

$$w_2(\phi^*) = 1 - \frac{\pi}{2} A_0 \sin \phi^*, \quad (9)$$

where $\text{sgn}(x)$ is the sign function and A_0 is the input A_{LR} in the primary pion-nucleon rest frame. A similar approach can be found in Ref. [36]. Because $N_{L,R}$ are integrals in the respective regions, their asymmetry is not sensitive to the modulation of the weights away from the left-right boundary, $\phi^* = 0^\circ$ and 180° . Therefore, the sgn - and \sin -weighting schemes are general as they characterize different transitional behaviors—abrupt and smooth, respectively. The weight is applied to all RES channels before FSI. The post-FSI proton A_{LR} is then calculated for the leading (i.e., highest-momentum) proton for the absorbed-pion subsample and the overall sample, labeled by A_{RES} and A_{All} , respectively.

To characterize the impact of nuclear effects on the asymmetry, we organize the simulated events according to the transverse momentum imbalance [4,6,7],

$$\delta p_T = |\vec{p}_T^\mu + \vec{p}_T^p|, \quad (10)$$

where $\vec{p}_T^{\mu(p)}$ is the muon (proton) transverse momentum with respect to the neutrino direction. If there is no FSI, δp_T is the transverse projection of the initial nucleon momentum due to Fermi motion; in full it represents the sum of the initial nucleon momentum and any intranuclear momentum exchange including FSI. Higher-order accuracy in describing the Fermi motion can be achieved by the three-dimensional momentum imbalance introduced in Ref. [5] and measured by MINERvA [6].

The absorbed-pion fraction S_π in the GENIE 0π events is shown in Fig. 2. It gradually increases with δp_T to about 40% and then forms a plateau. Below $\delta p_T \sim 0.3$ GeV/c is the Fermi-motion region dominated by QE. Above $\delta p_T \sim 0.3$ GeV/c the absorbed-pion and $2p2h$ events are the major contributions predicated with comparable size by GENIE. Because the event rate difference [the numerator in Eq. (3)] is the same in both the absorbed-pion and overall samples, the respective asymmetries, A_{RES} and A_{All} , are inversely proportional to the sample size, N_{RES} and N_{All} . Hence we have

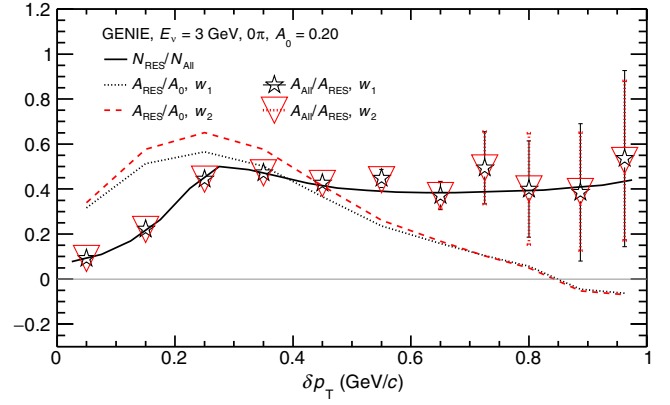


FIG. 2. Absorbed-pion fraction S_π ($= N_{RES}/N_{All}$) and asymmetry ratios as a function of δp_T in the GENIE 0π sample. The input asymmetry is $A_0 = 0.20$. The asymmetry ratios between primary A_0 , and post-FSI A_{RES} and A_{All} , are shown for the two weighting schemes w_1 and w_2 . The error bars represent statistical uncertainties in the simulation. The proposed experimental observable A_{All} can be read out from the figure as $A_0 \cdot (A_{RES}/A_0) \cdot (A_{All}/A_{RES})$, which is about $0.20 \times 0.5 \times 0.3 = 0.03$ at $\delta p_T \sim 0.2$ GeV/c.

$$S_\pi = N_{RES}/N_{All} = A_{All}/A_{RES}, \quad (11)$$

as is demonstrated in Fig. 2 independent of the weighting scheme.

In experiments, while the overall asymmetry A_{All} is accessible, A_{RES} needs to be separately measured on free nucleons (A_0) and folded with nuclear effects. In this work, the primary asymmetry is reduced by about 50% (A_{RES}/A_0 in Fig. 2) in the Fermi-motion region due to the “wobbling” of the primary pion-nucleon rest frame. As δp_T increases, the effect of nucleon FSI is expected to increase, further reducing A_{RES} due to nucleon-nucleon knockout. The asymmetry becomes 0 at $\delta p_T \sim 0.8$ GeV/c and then flips sign. The asymmetry flip is the signature of knockout protons from absorbed pions. Recall that the primary pion and nucleon have opposite asymmetries. An absorbed-pion knockout will carry part of the pion asymmetry. If energetically more favorable, they will contribute a negative component to $A_{RES}^{0\pi}$. A quantitative analysis is presented in Sec. IV. We see that the impact from nuclear effects in the Fermi-motion region is smaller than the attenuation by uncorrelated protons characterized by A_{All}/A_{RES} . A measurement of S_π with a model-dependent calculation of A_{RES} would be interesting at $\delta p_T < 0.4$ GeV/c. This would already cover the whole onset region and reach the plateau. Furthermore, A_{RES} could also be estimated in complementary pion production measurements as follows.

In addition to the 0π sample, we simulate a one-pion (1π) sample by requiring exactly one final-state pion—and no other mesons—while keeping the same muon and proton selection. The pion ($\pi^{\pm,0}$) is only tagged but not used in the calculations, and the analysis is done using only muon and proton kinematics with the same method as in the

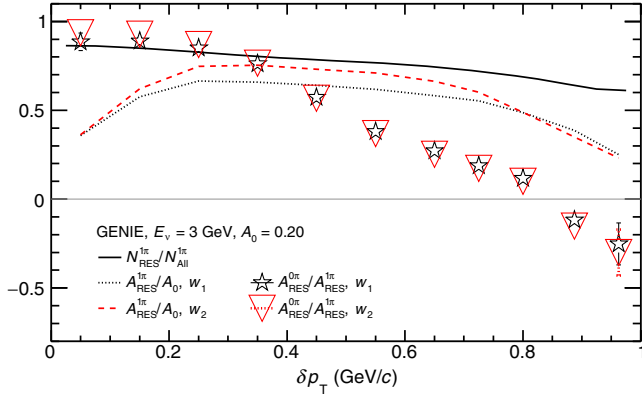


FIG. 3. RES event fraction $N_{\text{RES}}^{1\pi}/N_{\text{All}}^{1\pi}$ and asymmetry ratios as a function of δp_T in the GENIE 1π sample, where $N_{\text{RES}}^{1\pi}$ and $N_{\text{All}}^{1\pi}$ are the event rate of the 1π RES and overall sample, respectively. The asymmetry ratios between primary A_0 , and the post-FSI $A_{\text{RES}}^{0\pi}$ and $A_{\text{RES}}^{1\pi}$ in the respective 0π and 1π sample, are shown for the two weighting schemes w_1 and w_2 .

0π case. As is shown in Fig. 3, this sample is dominated by RES, especially at small δp_T , where the fraction is about 80%; the rest is GENIE-DIS events. Because of the absence of the absorbed-pion component, the proton asymmetry in this 1π sample, $A_{\text{RES}}^{1\pi}$, is only reduced by Fermi motion and nucleon FSI. Overall, $A_{\text{RES}}^{1\pi}$ preserves A_0 better than in the 0π case, now called $A_{\text{RES}}^{0\pi}$. Because to a good approximation the propagation of the primary nucleon and pion do not interfere in the cold nuclear medium, the difference between $A_{\text{RES}}^{1\pi}$ and $A_{\text{RES}}^{0\pi}$ is caused by the absorbed-pion knockout from the 0π events. As is indicated by $A_{\text{RES}}^{0\pi}/A_{\text{RES}}^{1\pi}$ in Fig. 3, a ratio of about 80% is observed at small δp_T , which decreases and eventually becomes negative with increasing δp_T .

We can express the absorbed-pion fraction S_π in 0π events as

$$S_\pi = C_{\text{LR}} \frac{f_N^{1\pi}}{f_A}, \quad (12)$$

with

$$C_{\text{LR}} \equiv \frac{A_{\text{All}}^{0\pi}}{A_{\text{All}}^{1\pi}}, \quad (13)$$

$$f_N^{1\pi} \equiv \frac{N_{\text{RES}}^{1\pi}}{N_{\text{All}}^{1\pi}}, \quad (14)$$

$$f_A \equiv \frac{A_{\text{RES}}^{0\pi}}{A_{\text{RES}}^{1\pi}}, \quad (15)$$

where C_{LR} is experimentally accessible from the 0π and 1π samples, $f_N^{1\pi}$ is the 1π -event RES fraction correction, and f_A is the knockout correction. Because $f_A < 1$ due to absorbed-pion knockout in the 0π sample and $f_N^{1\pi} < 1$ by

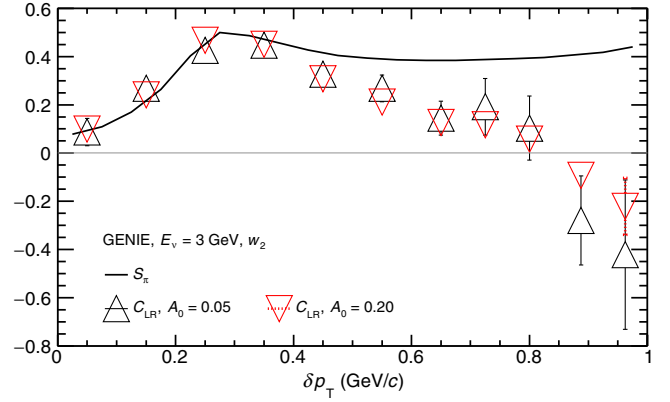


FIG. 4. Absorbed-pion fraction S_π in the GENIE 0π sample compared to C_{LR} with different input asymmetries, $A_0 = 0.05$ and 0.20 . Weighting scheme w_2 is used.

definition, the two correction factors could be accidentally canceling each other—this is indeed the case in GENIE with both being about 80% at $\delta p_T < 0.4$ GeV/c. In Fig. 4 we see that C_{LR} alone describes S_π rather accurately for the onset and up to the plateau. As a matter of fact, the cancellation between f_A and $f_N^{1\pi}$ is not necessary for the proposed methodology. Experimental approaches to bring both factors under control are proposed in Sec. IV. Figure 4 further shows that the 0π asymmetry flip sets in at about 0.8 GeV/c. The variation of C_{LR} caused by different A_0 is shown to be statistical.

IV. DISCUSSION

Comparing the two Adler angle ϕ^* -weighting schemes [Eqs. (8) and (9)], w_1 is more susceptible to the primary wobbling due to Fermi motion because of its abrupt transition at the left-right boundary ($\phi^* = 0^\circ$ and 180°). This explains the larger reduction of the asymmetry, namely, smaller A_{RES}/A_0 , for w_1 in both Figs. 2 and 3. Neither scheme has kinematic dependence. In reality, however, the asymmetry is a function of the primary nucleon and pion kinematics. This requires precise phase-space matching (i.e., comparing the same final-state muon and proton phase space) between the 0π and 1π samples such that the only difference between the two samples is the pion FSI. Since pion FSI is decoupled from the primary pion-nucleon production, the phase-space matched asymmetry from the 1π sample can be used to infer the 0π one. In addition, the 1π -tagging in this work does not have any phase-space restriction. One would need to study the experimental threshold effect of the tagging techniques.

The effect of the absorbed-pion knockout in $A_{\text{RES}}^{0\pi}$ can be quantified by the event rates of the leading protons, n^N and n^π , originating from the primary nucleon (N) and pion, respectively. Assuming the asymmetries from these two components are exactly opposite, and they are of the same size as in $A_{\text{RES}}^{1\pi}$, we have

$$A_{\text{RES}}^{0\pi} \simeq \frac{n^N - n^\pi}{n^N + n^\pi} \frac{n_L^N - n_R^N}{n^N}, \quad (16)$$

where L and R denote the left and right parts of the event rates. The first factor on the rhs is the asymmetry between the two leading-proton origins, denoted as A_{KO} , and the second one is identified as $A_{\text{RES}}^{1\pi}$ following the assumption. From Eq. (15), we have

$$f_A \simeq A_{\text{KO}}. \quad (17)$$

Therefore, the experimental observable C_{LR} reads

$$C_{\text{LR}} \simeq \frac{1}{f_N^{1\pi}} S_\pi A_{\text{KO}}. \quad (18)$$

It has sensitivities to both the absorbed-pion event rate and kinematics. In addition to the leading-proton asymmetry in 0π events, one could consider the asymmetry of the subleading proton. The corresponding A_{KO} flips sign, as a leading proton from the primary nucleon means a subleading proton from the primary pion. By combining the leading and subleading proton asymmetries in a two-proton 0π sample, useful information on f_A could be extracted. In the few GeV regime, the pion production and the corresponding pion-proton correlation in this *de facto* shallow inelastic scattering (SIS) region is not well studied. This gives rise to significant uncertainties in $f_N^{1\pi}$. The SIS background could be reduced by restricting the invariant mass of the hadronic system, W , via calorimetry, like for example in Ref. [37], or by restricting the tagged pion momentum to reduce high- W contributions.

The required sample size N_{All} of an asymmetry measurement depends on the asymmetry A_{All} and the targeted relative statistical uncertainty ϵ ,

$$N_{\text{All}} \simeq \frac{1}{\epsilon^2 A_{\text{All}}^2}, \quad \text{for } A_{\text{All}}^2 \ll 1. \quad (19)$$

Therefore, for a primary resonant asymmetry A_{RES} of 0.05–0.2, a measurement of A_{All} with 30% (relative) statistical uncertainty would require an order of 10–100 K 0π -events in the several-GeV neutrino energy region. In the sub-GeV region where the pion production is close to the threshold, the smaller amount of pion absorption only allows for sensitivity to larger A_{RES} . On the other hand, if we measure proton A_{All} as a function of the muon kinematics, the determination of left/right only requires angular but not momentum measurement. This would greatly increase the sample size. This analysis strategy is of particular interest to nonmagnetized trackers. For example, the MINERvA Low-Energy 0π measurement [6] selects elastically scattered and contained protons to ensure the proton momentum-by-range precision. The sample size could increase by a factor of about 3 (roughly the ratio between total and elastic

proton-nucleus cross sections) if the proton momentum is not required, giving about 12 K signal events. Furthermore, the MINERvA data using the NuMI Medium-Energy beam peaking at about 6 GeV [38] would provide about 10 times more statistics than the Low-Energy data, enabling a sensitivity to $A_{\text{RES}} \simeq 0.05$. Finally, the systematic uncertainties of measuring the asymmetry would be better controlled than for a cross-section measurement because of the cancellation of the flux uncertainty which is currently at the 10% level.

V. SUMMARY AND OUTLOOK

In this work, we discuss the idea of pion-proton correlation and its application in the study of absorbed-pion events using final-state protons. Pion left-right asymmetries have been previously measured in neutrino CC production of overtly pion-proton final states, as an indication of the $\Delta(1232)$ -resonance ϕ^* -polarization. We demonstrate with simulations that the correlated proton asymmetry, A_{LR} , can be observed in neutrino 0π production on nuclei.

Compared to electron-nucleus and pion-nucleus (cf., for example, Ref. [39]) scattering where the absorbed pion can be inferred to by the missing energy momentum, there has been no direct evidence of pion absorption in neutrino 0π events. Measuring the proton left-right asymmetry alone would be the first demonstration. This could possibly be done with the existing T2K [7,40], MicroBooNE [41], NOvA [42], and MINERvA [6,38] data. The GENIE-predicted asymmetry flip observed at $\delta p_T \sim 0.8$ GeV/ c is closely related to the kinematics of the absorbed pions and its knockout. The crossover appears to be a robust experimental observable as it is shown to be independent of the weighting scheme and the strength of the input asymmetry. The reproduction of a measured crossover would be an important benchmark for nuclear-effect modeling.

We further introduce C_{LR} , the asymmetry ratio between 0π and 1π events, as an experimental probe for the absorbed-pion fraction S_π up to the GENIE-predicted plateau at $\delta p_T \sim 0.4$ GeV/ c . It would be interesting to investigate further how this could constrain $2p2h$ contributions, as it has been conjectured that the δp_T region 0.3–0.4 GeV/ c is where current $2p2h$ models have the largest deficit [6]. The full potential of the proposed techniques could be realized by the existing MINERvA Medium-Energy [38] and the future SBND [43] data sets.

The pion-proton correlation considered in this work comes from pion production with the interference between resonant and nonresonant amplitudes. This would be the dominant interaction channel at the DUNE [3] energy. However, similar correlation also exists in rare processes such as neutrino deeply virtual meson production [44,45]. Finally, even though we have only discussed neutrino interactions, the antineutrino counterparts,

$$\bar{\nu}p \rightarrow \ell^+ p \pi^-, \quad (20)$$

$$\bar{\nu}p \rightarrow \ell^+ n \pi^0, \quad (21)$$

$$\bar{\nu}n \rightarrow \ell^+ n \pi^-, \quad (22)$$

$$\bar{\nu}A \rightarrow \ell^+ p X, \quad (23)$$

can be studied analogously. By revealing the absorbed-pion fraction in antineutrino interactions, these additional measurements could be useful for the CP -violation search using neutrino and antineutrino oscillations.

ACKNOWLEDGMENTS

We thank Trung Le, Federico Sanchez, and Clarence Wret for helpful discussions. We thank Richard Gran and Anthony Mann additionally for their helpful suggestions on the manuscript. We thank Kevin McFarland for extensive discussions that inspired this project. T. C. and D. R. are supported by DOE (USA) Grant No. DE-SC0008475. X. L. is supported by STFC (United Kingdom) Grant No. ST/S003533/1.

APPENDIX: DEFINITION OF ADLER ANGLES

The kinematics of the primary pion production considered in this work [Eqs. (1), (2), (7), and (20)–(22)] can be described by the following two-step reaction:

$$\nu \mathcal{N} \rightarrow \mu \Delta, \quad (A1)$$

$$\Delta \rightarrow N \pi, \quad (A2)$$

where \mathcal{N} is the incoming nucleon, and Δ is the Δ resonance (or more generally the 4-momentum sum of the outgoing nucleon N and pion π). The angular distributions of N and π are determined by the decay [Eq. (A2)] kinematics in the Δ rest frame (quantities in this frame are denoted by “*”), where the Adler angles θ^* and ϕ^* are defined: if we denote the usual Cartesian basis vectors as \hat{x}^* , \hat{y}^* , and \hat{z}^* , and the nucleon 3-momentum \vec{p}_N^* , we have

$$\vec{p}_N^* \cdot \hat{x}^* = |\vec{p}_N^*| \sin \theta^* \cos \phi^*, \quad (A3)$$

$$\vec{p}_N^* \cdot \hat{y}^* = |\vec{p}_N^*| \sin \theta^* \sin \phi^*, \quad (A4)$$

$$\vec{p}_N^* \cdot \hat{z}^* = |\vec{p}_N^*| \cos \theta^*. \quad (A5)$$

Throughout this work, we use the angles of the nucleon, instead of the pion, unless otherwise specified.

In the lab frame, if \mathcal{N} is stationary, such as in the scattering on hydrogen, the Δ momentum is along the direction of the lepton momentum transfer,

$$\vec{q} \equiv \vec{p}_\nu - \vec{p}_\mu, \quad (A6)$$

where \vec{p}_ν is the neutrino momentum. Therefore, in the Δ rest frame, \hat{z}^* and \hat{y}^* are naturally defined by $\vec{p}_\nu^* - \vec{p}_\mu^*$ and $\vec{p}_\nu^* \times \vec{p}_\mu^*$, respectively [16].

However, when \mathcal{N} is subject to Fermi motion, as is the dominant case in current experimental situations, there are two prescriptions to obtain the Adler angles.

- (1) Via a direct boost from the lab frame to the Δ rest frame, which we denote by the subscript “1” for “one-boost frame.” Then \hat{z}_1^* and \hat{y}_1^* are defined by $\vec{p}_{\nu 1}^* - \vec{p}_{\mu 1}^*$ and $\vec{p}_{\nu 1}^* \times \vec{p}_{\mu 1}^*$, respectively. The Adler angles θ_1^* and ϕ_1^* are calculated from Eqs. (A3)–(A5) with \vec{p}_{N1}^* .
- (2) Via a first boost from the lab frame to the \mathcal{N} rest frame, followed by a second one to the Δ rest frame which we denote by the subscript “2” for “two-boost frame.” The corresponding basis vectors are similarly obtained as before, and so are the Adler angles θ_2^* and ϕ_2^* .

These two Δ rest frames are identical if the Fermi motion of \mathcal{N} is collinear with \vec{q} in the lab frame; but in general, the respective momenta of a given particle are different. At first glance, the two-boost frame seems the only correct one because the Fermi motion is removed by its first boost. As a matter of fact, the two frames only differ by a rotation, known as the Wigner rotation [46], and since angles are preserved under a rotation, we have $\phi_1^* = \phi_2^*$ and $\theta_1^* = \theta_2^*$.

[1] J. Nieves, I. Ruiz Simo, and M. J. Vicente Vacas, *Phys. Lett. B* **707**, 72 (2012).
[2] K. Abe *et al.* (Hyper-Kamiokande Proto-Collaboration), *Prog. Theor. Exp. Phys.* **2015**, 053C02 (2015).
[3] R. Acciarri *et al.* (DUNE Collaboration), *arXiv:1512.06148*.
[4] X. G. Lu, L. Pickering, S. Dolan, G. Barr, D. Coplowe, Y. Uchida, D. Wark, M. O. Wascko, A. Weber, and T. Yuan, *Phys. Rev. C* **94**, 015503 (2016).

[5] A. P. Furmanski and J. T. Sobczyk, *Phys. Rev. C* **95**, 065501 (2017).
[6] X. G. Lu *et al.* (MINERvA Collaboration), *Phys. Rev. Lett.* **121**, 022504 (2018).
[7] K. Abe *et al.* (T2K Collaboration), *Phys. Rev. D* **98**, 032003 (2018).
[8] P. A. Rodrigues *et al.* (MINERvA Collaboration), *Phys. Rev. Lett.* **116**, 071802 (2016); **121**, 209902(A) (2018).

- [9] R. Gran *et al.* (MINERvA Collaboration), *Phys. Rev. Lett.* **120**, 221805 (2018).
- [10] B. Eberly *et al.* (MINERvA Collaboration), *Phys. Rev. D* **92**, 092008 (2015).
- [11] O. Altinok *et al.* (MINERvA Collaboration), *Phys. Rev. D* **96**, 072003 (2017).
- [12] U. Mosel and K. Gallmeister, *Phys. Rev. C* **97**, 045501 (2018).
- [13] P. Stowell *et al.* (MINERvA Collaboration), *arXiv:1903.01558*.
- [14] K. Niewczas and J. T. Sobczyk, *Phys. Rev. C* **93**, 035502 (2016).
- [15] L. B. Weinstein, O. Hen, and E. Piasetzky, *Phys. Rev. C* **94**, 045501 (2016).
- [16] G. M. Radecky *et al.*, *Phys. Rev. D* **25**, 1161 (1982); **26**, 3297(E) (1982).
- [17] S. L. Adler, *Ann. Phys. (N.Y.)* **50**, 189 (1968).
- [18] S. L. Adler, *Phys. Rev. D* **12**, 2644 (1975).
- [19] J. E. Sobczyk, E. Hernández, S. X. Nakamura, J. Nieves, and T. Sato, *Phys. Rev. D* **98**, 073001 (2018).
- [20] M. Kabirnezhad, *Phys. Rev. D* **97**, 013002 (2018).
- [21] K. Abe *et al.*, *arXiv:1909.03936*.
- [22] X.-G. Lu, D. Coplowe, R. Shah, G. Barr, D. Wark, and A. Weber, *Phys. Rev. D* **92**, 051302 (2015).
- [23] C. Andreopoulos, C. Barry, S. Dytman, H. Gallagher, T. Golan, R. Hatcher, G. Perdue, and J. Yarba, *arXiv:1510.05494*.
- [24] C. H. Llewellyn Smith, *Phys. Rep.* **3**, 261 (1972).
- [25] D. Rein and L. M. Sehgal, *Ann. Phys. (N.Y.)* **133**, 79 (1981).
- [26] E. A. Paschos and J. Y. Yu, *Phys. Rev. D* **65**, 033002 (2002).
- [27] A. Bodek and U. K. Yang, *J. Phys. G* **29**, 1899 (2003).
- [28] J. T. Sobczyk, *Phys. Rev. C* **86**, 015504 (2012).
- [29] R. Gran, J. Nieves, F. Sanchez, and M. J. Vicente Vacas, *Phys. Rev. D* **88**, 113007 (2013).
- [30] J. Schwehr, D. Cherdack, and R. Gran, *arXiv:1601.02038*.
- [31] T. Sjostrand, S. Mrenna, and P. Z. Skands, *J. High Energy Phys.* **05** (2006) 026.
- [32] Z. Koba, H. B. Nielsen, and P. Olesen, *Nucl. Phys.* **B40**, 317 (1972).
- [33] S. A. Dytman and A. S. Meyer, *AIP Conf. Proc.* **05**, 213 (2011).
- [34] L. A. Harewood and R. Gran, *arXiv:1906.10576*.
- [35] P. Stowell *et al.*, *J. Instrum.* **12**, P01016 (2017).
- [36] F. Sánchez, *Phys. Rev. D* **93**, 093015 (2016).
- [37] T. Le *et al.* (MINERvA Collaboration), *Phys. Rev. D* **100**, 052008 (2019).
- [38] E. Valencia *et al.* (MINERvA Collaboration), *arXiv:1906.00111*.
- [39] E. S. Pinzon Guerra *et al.*, *Phys. Rev. D* **99**, 052007 (2019).
- [40] K. Abe *et al.* (T2K Collaboration), *arXiv:1904.09611*.
- [41] R. Acciarri *et al.* (MicroBooNE Collaboration), *J. Instrum.* **12**, P02017 (2017).
- [42] D. S. Ayres *et al.* (NOvA Collaboration), *arXiv:hep-ex/0503053*.
- [43] N. Mcconkey (SBND Collaboration), *Proc. Sci., NuFact2017* (2018) 067.
- [44] B. Z. Kopeliovich, I. Schmidt, and M. Siddikov, *Phys. Rev. D* **86**, 113018 (2012).
- [45] M. Siddikov and I. Schmidt, *Phys. Rev. D* **99**, 116005 (2019).
- [46] E. P. Wigner, *Ann. Math.* **40**, 149 (1939); *Nucl. Phys. B, Proc. Suppl.* **6**, 9 (1989).