

On a new formulation for energy transfer between convection and fast tides with application to giant planets and solar type stars

Caroline Terquem^{1,2★}

¹*Department of Physics, Oxford University, Keble Road, Oxford OX1 3RH, UK*

²*Institut d'Astrophysique de Paris, Sorbonne Université, CNRS, UMR 7095, 98 bis boulevard Arago, F-75014 Paris, France*

Accepted 2021 January 19. Received 2021 January 18; in original form 2020 November 22

ABSTRACT

All the studies of the interaction between tides and a convective flow assume that the large-scale tides can be described as a mean shear flow that is damped by small-scale fluctuating convective eddies. The convective Reynolds stress is calculated using mixing length theory, accounting for a sharp suppression of dissipation when the turnover time-scale is larger than the tidal period. This yields tidal dissipation rates several orders of magnitude too small to account for the circularization periods of late-type binaries or the tidal dissipation factor of giant planets. Here, we argue that the above description is inconsistent, because fluctuations and mean flow should be identified based on the time-scale, not on the spatial scale, on which they vary. Therefore, the standard picture should be reversed, with the fluctuations being the tidal oscillations and the mean shear flow provided by the largest convective eddies. We assume that energy is locally transferred from the tides to the convective flow. Using this assumption, we obtain values for the tidal Q factor of Jupiter and Saturn and for the circularization periods of pre-main-sequence binaries in good agreement with observations. The time-scales obtained with the equilibrium tide approximation are however still 40 times too large to account for the circularization periods of late-type binaries. For these systems, shear in the tachocline or at the base of the convective zone may be the main cause of tidal dissipation.

Key words: convection – hydrodynamics – Sun: general – planets and satellites: dynamical evolution and stability – planet–star interactions – binaries: close.

1 INTRODUCTION

Tidal dissipation in stars and giant planets plays a very important role in shaping the orbits of binary systems. For early-type stars, which have a radiative envelope, tides are damped in the radiative surface layers. The theory has been very successful at explaining the circularization periods of these stars (Zahn 1977). For late-type stars and giant planets, dissipation in the convective regions is expected to be very important, although dissipation due to wave breaking in stably stratified layers may also play a role (Barker & Ogilvie 2010). In convective zones, the standard theory describes the tides as a mean flow that interacts with fluctuating convective eddies (Zahn 1966). The rate of energy transfer between the tides and the convective flow is given by the coupling between the Reynolds stress associated with the fluctuating velocities and the mean shear flow. In this approach, it is further argued that the fluctuations vary on a small enough spatial scale to justify the use of a diffusion approximation to evaluate the Reynolds stress, leading to the introduction of a ‘turbulent viscosity’ given by mixing length theory. In most cases of interest, the tidal periods are significantly smaller than the convective turnover time-scale in at least part of the envelope. In such a situation, convective eddies cannot transport and exchange momentum with their environment during a tidal period,

and dissipation is suppressed. Rather than motivate a revision of the basic structure of the model, this has been taken into account by incorporating a period-dependent term in the expression for the turbulent viscosity (Zahn 1966; Goldreich & Nicholson 1977). Tidal dissipation calculated this way is orders of magnitude too small to account for either the circularization period of late-type binaries, or the tidal dissipation factor of Jupiter and Saturn inferred from the orbital motion of their satellites. This is still the case even when the correction to the turbulent viscosity for large turnover time-scales is formally ignored, or when resonances with dynamical tides are included (Goodman & Oh 1997; Terquem et al. 1998; Ogilvie 2014, and references therein).

Numerical simulations have attempted to measure the turbulent viscosity and its period dependence in local models (Penev et al. 2009; Ogilvie & Lesur 2012; Duguid, Barker & Jones 2020), and the first global simulations have been published very recently (Vidal & Barker 2020a, b). Interestingly, the simulations (in the four more recent publications) show that the turbulent viscosity actually becomes negative at large forcing frequencies. This suggests that the standard picture of convective turbulence dissipating the tides is dubious when the period of the tides is smaller than the turnover time-scale, even though negative viscosities are only obtained for unrealistically low tidal periods (Duguid et al. 2020; Vidal & Barker 2020b).

In this paper, we revisit the interaction between tides and convection in this regime. In Section 2, we show that, when the time-scales can be well separated, traditional roles are reversed:

★ E-mail: caroline.terquem@physics.ox.ac.uk

the Reynolds decomposition yields energy equations in which the tides are the fluctuations, whereas convection is the mean flow. The spatial scales on which these flows vary is not relevant in identifying the fluctuations and the mean flow. In Section 3, assuming equilibrium tides, we give an expression for the rate D_R at which the Reynolds stress exchanges energy between the tides and the convective flow. Although the sign of D_R is not known, we make the strong assumption that energy is locally transferred from the tides to the convective flow ($D_R > 0$), and investigate whether such a coupling yields an energy dissipation at the level needed to account for observations. In Section 4, we give expressions for the total dissipation rate corresponding to both circular and eccentric orbits, and for the orbital decay, spin-up, and circularization time-scales. We apply those results in Section 5. We calculate the tidal dissipation Q factor for Jupiter and Saturn, the circularization periods of pre-main-sequence (PMS) and late-type binaries and evolution time-scales for hot Jupiters. Apart from the notable exception of the circularization periods of late-type binaries, all these results are in good quantitative agreement with observations. In Section 6, we discuss our results. We also review numerical simulations and observations of the Sun, which show that the interaction between convection and rotation leads to large-scale flows and structures that are quite different from the traditional picture, and may produce the convective velocity gradients required to make $D_R > 0$.

2 CONSERVATION OF ENERGY IN A CONVECTIVE FLOW SUBJECT TO A FAST VARYING TIDE

We consider a binary system made of two late-type stars that orbit each other with a period P_{orb} . The period of the tidal oscillations excited in each of the stars by their companion, which is $P = P_{\text{orb}}/2$ for non-rotating stars, is on the order of a few days for close binaries. We can estimate the convective turnover time-scale t_{conv} in the convective envelope of the stars by assuming that all the energy is transported by convection. The largest eddies cross the convective envelope on a time of order t_{conv} , transporting the kinetic energy of order $M_{\text{env}} V^2$, where V is the velocity of the eddies and M_{env} is the mass of the convective envelope. The luminosity of the star is therefore $L \sim M_{\text{env}} V^2 / t_{\text{conv}}$. To within a factor of order unity, $V \sim R / t_{\text{conv}}$, where R is the radius of the star. This yields $t_{\text{conv}} \sim 40$ d for the Sun, which is significantly larger than P . More precise solar models confirm that the convective turnover time-scale is larger than a few days in a large part of the envelope. This time-scale can be interpreted as the lifetime of the convective eddies. Therefore, the time-scale P on which the velocity of the fluid elements induced by tidal forcing varies is much smaller than the time-scale t_{conv} on which the velocity of the largest convective eddies induced by buoyancy varies.

2.1 Reynolds decomposition and exchange of energy between the tides and convection

We now consider a simplified model in which a flow is the superposition of two flows that vary with very different time-scales τ_1 and $\tau_2 \gg \tau_1$, and outline for clarity the derivation of the standard equations that govern the evolution of the kinetic energy of the two flows, as this is at the heart of the argument we present in this paper (see e.g. Tennekes & Lumley 1972 for details). Compressibility is not important for the argument, so we assume that the flow is incompressible (the analysis done in this section will be applied to equilibrium tides, which correspond to incompressible fluid motions). We use the Reynolds decomposition in which the total velocity \mathbf{u} is written as the sum of

the velocity \mathbf{V} of the slowly varying flow and that \mathbf{u}' of the rapidly varying flow:

$$\mathbf{u} = \mathbf{V} + \mathbf{u}', \quad (1)$$

where $\mathbf{V} = \langle \mathbf{u} \rangle$ and $\langle \mathbf{u}' \rangle = \mathbf{0}$, with the brackets denoting an average over a time T such that $\tau_1 \ll T \ll \tau_2$. A similar decomposition can be made for the pressure p and the viscous stress tensor σ_{ij} :

$$p = \Pi + p', \quad \sigma_{ij} = S_{ij} + \sigma'_{ij}, \quad (2)$$

where

$$\sigma_{ij} = \rho \nu \left(\frac{\partial u_i}{\partial x_j} + \frac{\partial u_j}{\partial x_i} \right), \quad (3)$$

with ν being the (molecular) kinematic viscosity, and $\Pi = \langle p \rangle$, $S_{ij} = \langle \sigma_{ij} \rangle$, $\langle p' \rangle = \langle \sigma'_{ij} \rangle = 0$. The indices i and j refer to Cartesian coordinates. Molecular viscosity is not important for the dissipation of tides, but we keep this term as it helps to interpret the energy conservation equations. Incompressibility implies

$$\nabla \cdot (\mathbf{V} + \mathbf{u}') = 0. \quad (4)$$

Taking a time average of this equation yields

$$\nabla \cdot \mathbf{V} = 0. \quad (5)$$

Subtracting from equation (4) then gives

$$\nabla \cdot \mathbf{u}' = 0, \quad (6)$$

which means that both the average flow and the fluctuations are incompressible. We also assume that ρ is constant with time and uniform. Although this model is of course not a realistic description of the convective flow in a star, it contains the key ingredients for the argument that is presented here.

The flow satisfies Navier–Stokes equation, which i -component is

$$\frac{\partial u_i}{\partial t} + (\mathbf{u} \cdot \nabla) u_i = -\frac{1}{\rho} \frac{\partial p}{\partial x_i} + \frac{1}{\rho} \frac{\partial \sigma_{ij}}{\partial x_j} + \frac{1}{\rho} f_i, \quad (7)$$

where \mathbf{f} includes all the forces per unit volume that act on the fluid, and we adopt the convention that repeated indices are summed over. Substituting the Reynolds decomposition above and averaging the equation over the time T yields

$$\frac{\partial V_i}{\partial t} + (\mathbf{V} \cdot \nabla) V_i + \langle (\mathbf{u}' \cdot \nabla) u'_i \rangle = -\frac{1}{\rho} \frac{\partial \Pi}{\partial x_i} + \frac{1}{\rho} \frac{\partial S_{ij}}{\partial x_j} + \frac{1}{\rho} \langle f_i \rangle \quad (8)$$

where we have used the fact that the time and space derivatives can be interchanged with the averages (for the time derivative, this is because $\tau_1 \ll T \ll \tau_2$).

The average kinetic energy per unit mass is

$$\left\langle \frac{1}{2} u_i u_i \right\rangle = \left\langle \frac{1}{2} (V_i + u'_i) (V_i + u'_i) \right\rangle = \frac{1}{2} (V_i V_i + \langle u'_i u'_i \rangle),$$

which is the sum of the kinetic energy of the mean flow and that of the fluctuations.

We obtain an energy conservation equation for the mean flow by multiplying equation (8) by V_i . Using equations (5) and (6) then yields

$$\begin{aligned} \frac{\partial}{\partial t} \left(\frac{V_i V_i}{2} \right) + V_j \frac{\partial}{\partial x_j} \left(\frac{V_i V_i}{2} \right) &= \frac{\partial}{\partial x_j} \left(-\frac{V_j \Pi}{\rho} + \nu V_i \frac{\partial V_i}{\partial x_j} - V_i \langle u'_i u'_j \rangle \right) \\ &\quad + \frac{1}{\rho} V_i \langle f_i \rangle - \nu \frac{\partial V_i}{\partial x_j} \frac{\partial V_i}{\partial x_j} + D_R, \end{aligned} \quad (9)$$

where we have defined

$$D_R \equiv \langle u'_i u'_j \rangle \frac{\partial V_i}{\partial x_j}. \quad (10)$$

This equation indicates that the Lagrangian derivative of the kinetic energy of the mean flow per unit mass (left-hand side) is equal to the divergence of a flux, which represents the work done by pressure forces, viscous and Reynolds stresses on the mean flow, plus the work done on the mean flow by the forces that act on the volume of the fluid, plus a term expressing dissipation of energy in the mean flow due to viscosity, plus the term D_R , which represents the rate at which energy is fed into or extracted from the mean flow by the Reynolds stress $R_{ij} = -\rho \langle u'_i u'_j \rangle$.

A similar conservation equation for the fluctuations can be obtained by multiplying equation (7) by u'_i . Substituting the Reynolds decomposition, averaging over time and using equations (5) and (6) then yields

$$\begin{aligned} & \frac{\partial}{\partial t} \left(\frac{\langle u'_i u'_i \rangle}{2} \right) + V_j \frac{\partial}{\partial x_j} \left(\frac{\langle u'_i u'_i \rangle}{2} \right) \\ &= \frac{\partial}{\partial x_j} \left(-\frac{\langle u'_j p' \rangle}{\rho} + \nu \left\langle u'_i \frac{\partial u'_i}{\partial x_j} \right\rangle - \frac{\langle u'_i u'_i u'_j \rangle}{2} \right) + \frac{1}{\rho} \langle u'_i f_i \rangle \\ & \quad - \nu \left\langle \frac{\partial u'_i}{\partial x_j} \frac{\partial u'_i}{\partial x_j} \right\rangle - D_R. \end{aligned} \quad (11)$$

Here again, this equation indicates that the Lagrangian derivative of the kinetic energy of the fluctuations per unit mass (left-hand side) is equal to the divergence of a flux, which represents the average of the work done by the fluctuating pressure forces, viscous and Reynolds stresses on the fluctuations, plus the work done on the fluctuations by the forces that act on the volume of the fluid, plus a term expressing dissipation of energy in the fluctuations due to viscosity, minus the same D_R term as in equation (9).

As can be seen from equations (9) and (11), D_R represents the rate of energy per unit mass that is exchanged between the mean flow and the fluctuations via the Reynolds stress: when $D_R < 0$, energy is transferred from the mean flow to the fluctuations whereas, when $D_R > 0$, energy is transferred from the fluctuations to the mean flow.

2.2 Comparison with previous work

All the studies that have been done to date on the interaction between tides and convective flows have relied on a description where the fluctuations are identified with the convective flow, whereas the mean flow is identified with the tidal oscillations. It is then assumed that energy is transferred from the tides to the convective eddies, in much the same way that energy is transferred from the mean shear to the turbulent eddies in a standard turbulent shear flow. This is described using a turbulent viscosity, which is assumed to be a valid concept because the mean flow is perceived to vary on large scales, whereas the fluctuations are viewed as varying on small scales.

In his pioneering study of tides in stars with convective envelopes, Zahn (1966) assumed that convection could be described using a turbulent viscosity, which yields a viscous force acting on tidal oscillations. He recognized that dissipation was reduced when the period P of the oscillations was smaller than the convective turnover time-scale t_{conv} , and proposed a reduction by a factor P/t_{conv} in this context. In Zahn (1989), he further commented that the concept of a turbulent viscosity relies on a diffusion approximation, only valid when the convective eddies vary on a spatial scale much smaller than that associated with the tides. In a seminal paper, Goldreich

& Soter (1966) derived constraints on tidal dissipation in planets in the Solar system based on the evolution of their satellites. They further estimated the amount of dissipation in Jupiter by assuming that damping of the tides occurred in a turbulent boundary layer at the bottom of the atmosphere, where a solid core is present. Later, Hubbard (1974) investigated tidal dissipation in Jupiter assuming the existence of a viscosity in the interior of the planet. He estimated its value using the constraints derived by Goldreich & Soter (1966), and concluded that the likely origin of this viscosity was turbulent convection. His calculation did not take into account a reduction of dissipation for $P/t_{\text{conv}} < 1$. Goldreich & Nicholson (1977) subsequently pointed out that Hubbard (1974) had overestimated tidal dissipation, and proposed a reduction of the turbulent viscosity by a factor $(P/t_{\text{conv}})^2$ in the regime $P/t_{\text{conv}} < 1$. Neither Hubbard (1974) nor Goldreich & Nicholson (1977) referred to Zahn (1966), which indicates that they were not aware of his earlier work. This may be because Zahn's 1966 papers were written in French. Following these earlier studies, there has been much discussion about the factor by which turbulent viscosity is reduced when $P/t_{\text{conv}} < 1$, but it has always been assumed that, in this regime, convection could still be described as a turbulent viscosity damping the tides. As already pointed out, this implicitly assumes that the spatial scales associated with convection are much smaller than that associated with the tides.

As we will see below, the assumption that the tides vary on a scale larger than the largest convective eddies is not always justified. But, even more importantly, equations (9) and (11) are obtained by identifying and separating the mean flow and the fluctuations based solely on the *time-scales* on which they vary, not on the spatial scales. Therefore, in the case of fast tides ($\tau_1 = P$) interacting with slowly varying convection ($\tau_2 = t_{\text{conv}}$), the fluctuations are the tidal oscillations and the mean shear flow is provided by the largest convective eddies. This implies that *the Reynolds stress $-\rho \langle u'_i u'_j \rangle$ is given by the correlations between the components of the velocity of the tides, not that of the convective velocity*. It is the coupling of this stress to the mean shear associated with the convective velocity that controls the exchange of energy between the tides and the convective flow.

As far as we are aware, the term D_R given by equation (10) has never been included in previous studies of tidal dissipation in convective bodies. This term, however, is present in the energy conservation equation for the fluctuations even when a linear analysis of the tides is carried out, as it comes from the $u'_j (\partial V_i / \partial x_j)$ term in Navier-Stokes equation. In Goodman & Oh (1997), it is eliminated on the assumption that it does not contribute to dissipation and, in Ogilvie & Lesur (2012) and Duguid et al. (2020), it cancels out for the particular form of the flow chosen to model the tides.

3 TRANSFER OF ENERGY BETWEEN THE TIDES AND THE LARGE CONVECTIVE EDDIES

In the case of a standard turbulent shear flow, the Reynolds stress is given by the correlations between the components of the turbulent velocity, and the coupling to the background mean shear determines how energy is exchanged. Because the length-scale of the turbulent eddies is small compared to the scale of the shear flow, eddies are stretched by the shear flow, and conservation of angular momentum then produces a correlation of the components of the turbulent velocity yielding $D_R < 0$ (see e.g. Tennekes & Lumley 1972). This corresponds to a transfer of energy from the mean flow to the largest turbulent eddies and the subsequent cascade results in a

small-scale viscous dissipation of the free energy present in the shear flow.

In the case of fast tides interacting with slowly varying convection, fluid elements oscillating because of the tidal forcing cannot be stretched by the mean flow associated with convection in the same way as described above, because the length-scale of the tides may be larger, sometimes even much larger, than that of the eddies and also because the tides are imposed by an external forcing. Therefore, in this context, there is no reason why energy would be transferred from the mean convective flow to the tides, which would correspond to $D_R < 0$. In addition, if D_R were negative, the amplitude of the tides would be increased by the interaction with convection, which in turn would increase the orbital eccentricity of the binary (see Goldreich & Soter 1966 for a physical explanation of how tidal interaction modifies the eccentricity of the orbit). Also, this would lead to a decrease of the orbital period when the rotational velocity of the body in which the tides are raised is larger than the orbital velocity of the companion. This would not be in agreement with observations, which indicate that tides are dissipated when interacting with a convective flow: this is evidenced by the circularization of late-type binaries and the orbital evolution of the satellites of Jupiter and Saturn. This implies that there is a net transfer of kinetic energy from the tides to the convective eddies, that is to say the integral of ρD_R , where ρ is the mass density, over the volume of the convective zone is positive. Equations (9) and (11) have been obtained by averaging the motion over a time T which is small compared to the time-scale $\tau_2 = t_{\text{conv}}$ over which the convective eddies vary, which amounts to considering they are ‘frozen’. Therefore, these equations cannot be used to understand how energy is transferred from the tides to the convective eddies. If fast tides always transfer kinetic energy to the largest convective eddies, there has to be some universal mechanism by which the flow re-arranges itself to make the integral of ρD_R positive. In the envelope of the Sun, convection interacting with rotation does not look like the standard picture of blobs going up and down. In particular, the Coriolis force inhibits radial downdrafts near the equator, and rotation produces prominent columnar structures, as expected from the Taylor–Proudman theorem (Featherstone & Miesch 2015). This will be discussed further in Section 6. Calculating D_R requires knowing the gradient of the convective velocity which, as of today, cannot be obtained even from state-of-the-art numerical simulations. Therefore, in order to progress, we have to make very crude assumptions and approximations. Thereafter, we will then assume that the gradient of the convective velocity is such that D_R is everywhere positive in convective regions. The idea is to investigate whether the maximum energy dissipation obtained in that ideal case would be at the level needed to explain the circularization period of late-type binaries and the tidal dissipation factor of Jupiter and Saturn. Note that, although this is a very strong assumption, it is similar to the assumption made in all previous studies that the turbulent Reynolds stress associated with convection couples positively to the gradient of the tidal velocities to extract energy from the tides.

We now evaluate the correlation of the components of the tidal velocity, $\langle u'_i u'_j \rangle$, assuming equilibrium tides (which satisfy the assumption of incompressible fluid motions made in the analysis of Section 2). The equilibrium tide approximation is actually rather poor in convective regions where the Brunt–Väisälä frequency is not very large compared to the tidal frequency, and this yields to an overestimate of tidal dissipation by a factor of a few for close binaries (Terquem et al. 1998; Barker 2020). It also does not apply in the thin non-adiabatic region near the surface of the convective envelope (Bunting, Papaloizou & Terquem 2019). However, given all the

uncertainties in estimating tidal dissipation here, the equilibrium tide approximation is sufficient. To zeroth order in eccentricity and for a non-rotating body, this gives $\mathbf{u}' = \partial \xi / \partial t$ with (e.g. Terquem et al. 1998):

$$\xi_r(r, \theta, \varphi, t) = f \xi_r(r) \times 3 \sin^2 \theta \cos(m\varphi - n\omega_{\text{orb}} t), \quad (12)$$

$$\xi_\theta(r, \theta, \varphi, t) = f \xi_h(r) \times 6 \sin \theta \cos \theta \cos(m\varphi - n\omega_{\text{orb}} t), \quad (13)$$

$$\xi_\varphi(r, \theta, \varphi, t) = -f \xi_h(r) \times 3m \sin \theta \sin(m\varphi - n\omega_{\text{orb}} t), \quad (14)$$

where

$$\xi_r(r) = r^2 \rho \left(\frac{dp}{dr} \right)^{-1}, \quad (15)$$

$$\xi_h(r) = \frac{1}{6r} \frac{d}{dr} [r^2 \xi_r(r)], \quad (16)$$

and $n = m = 2$. Here, p is the pressure, ω_{orb} is the orbital frequency and $f = -GM_p/(4a^3)$, with M_p being the mass of the companion that excites the tides, a being the binary separation and G being the gravitational constant. The frequency of the tidal oscillation is $\omega = n\omega_{\text{orb}}$, while the period is $P = P_{\text{orb}}/n$, with $P_{\text{orb}} = 2\pi/\omega_{\text{orb}}$ being the orbital period. Using the equation of hydrostatic equilibrium, equation (15) yields $\xi_r(r) = -r^4/[GM(r)]$, where $M(r)$ is the mass contained within the sphere of radius r . Therefore, if $M(r)$ varies slowly with radius, as in the convective envelope of the Sun for example, $\xi_h(r) \simeq \xi_r(r)$.

This equilibrium tide is the response of the star obtained ignoring convection and any other form of dissipation. To calculate tidal dissipation in a self-consistent way, we should in principle solve the full equations including convection, and this would in particular introduce a phase shift between the radial and horizontal parts of the tidal displacement. However, as dissipation is expected to be small (i.e. the energy dissipated during a tidal cycle is small compared to the energy contained in the tides), first-order perturbation theory can be used. This means that the tidal velocities can be calculated ignoring dissipation, which can then be estimated from these velocities. This is the approach used in Terquem et al. (1998).

The expressions above imply that $\langle u'_r u'_\varphi \rangle = \langle u'_\theta u'_\varphi \rangle = 0$ and, since $\xi_r(r)$ varies on a scale comparable to r , $|\langle u_\theta^2 \rangle| \sim |\langle u_\varphi^2 \rangle| \sim |\langle u_r^2 \rangle| \sim |\langle u'_r u'_\theta \rangle| \sim u'^2$, where u' is the characteristic value of the tidal velocity. Therefore, from equation (A6), which gives D_R in spherical coordinates, we obtain

$$D_R \sim u'^2 \frac{V}{H_c}, \quad (17)$$

where V is the characteristic value of the convective velocity and H_c is the scale over which it varies. In standard studies of tides interacting with convection, it is assumed that the fluctuations are associated with the convective flow whereas the mean flow is the tidal oscillation. In this picture, dissipation by large eddies, with a long turnover time-scale, is suppressed, which is accounted for by adding a period-dependent term to the dissipation rate per unit mass, which is then given by

$$D_R^{\text{st}} = \frac{\langle V_i V_j \rangle}{1 + (t_{\text{conv}}/P)^s} \frac{\partial u'_i}{\partial x_j}, \quad (18)$$

where the superscript ‘st’ indicates that this dissipation rate corresponds to the standard approach. The value of $s = 1$ was originally proposed by Zahn (1966), but it was later argued by Goldreich & Nicholson (1977) that $s = 2$ should be used instead (see Goodman & Oh 1997 for a clear presentation of the arguments). Mixing length

theory is then used to calculate the Reynolds stress, which gives

$$|\langle V_i V_j \rangle| \sim \frac{v_t u'}{r}, \quad (19)$$

where $v_t \sim H_c V$ is the turbulent viscosity. The new dissipation rate we propose can be compared to the standard value:

$$\frac{D_R}{D_R^{\text{st}}} \sim \left(\frac{r}{H_c}\right)^2 \left[1 + \left(\frac{t_{\text{conv}}}{P}\right)^s\right]. \quad (20)$$

If $r/H_c \gg 1$ and/or $t_{\text{conv}} \gg P$, then $D_R \gg D_R^{\text{st}}$.

4 TOTAL DISSIPATION RATE IN STARS AND GIANT PLANETS AND EVOLUTION TIME-SCALES

The dissipation rate per unit mass in spherical coordinates is given by equation (A6). This equation shows that, in addition to $\langle u'_r u'_\theta \rangle$, the quantities $\langle u_r'^2 \rangle$, $\langle u_\theta'^2 \rangle$, and $\langle u_\phi'^2 \rangle$ may contribute to D_R . The corresponding terms in D_R would add up to zero if the tides were isotropic and convection incompressible. Although we have assumed in the analysis above that convection was incompressible, it is not the case in reality, and as all these terms may contribute we will retain them. Of course the analysis is not consistent, since extra terms would have to be included in the energy conservation equation for compressible convection. However, our conclusions do not depend on whether we include $\langle u_r'^2 \rangle$, $\langle u_\theta'^2 \rangle$, and $\langle u_\phi'^2 \rangle$ or not, as we will justify below. Equation (A6) shows that $\langle u_r'^2 \rangle$ couples to V/H_c , whereas $\langle u_\theta'^2 \rangle$ and $\langle u_\phi'^2 \rangle$ couple to V/r . For $\langle u'_r u'_\theta \rangle$, the coupling is to both V/H_c and V/r , with the dominant term being that associated with V/H_c (as will be seen below, in the parts of the envelopes that contribute most to dissipation, $H_c < r$). The dominant component of the convective velocity is usually taken to be in the r -direction, but as here we investigate the maximum dissipation rate that could be obtained, we allow for the possibility that horizontal components may play a role as well.

Therefore, we approximate D_R as

$$D_R = (|\langle u'_r u'_\theta \rangle| + |\langle u_r'^2 \rangle|) \frac{V}{H_c} + (|\langle u_\theta'^2 \rangle| + |\langle u_\phi'^2 \rangle|) \frac{V}{r}, \quad (21)$$

where we have assumed that D_R is positive, as discussed above.

If the body in which the tides are raised rotates synchronously with the orbit, the companion does not exert a torque on the tides. In that case, if the orbit is circular, the semimajor axis stays fixed. However, if the orbit is eccentric, although there is no net torque associated with the tides, there is still dissipation of energy. This leads to a change of semimajor axis, which has to be accompanied by a change of eccentricity e to keep the orbital angular momentum constant. For the parameters of interest here, e always decreases (Goldreich & Soter 1966).

Therefore, energy dissipation in a synchronously rotating body requires the perturbing potential to be expanded to non-zero orders in e . Such an expansion is also needed to calculate the circularization time-scale, whether the body is synchronous or not, as both zeroth- and first-order terms in e in the expansion of the potential contribute to this time-scale at the same order (e.g. Ogilvie 2014). An expansion to first order in e is sufficient, as higher order terms lead to short time-scales and therefore a rapid decrease of e . Most of the circularization process is therefore dominated by the stages where e is small (Hut 1981; Leconte et al. 2010). We now calculate the total dissipation rate for both circular and eccentric orbits, in the limit of small e .

4.1 Dissipation rate for a circular orbit

The total rate of energy dissipation in the convective envelope is

$$\left(\frac{dE}{dt}\right)_c = 2 \int_{(t_{\text{conv}} > \frac{P_{\text{orb}}}{n})} \int_0^{\pi/2} \rho D_R \times 2\pi r^2 \sin \theta d\theta dr, \quad (22)$$

where the subscript ‘c’ indicates that the calculation applies to a circular orbit. Using equations (21), this yields

$$\left(\frac{dE}{dt}\right)_c = \frac{6}{5} \pi n^2 \omega_{\text{orb}}^2 f^2 I_1(\omega_{\text{orb}}, m, n), \quad (23)$$

with

$$I_1(\omega_{\text{orb}}, m, n) = \int_{(t_{\text{conv}} > P_{\text{orb}}/n)} dr \rho(r) \times \left\{ \left[r \xi_r(r) \frac{d}{dr} (r^2 \xi_r(r)) + \alpha_m r^2 \xi_r^2(r) \right] \frac{V(r)}{H_c(r)} + \frac{\beta_m + 5m^2}{18} \left[\frac{d}{dr} (r^2 \xi_r(r)) \right]^2 \frac{V(r)}{r} \right\}. \quad (24)$$

where $\alpha_m=8$ and $\beta_m=4$ for $m=2$ (which applies to the circular orbit considered here), and $\alpha_m=12$ and $\beta_m=36$ for $m=0$ (which will be considered below). Note that I_1 may depend on ω_{orb} and n , as the domain of integration covers the region where $t_{\text{conv}} > P = P_{\text{orb}}/n$. In principle, we should add the contribution arising from D_R^{st} over the domain where $t_{\text{conv}} < P$. However, this is very small compared to the integral above, as will be justified later, so it can be neglected.

For a binary system where a body of mass M_p raises tides on a body of mass M_c , we can make the scaling of dE/dt with ω_{orb} and M_p clear by using $f = -M_p \omega_{\text{orb}}^2 / [4(M_c + M_p)]$. This yields

$$\left(\frac{dE}{dt}\right)_c = \frac{3n^2}{40} \pi \left(\frac{M_p}{M_c + M_p}\right)^2 \omega_{\text{orb}}^6 I_1(\omega_{\text{orb}}, m, n). \quad (25)$$

For a fixed n , if ω_{orb} increases, P decreases and therefore I_1 may increase (it happens if $t_{\text{conv}} > P$ only in part of the envelope). This implies that $(dE/dt)_c \propto \omega_{\text{orb}}^q$ with $q \geq 6$. For comparison, Terquem et al. (1998) obtained $(dE/dt)_c \propto \omega_{\text{orb}}^5$ using the standard model with turbulent viscosity.

So far, we have considered a non-rotating body. Calculating the response of a rotating body to a tidal perturbing potential is very complicated and beyond the scope of this paper. We can however make an argument to estimate how the rate of energy dissipation calculated above would be modified if the body rotated. In the simplest approximation where the body rotates rigidly with uniform angular velocity Ω , the tides retain the same radial structure but each component rotates at a velocity $n\omega_{\text{orb}} - m\Omega$ in the frame of the fluid (where for a circular orbit, $n = m = 2$). A standard approach would be to use the above derivation of dE/dt and shift the velocity of the tide accordingly (as done in Savonije & Papaloizou 1984). However, what matters in calculating the dissipation rate D_R in equation (21) is not the velocity of the tide *relative* to the equilibrium fluid in the body, but the velocity of the tide and that of the convective flow in an inertial frame. This suggests that the calculation of D_R is roughly the same whether the body rotates or not. However, the integral I_1 is calculated over the domain where t_{conv} is larger than the period of the tide, and this does involve the frequency of the tide *relative* to the fluid in the body. This suggests that the energy dissipation rate when the body rotates is still given by equation (23), but with the appropriate modification for the domain of integration of I_1 .

4.2 Dissipation rate for an eccentric orbit

We now calculate the energy dissipation rate in the limit of small eccentricity following the method presented in Savonije & Papaloizou (1983). To first order in e , and assuming a non-rotating body, the perturbing potential can be written as

$$\Phi_p = fr^2 [\Phi_{2,2} + e(\Phi_{0,1} + \Phi_{2,1} + \Phi_{2,3})], \quad (26)$$

where the subscripts indicate the values of m, n . We have (Savonije & Papaloizou 1983; Ogilvie 2014)

$$\Phi_{2,2} = 3 \sin^2 \theta \cos(2\varphi - 2\omega_{\text{orb}} t), \quad (27)$$

$$\Phi_{0,1} = 3(3 \cos^2 \theta - 1) \cos(\omega_{\text{orb}} t), \quad (28)$$

$$\Phi_{2,1} = \frac{3}{2} \sin^2 \theta \cos(2\varphi - \omega_{\text{orb}} t), \quad (29)$$

$$\Phi_{2,3} = -\frac{21}{2} \sin^2 \theta \cos(2\varphi - 3\omega_{\text{orb}} t). \quad (30)$$

The tidal displacement corresponding to each component can be written as in equations (12)–(14) but with the appropriate angular and time dependence [which, for ξ_θ and ξ_φ , are obtained by applying $\partial/\partial\theta$ and $\partial/(\sin\theta\partial\varphi)$, respectively, to the angular and time dependence of ξ_r]. It is straightforward to show that the terms $\Phi_{2,1}$ and $\Phi_{2,3}$ contribute an energy dissipation rate given by equation (23) with the appropriate value of n , but multiplied by $e^2/4$ and $49e^2/4$, respectively. For $\Phi_{0,1}$, the integral over θ in equation (22) has to be re-calculated, and this yields the same energy dissipation as given by equation (23) but with the appropriate values of α_m and β_m and $n = 1$, and multiplied by e^2 . Therefore, the total energy dissipation rate is

$$\left(\frac{dE}{dt}\right)_e = \frac{6}{5} \pi \omega_{\text{orb}}^2 f^2 \left\{ 4I_1(\omega_{\text{orb}}, 2, 2) + e^2 \left[\frac{1}{4} I_1(\omega_{\text{orb}}, 2, 1) + \frac{441}{4} I_1(\omega_{\text{orb}}, 2, 3) + I_1(\omega_{\text{orb}}, 0, 1) \right] \right\}, \quad (31)$$

where the terms in braces correspond, in the order in which they appear, to the contributions from $\Phi_{2,2}$, $\Phi_{2,1}$, $\Phi_{2,3}$, and $\Phi_{0,1}$, respectively. The subscript ‘e’ indicates that the calculation applies to an eccentric orbit.

In some cases, the body is spun up and becomes synchronous before circularization is achieved. As mentioned above, when the body rotates, we expect the energy dissipation rate to be given by the same expression as for a non-rotating body, but with the domain of integration of I_1 to include the region where t_{conv} is larger than the period of the tide relative to that of the fluid. When the body is synchronized, this amounts to replacing $I_1(\omega_{\text{orb}}, m, n)$ in equation (31) by $I_1(\omega_{\text{orb}}, m, |n - m|)$ for the term contributed by $\Phi_{m,n}$. In addition, the term due to $\Phi_{2,2}$ has to be removed as a circular orbit does not contribute to energy dissipation in that case. We then obtain the following estimate for the rate of energy dissipation in a synchronized body:

$$\left(\frac{dE}{dt}\right)_{e,\text{sync}} = \frac{6}{5} \pi \omega_{\text{orb}}^2 f^2 e^2 \left[\frac{1}{4} I_1(\omega_{\text{orb}}, 2, 1) + \frac{441}{4} I_1(\omega_{\text{orb}}, 2, 1) + I_1(\omega_{\text{orb}}, 0, 1) \right], \quad (32)$$

where the terms in braces correspond, in the order in which they appear, to the contributions from $\Phi_{2,1}$, $\Phi_{2,3}$, and $\Phi_{0,1}$, respectively. The subscript ‘e, sync’ indicates that the calculation applies to an eccentric orbit and a synchronous body. This can be written more

simply as

$$\left(\frac{dE}{dt}\right)_{e,\text{sync}} = \frac{3\pi}{40} \left(\frac{M_p}{M_c + M_p}\right)^2 \omega_{\text{orb}}^6 e^2 \times \left[\frac{442}{4} I_1(\omega_{\text{orb}}, 2, 1) + I_1(\omega_{\text{orb}}, 0, 1) \right]. \quad (33)$$

4.3 Evolution time-scales

4.3.1 Orbital decay

The energy that is dissipated leads to a decrease of the orbital energy $E_{\text{orb}} = -GM_c M_p / (2a)$, such that $dE_{\text{orb}}/dt = -dE/dt$, and therefore to a decrease of the binary separation. The characteristic orbital decay time-scale is given by

$$t_{\text{orb}} \equiv -a \left(\frac{da}{dt}\right)^{-1} = \frac{M_c M_p}{M_c + M_p} \frac{\omega_{\text{orb}}^2 a^2}{2(dE/dt)}. \quad (34)$$

If the body is synchronized, dE/dt is given by equation (33). As $(dE/dt)_{e,\text{sync}} \propto e^2$, the time-scale is very long for small eccentricities. If the body is not synchronized, the dominant contribution to the rate of energy dissipation comes from $\Phi_{2,2}$ for small eccentricities, and therefore $dE/dt = (dE/dt)_e$ is given by equation (23).

4.3.2 Spin-up

When the body of mass M_c is non-rotating (or rotating with a period longer than the orbital period), the companion exerts a positive torque Γ on the tides which corresponds to a decrease of the orbital angular momentum. An equal and opposite torque is exerted on the body of mass M_c , which angular velocity Ω therefore increases as $I(d\Omega/dt) = \Gamma$, where I is the moment of inertia of the body. Assuming a circular orbit, we have $\Gamma = (dE/dt)_e/\omega_{\text{orb}}$, which yields the spin-up (or synchronization) time-scale:

$$t_{\text{sp}} \equiv -(\Omega - \omega_{\text{orb}}) \left(\frac{d\Omega}{dt}\right)^{-1} \simeq \frac{I \omega_{\text{orb}}^2}{(dE/dt)_e}, \quad (35)$$

where we have used $\Omega \ll \omega_{\text{orb}}$, as these are the values of Ω which contribute most to t_{sp} .

4.3.3 Circularization

The rate of change of eccentricity is obtained by writing the rate of change of orbital angular momentum L_{orb} , where

$$L_{\text{orb}} = \frac{M_c M_p}{M_c + M_p} [G(M_c + M_p) a (1 - e^2)]^{1/2}. \quad (36)$$

As mentioned above, to calculate the circularization time-scale, we need to expand the perturbing potential to first order in e . For each of the components $\Phi_{m,n}$ of the potential given by equations (27)–(30), we calculate dL_{orb}/dt and express da/dt as a function of dE/dt . We then use the following relation (e.g. Witte & Savonije 1999):

$$n \omega_{\text{orb}} \frac{dL_{\text{orb}}}{dt} = m \frac{dE_{\text{orb}}}{dt} = -m \frac{dE}{dt}, \quad (37)$$

to obtain

$$\frac{M_p M_c}{M_p + M_c} \frac{\omega_{\text{orb}}^2 a^2 e^2}{1 - e^2} t_{\text{circ}}^{-1} = \left(1 - \frac{1}{\sqrt{1 - e^2}} \frac{m}{n}\right) \frac{dE}{dt}, \quad (38)$$

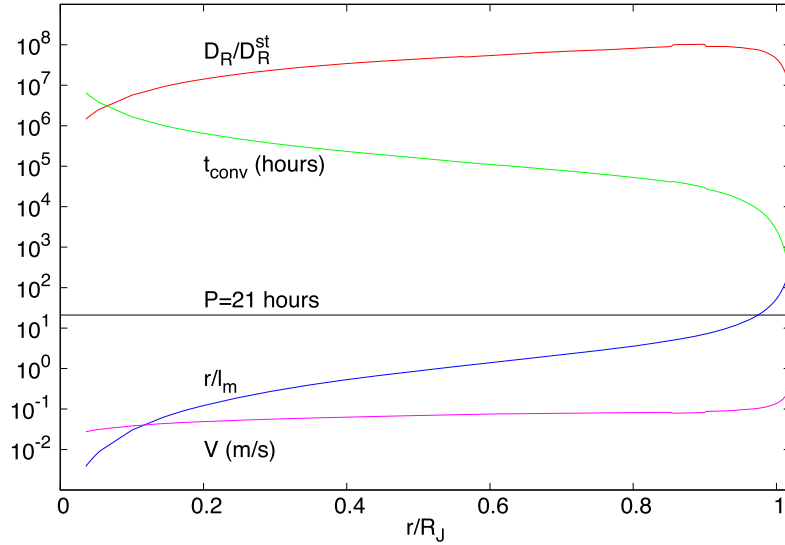


Figure 1. Atmosphere of Jupiter. Shown are r/l_m with $l_m = 2H_p$ (blue curve), the convective time-scale t_{conv} in hours (green curve), the convective velocity V in m s^{-1} (magenta curve), and D_R/D_R^{st} for $P = 21$ h (red curve) versus r/R_J , where R_J is Jupiter radius, using a vertical logarithmic scale and for a model provided by I. Baraffe. The horizontal line shows $P = 21$ h for comparison with t_{conv} .

where the circularization time-scale is defined as:

$$t_{\text{circ}} = -e \left(\frac{de}{dt} \right)^{-1}. \quad (39)$$

Using the values of dE/dt contributed by each component of the potential, as written in equation (31), we calculate t_{circ}^{-1} to zeroth order in e for each of these components, and add all the contributions to obtain t_{circ}^{-1} produced by the full potential. This yields

$$\begin{aligned} (t_{\text{circ}}^{\text{nr}})^{-1} = & \frac{3\pi}{10} \frac{M_p}{M_c + M_p} \frac{\omega_{\text{orb}}^4}{M_c a^2} \left[-\frac{1}{2} I_1(\omega_{\text{orb}}, 2, 2) \right. \\ & - \frac{1}{16} I_1(\omega_{\text{orb}}, 2, 1) + \frac{147}{16} I_1(\omega_{\text{orb}}, 2, 3) \\ & \left. + \frac{1}{4} I_1(\omega_{\text{orb}}, 0, 1) \right]. \end{aligned} \quad (40)$$

The terms in brackets correspond, in the order in which they appear, to the contributions from $\Phi_{2,2}$, $\Phi_{2,1}$, $\Phi_{2,3}$, and $\Phi_{0,1}$. The superscript ‘nr’ indicates that the calculation applies to a non-rotating body.

If the body of mass M_c rotates synchronously, the argument developed above suggests that the circularization time-scale can be written in the same way as for a non-rotating star, but with $I_1(\omega_{\text{orb}}, m, n)$ in equation (40) being replaced by $I_1(\omega_{\text{orb}}, m, |n - m|)$ for the term contributed by $\Phi_{m,n}$. Also, the term contributed by $\Phi_{2,2}$ should be removed for synchronous rotation. We then obtain the following estimate for the circularization time-scale:

$$\begin{aligned} (t_{\text{circ}}^{\text{sync}})^{-1} = & \frac{3\pi}{10} \frac{M_p}{M_c + M_p} \frac{\omega_{\text{orb}}^4}{M_c a^2} \\ & \times \left[\frac{73}{8} I_1(\omega_{\text{orb}}, 2, 1) + \frac{1}{4} I_1(\omega_{\text{orb}}, 0, 1) \right]. \end{aligned} \quad (41)$$

The superscript ‘sync’ indicates that the calculation applies to a synchronous body.

5 APPLICATIONS

We now apply these results to Jupiter, Saturn, PMS, and late-type binaries and systems with a star and a hot Jupiter.

5.1 Jupiter’s tidal dissipation factor

In this section, we evaluate the rate at which the energy of the tides raised by Io in Jupiter dissipates. This corresponds to $P_{\text{orb}} = 42.5$ h and $M_p = 8.93 \times 10^{22}$ kg (Io’s mass). Jupiter’s rotational period is 9.9 h, which is short compared to the orbital period, so that in principle the tides should be calculated taking into account rotation. However, it has been found that Jupiter rotates as a rigid body, with differential rotation being limited to the upper 3000 km, that is to say about 4 per cent of its atmosphere (Guillot et al. 2018), and the tidal response taking into account solid body rotation is very well approximated by the equilibrium tide (Ioannou & Lindzen 1993). Interestingly, it has been found that Io is moving towards Jupiter (Lainey et al. 2009). Tidal dissipation in Jupiter increases Io’s angular momentum and hence its orbital energy, since Jupiter’s rotational velocity is larger than Io’s orbital velocity. However, the resonant interaction with the other Galilean satellites induces an orbital eccentricity that leads to tidal dissipation in Io itself (there would be no dissipation if the orbit were circular, as Io rotates synchronously with the orbital motion), decreasing its orbital energy. The resonant interaction also directly decreases the orbital energy, and these losses are larger than the gain from the exchange with Jupiter’s rotation.

To calculate the rate of energy dissipation, we approximate the scale H_c over which the convective velocity varies by the mixing length l_m , and use the standard approximation $l_m = \alpha H_p$, where $\alpha = 2$ and H_p is the pressure scale height. Fig. 1 shows the convective time-scale t_{conv} , the convective velocity V , r/l_m , and D_R/D_R^{st} for $P = 21$ h in the atmosphere of Jupiter, for a model provided by I. Baraffe (and described in Baraffe, Chabrier & Barman 2008). The model gives H_p and the convective velocity V , calculated with the mixing length approximation, and we compute $t_{\text{conv}} = l_m/V$. This is not expected to be valid where $H_p > r$, which happens in the deep

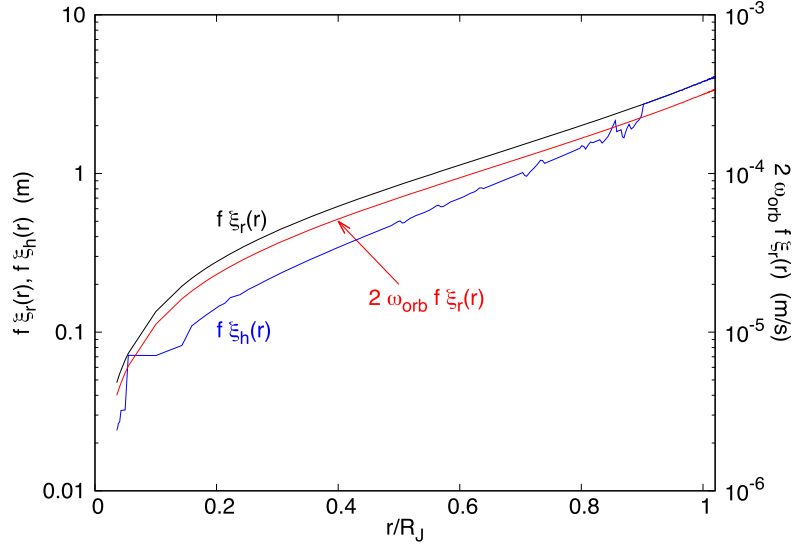


Figure 2. Equilibrium tide raised by Io in the atmosphere of Jupiter. Shown are $f\xi_r(r)$ and $f\xi_h(r)$ in m (black and blue curves, respectively, and left y-axis) and the radial part of u'_r , which is $2\omega_{\text{orb}}f\xi_r(r)$, in m s^{-1} (red curve, right y-axis) versus r/R_J using vertical logarithmic scales. As the data from Jupiter's model are noisy above $0.9R_J$, we set $\xi_h(r) = \xi_r(r)$ there, which is a good approximation for the equilibrium tide.

interior of Jupiter below $0.4R_J$, where R_J is Jupiter radius, as mixing length theory does not hold in this regime. However, as we will see below, the parts of the envelope below $0.4R_J$ do not contribute significantly to tidal dissipation.

Fig. 2 shows $f\xi_r(r)$ and $f\xi_h(r)$, and the radial part of u'_r , which is $2\omega_{\text{orb}}f\xi_r(r)$, corresponding to the equilibrium tides given by equations (15) and (16), in the atmosphere of Jupiter. As the data from Jupiter's model are noisy above $0.9R_J$, we set $\xi_h(r) = \xi_r(r)$ there, which is a good approximation for the equilibrium tides when the interior mass is almost constant.

The effective tidal dissipation factor is defined as (Goldreich & Soter 1966)

$$Q = \frac{2\pi E}{\Delta E}, \quad (42)$$

where ΔE is the energy lost by the tides during one tidal period, and E is the energy stored in the tides themselves. As there is equipartition between kinetic and potential energy, $E = 2E_K$, where E_K is the kinetic energy:

$$E_K = \iiint \frac{1}{2} \rho u^2 r^2 \sin \theta dr d\theta d\varphi, \quad (43)$$

where the integral is over the whole volume of Jupiter's atmosphere. Using $\mathbf{u}' = \partial \xi / \partial t$, with ξ given by equations (12)–(14), yields

$$E_K = \frac{24}{5} \pi n^2 \omega_{\text{orb}}^2 f^2 I_2, \quad (44)$$

where:

$$I_2 = \int_{R_i}^{R_J} \rho r^2 \left\{ \xi_r^2(r) + \frac{1}{6r^2} \left[\frac{d}{dr} (r^2 \xi_r(r)) \right]^2 \right\} dr, \quad (45)$$

with R_i being the inner radius of Jupiter's atmosphere.

We now calculate $\Delta E = (dE/dt)_c P$. We have argued in Section 4.1 that, when the body rotates rigidly, dE/dt is still given by equation (23), but with the appropriate modification for the domain of integration of I_1 . As t_{conv} in Jupiter's atmosphere is everywhere much larger than the period of the tides relative to that of the fluid, I_1 is calculated by integrating over the whole atmosphere whether rotation

is taken into account or not. Therefore, rotation does not make a difference, and $(dE/dt)_c$ is given by equation (23). This yields

$$Q = 16\omega_{\text{orb}} \frac{I_2}{I_1}, \quad (46)$$

where I_1 is given by equation (24). Since $t_{\text{conv}} \gg P$ everywhere in the atmosphere for all the periods involving Jupiter's satellites, both I_1 and I_2 are independent of ω_{orb} and $Q \propto \omega_{\text{orb}}$. For the orbital decay time-scale, equations (34) and (25) yield $t_{\text{orb}} \propto \omega_{\text{orb}}^{-16/3}$.

For comparison, we see from equations (18) and (19) that standard mixing length theory gives $dE/dt \sim u'^2 \omega_{\text{orb}}^s$, where $s = 1$ or 2 allows for suppression of dissipation at high frequency, and $E = 2E_K \sim u'^2$. Therefore, equation (42) yields $Q \propto \omega_{\text{orb}}^{s+1}$ when mixing length theory is used. Note that, in this context, a different scaling $Q \propto \omega_{\text{orb}}^{s-1}$ was reported by Ogilvie (2014), based on the energy dissipation rate calculated by Zahn (1977, 1989). The discrepancy arises from the fact that Zahn, following Darwin (1879), assumed that dissipation yielded a phase shift between the equilibrium tide and the tidal potential given by $\omega/(t_{\text{conv}}\omega_{\text{dyn}}^2)$, where $\omega_{\text{dyn}} = (GM/R^3)^{1/2}$ is the dynamical frequency of the body in which the tides are raised, with M and R being its mass and radius, respectively. Such an assumption has not been used here, where we calculate the energy dissipation rate directly from equation (22) instead, replacing D_R by D_R^{st} when using mixing length theory.

For the orbital frequency of Io, we obtain $E_K = 2.0 \times 10^{27}$ erg, $(dE/dt)_c = 2.6 \times 10^{19}$ erg s^{-1} , and $Q = 1.3 \times 10^4$. This is close to the value of 3.56×10^4 derived by Lainey et al. (2009) based on the orbital motion of the Galilean satellites. As evidenced by the fact that Io is moving towards Jupiter, the orbital evolution of the Galilean satellites is dominated by the resonant interaction, and therefore the orbital evolution time-scales cannot be calculated from equation (34).

The upper part of Jupiter's atmosphere contributes significantly to Q : calculating $(dE/dt)_c$ by including only the region below $0.9R_J$ yields $Q = 5 \times 10^4$, whereas including only the region above $0.9R_J$ yields $Q = 2.7 \times 10^4$. This is because both $V/H_c = t_{\text{conv}}^{-1}$ and the amplitude of the tides in equation (24) increase towards the surface. The convective velocities at the surface of Jupiter may

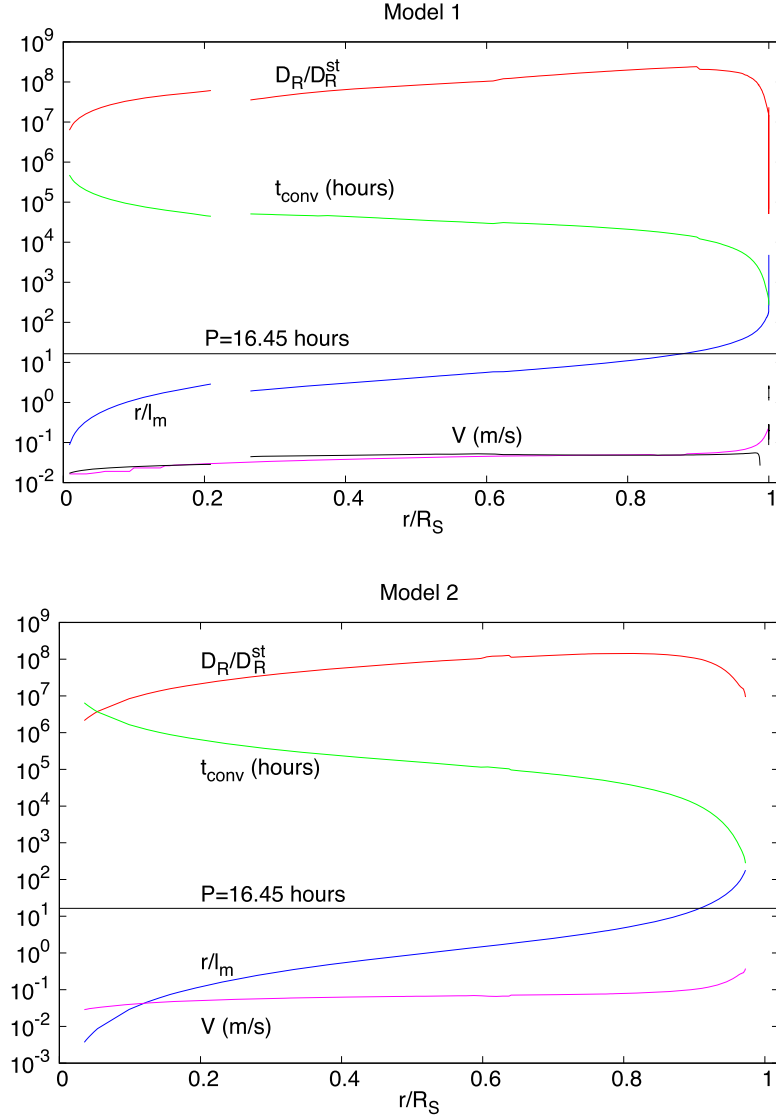


Figure 3. Atmosphere of Saturn. *Model 1* (upper plot): The black and magenta curves show V_{Sat} and $0.6V_{\text{Jup}}$, respectively, in m s^{-1} , versus r/R_S , where R_S is Saturn radius. We adopt $V = V_{\text{Sat}}$ below $0.9R_S$ and $V = 0.6V_{\text{Jup}}$ above $0.9R_S$. Also shown are r/l_m with $l_m = 0.5H_P$ (blue curve), the convective time-scale t_{conv} in hours (green curve) and D_R/D_R^{st} for $P = 16.45$ h (red curve) versus r/R_S . The vertical scale is logarithmic. The model is provided by R. Helled and A. Vazan. The curves are interrupted in the regions that are stable against convection. The horizontal line shows $P = 16.45$ h for comparison with t_{conv} . *Model 2* (lower plot): Same as upper plot but for a model provided by I. Baraffe. The magenta curve shows the convective velocity V that is an output of the model and for this model $l_m = 2H_P$.

not be well approximated by the mixing length theory, but even if V/H_c were smaller there we would still obtain Q of the order of a few 10^4 .

We can write an approximate expression for Q by noting that the tides enter the expressions for $(dE/dt)_c$ and E_K in a similar way. Using $V/H_c = t_{\text{conv}}^{-1}$ in equation (24), we can then approximate equation (42) by

$$Q \sim n\omega_{\text{orb}} \frac{\int_{R_i}^{R_j} \rho r^2 dr}{\int_{R_i}^{R_j} t_{\text{conv}}^{-1} \rho r^2 dr}. \quad (47)$$

This yields $Q = 1.6 \times 10^4$, very close to the value obtained with equation (42). Although ρ decreases towards the surface, t_{conv} decreases faster (while staying larger than the tidal period), so that the outer regions contribute most to Q . The fact that Q is well

approximated by the expression above confirms that our results do not depend on the details of the components of the stress tensor we include in the calculation, as discussed in Section 4.

5.2 Saturn's tidal dissipation factor

We now calculate the rate at which the energy of the tides raised by Enceladus in Saturn dissipate. This corresponds to $P_{\text{orb}} = 32.9$ h and $M_p = 1.08 \times 10^{20}$ kg. Saturn's rotational period is 10.6 h but, as for Jupiter, rotation can be neglected for calculating the tidal dissipation factor.

As Saturn's models have been subject to recent developments, we use two different models, one provided by R. Helled and A. Vazan (model 1, Vazan et al. 2016) and one provided by I. Baraffe (model 2, Baraffe et al. 2008).

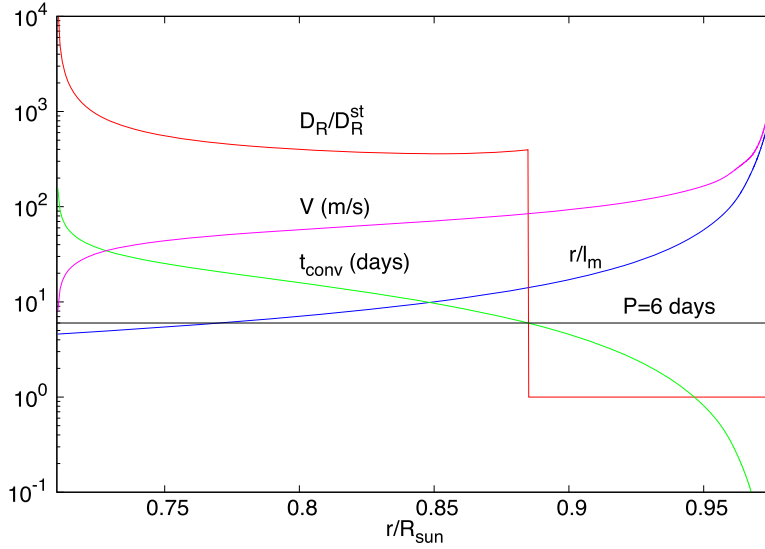


Figure 4. Convective envelope of the Sun. Shown are r/l_m with $l_m = 2H_P$ (blue curve), the convective time-scale t_{conv} in days (green curve), the convective velocity V in m s^{-1} (magenta curve) and D_R/D_R^{st} for $P = 6$ d (red curve) versus r/R_\odot using a vertical logarithmic scale and for a $1 M_\odot$ MESA model. The horizontal line shows $P = 6$ d for comparison with t_{conv} , and we set $D_R/D_R^{\text{st}} = 1$ where $t_{\text{conv}} < P$.

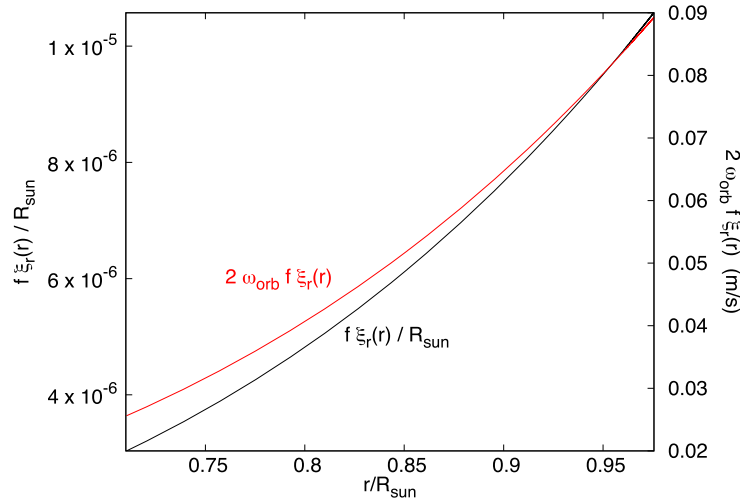


Figure 5. Equilibrium tide raised in the convective envelope of the Sun by a $1 M_\odot$ mass star for an orbital period of 12 d. Shown are $f_{\xi_r}(r)/R_\odot$ in m (black curve, left y-axis) and the radial part of u'_r , which is $2\omega_{\text{orb}}f_{\xi_r}(r)$, in m s^{-1} (red curve, right y-axis) versus r/R_\odot . In the convective envelope of the Sun, $\xi_h(r) \simeq \xi_r(r)$.

Model 1 supplies the convective velocity V_{Sat} , but it is not well resolved near the surface. However, we find that V_{Sat} is very close to $0.6V_{\text{Jup}}$ in the bulk of the atmosphere, where V_{Jup} is the convective velocity output by the model of Jupiter described above. Therefore, for Saturn, we adopt the convective velocity $V = V_{\text{Sat}}$ below $0.9R_S$ and $V = 0.6V_{\text{Jup}}$ above $0.9R_S$, where R_S is Saturn radius. As for Jupiter, we take the scale over which the convective velocity varies to be the mixing length $l_m = \alpha H_P$. However, it has been argued that, in planetary interiors, α may be smaller than the value of 2 commonly used in stellar physics (Leconte & Chabrier 2012), and V_{Sat} in model 1 was calculated using $\alpha = 0.5$ (Vazan et al. 2016). Therefore, we adopt $l_m = 0.5H_P$.

Model 2 supplies H_P and V , and we compute $t_{\text{conv}} = l_m/V$ with $l_m = 2H_P$, i.e. $\alpha = 2$, as this is the value used to calculate V in this model.

Fig. 3 shows V_{Sat} , $0.6V_{\text{Jup}}$, r/l_m with $l_m = 0.5H_P$, $t_{\text{conv}} = l_m/V$, and D_R/D_R^{st} for $P = 16.45$ h for model 1, and V , r/l_m with $l_m = 2H_P$, $t_{\text{conv}} = l_m/V$ and D_R/D_R^{st} for model 2. Note that model 1 has regions that are stable against convection (Leconte & Chabrier 2012, 2013; Vazan et al. 2016).

Using astrometric observations spanning more than a century together with Cassini data, Lainey et al. (2017) have recently determined the effective tidal dissipation factor Q for Saturn interacting with its moons Enceladus, Tethys, Dione, and Rhea, which have orbital periods of 1.37, 1.89, 2.74, and 4.52, d, respectively. Using equation (42) and model 1, we find $Q_{\text{Encel}} = 4.5 \times 10^3$ for Saturn interacting with Enceladus. This is in very good agreement with the value published by Lainey et al. (2017), which is 2.45×10^3 . As Enceladus is closer to Saturn than Dione, and $t_{\text{orb}} \propto \omega_{\text{orb}}^{-16/3}$, its interaction with Saturn yields a shorter orbital decay time-scale than

that for Dione. However, the two moons are dynamically coupled through a 2:1 mean motion resonant interaction, which implies that they both migrate at the same rate corresponding to the strongest interaction with Saturn. Therefore, $Q_{\text{Dione}} \sim Q_{\text{Encel}}$, consistent with Lainey et al. (2017). Although these authors do not measure an orbital evolution time-scale for Mimas, this moon is in a 4:2 mean motion resonance with Tethys, so the Q value for both satellites interacting with Saturn should be the same, equal to that of Mimas. Using equation (42), we obtain $Q_{\text{Mimas}} = 6.5 \times 10^3$, which is 1.4 times larger than Q_{Encel} , in excellent agreement with the ratio $Q_{\text{Tethys}}/Q_{\text{Encel}} = 1.3$ reported by Lainey et al. (2017). For Rhea, we obtain $Q_{\text{Rhea}} = 1.4 \times 10^3$, which is about four times larger than the value of 315 reported by Lainey et al. (2017). Note that, as for Jupiter, $Q \propto \omega_{\text{orb}}$.

Model 2 with $\alpha = 2$ yields $Q_{\text{Encel}} = 1.6 \times 10^4$. I. Baraffe also provided model 2 with convective velocities calculated adopting $\alpha = 0.5$. Using $l_m = 0.5H_p$ with this model yields $Q_{\text{Encel}} = 7.3 \times 10^3$. In addition to model 1, R. Helled supplied several models that were calculated with a planetary evolution code, as described in Vazan et al. (2016). Finally, Y. Miguel and T. Guillot provided a model that matches all the gravity harmonics measured by Cassini, mass, radius, and differential rotation (Galanti et al. 2019). These models do not output the convective velocities, so we used $V = 0.6V_{\text{Jup}}$. The values of Q obtained in all cases were consistent with the results described above. Therefore, tidal dissipation in Saturn is not sensitive to the details of the structure, but to the values of the convective time-scale. This is consistent with the fact that Q is well approximated by equation (47).

This suggests that, if tidal dissipation of the equilibrium tides is responsible for the orbital evolution of Saturn's moons, the mixing length parameter in Saturn's interior may be smaller than the commonly assumed value of $\alpha = 2$, in agreement with the models of Vazan et al. (2016).

5.3 Circularization of late-type binaries

In the literature, the effective tidal dissipation factor has been used for stars as well as for giant planets. However, it is not an easy quantity to calculate for stars, because the energy stored in the tides cannot be evaluated using the equilibrium approximation (see e.g. Terquem et al. 1998). Also, since the tides are dissipated in only part of the star, while the energy E_K requires integration over the entire volume of the star, Q depends on the amplitude of the tides and therefore has a less straightforward dependence on ω_{orb} than in giant planets. For this reason, we will not compute values of Q in this section.

The results presented in this section have been obtained using a solar model produced by MESA (Paxton et al. 2011, 2013, 2015, 2016, 2018, 2019), and have been checked not to differ from those obtained using a solar model provided by I. Baraffe. The code outputs the pressure scale height H_p and the convective velocity V computed with the mixing length theory and using $\alpha = 2$. We note $l_m = 2H_p$ the mixing length. Fig. 4 shows the convective time-scale $t_{\text{conv}} = l_m/V$, the convective velocity V , r/l_m , and D_R/D_R^{st} for $P = 6$ d ($P_{\text{orb}} = 12$ d) and using $H_c = l_m$ in the convective zone.

Fig. 5 shows $f\xi_r(r)/R_\odot$ and the radial part of u'_r , which is $2\omega_{\text{orb}}f\xi_r(r)$, corresponding to the equilibrium tides given by equations (15) and (16), in the convective envelope of the Sun. As the mass interior to radius r varies slowly with r , $\xi_h(r) \simeq \xi_r(r)$ there.

For the $1 M_\odot$ MESA model represented in Fig. 4, writing the moment of inertia as $I = 0.07M_\odot R_\odot^2$ and using $H_c = l_m$, we calculate the time-scales given by equations (34), (35), (40), and (41) and display them in Fig. 6. The circularization time-scales calculated

that way are about 40 times too large to account for the circularization of late-type binaries.

As seen from equation (20), the circularization time-scale we obtain here is about $(r/H_c)^2$ larger than the time-scale $t_{\text{circ}}^{\text{st}}$ obtained with the standard approach when suppression of dissipation by large eddies is ignored. However, $t_{\text{circ}}^{\text{st}}$ is orders of magnitude too large to account for the circularization time-scale of late-type binaries (Goodman & Oh 1997; Terquem et al. 1998) and, as r/H_c is only between about 5 and 10 in the region of the convective envelope where $t_{\text{conv}} > P$ for $H_c = l_m$, the time-scale using the new formalism is still too long.

It is not clear how the time-scales could be decreased by a factor of 40 within the context of the mechanism discussed here. Only by replacing the shear rates V/H_c and V/r by V/P in equation (24) and integrating over the whole extent of the convective zone do we get time-scales matching observations. Therefore, circularization of late-type binaries may occur as a result of other processes than the interaction between convection and equilibrium tides. The strong shear at the bottom of the convective zone, where the convective velocity rapidly reaches zero, or in the tachocline, where the rotational velocity has a strong radial gradient, may contribute to the dissipation of tides.

As the formalism presented above yields a Q factor for Jupiter and possibly for Saturn in good agreement with observations, it may apply to the interior of giant planets. To be able to infer the orbital evolution of binaries containing a star and a hot Jupiter, we therefore scale the time-scales resulting from the tides raised in the star so that they match the observations for late-type binaries. This is shown in Fig. 7, where we plot the time-scales given by equations (40) and (41), using a $1 M_\odot$ MESA model and $M_p = 1 M_\odot$, divided by 40, together with data showing the circularization period versus age for eight late-type binary populations (note that the time-scales are divided by 2 before applying the scaling as the binary is assumed to have two identical stars).

We display the circularization time-scale for both non-rotating and synchronized stars. However, from Fig. 6, we expect the stars to be synchronized on a relatively short time-scale, so that when comparing with observations the time-scale for synchronized stars should be used. Note that solar type stars on the main-sequence lose angular momentum because of magnetized winds. Gallet & Bouvier (2013) derive a corresponding time-scale $J/|dJ/dt|$, where J is the stellar angular momentum, on the order of a few Gyr for stars which are a few Gyr old. As this is much longer than the tidal spin-up time-scale (especially after the scaling is applied), we would expect tidal synchronization to be achieved despite braking of the stars by winds.

All the data except that for M35 are taken from Meibom & Mathieu (2005). For M35, the circularization period of 9.9 d is from Leiner et al. (2015) and the age of 0.18 Gyr from Kalirai et al. (2003). For PMS binaries, our calculation does not actually apply, because those stars have a more extended convective envelope than the Sun. Tides are therefore more efficiently dissipated in those stars, leading to shorter circularization time-scales for a given period. A proper calculation for PMS binaries is done in Section 5.4. For Hyades/Praesepe, the circularization period makes this cluster very unusual, but it is worth noting that it is based on a small sample. For field binaries, there is also some discrepancy between the results presented here after scaling and the data published by Meibom & Mathieu (2005). However, these authors point out that the age of this population is not well constrained, which makes the sample not very reliable. Also, a survey published by Raghavan et al. (2010) report a circularization period close to 12 d, which would move the data point for this population closer to the curves in Fig. 7.

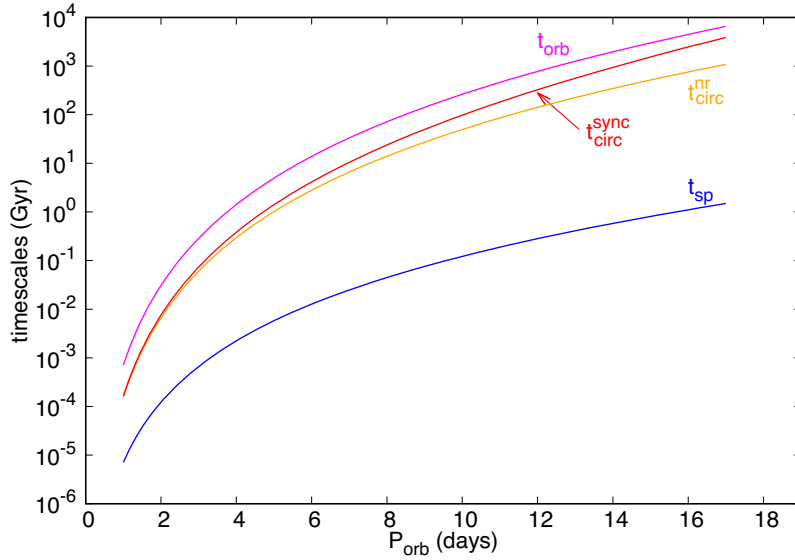


Figure 6. Tides raised in a $1 M_{\odot}$ MESA model by a companion with $M_p = 1 M_{\odot}$. Shown are, from top to bottom, the orbital decay timescale (magenta curve), circularization time-scale for a synchronized star (red curve), circularization timescale for a non-rotating star (orange curve), and spin-up time-scale (blue curve) in Gyr, using a logarithmic scale, versus orbital period in days. The curves correspond to the timescales calculated from equations (34), (41), (40), and (35), respectively. The circularization time-scales calculated that way are about 40 times too large to account for the circularization of late-type binaries.

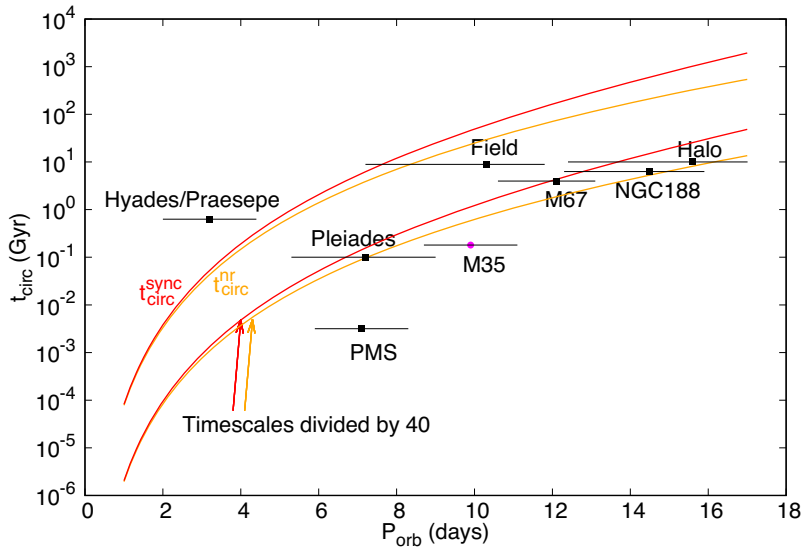


Figure 7. Late-type binaries. Shown are the circularization time-scales in Gyr and the same time-scales divided by 40 using a logarithmic scale for non-rotating stars (orange curves) and synchronized stars (red curves) versus orbital period in days. The time-scales are calculated from equations (40) and (41) using a $1 M_{\odot}$ MESA model, and the results are divided by two assuming the binary is made of two identical stars. The black crosses with error bars represent data from Meibom & Mathieu (2005), whereas the magenta filled circle is from Leiner et al. (2015).

The time-scales given by equations (34), (35), (40), and (41) and divided by 40 can be fitted by the following power laws for $1 \text{ d} \leq P_{\text{orb}} \leq 17 \text{ d}$:

$$t_{\text{orb}} (\text{Gyr}) = 2.175 \frac{(1 + M_p/M_c)^{5/3}}{M_p/M_c} \left(\frac{P_{\text{orb}}}{10 \text{ d}} \right)^{5.695}, \quad (48)$$

$$t_{\text{sp}} (\text{Gyr}) = 7.997 \times 10^{-4} \left(1 + \frac{M_c}{M_p} \right)^2 \left(\frac{P_{\text{orb}}}{10 \text{ d}} \right)^{4.362}, \quad (49)$$

$$t_{\text{circ}}^{\text{nr}} (\text{Gyr}) = 0.403 \frac{(1 + M_p/M_c)^{5/3}}{M_p/M_c} \left(\frac{P_{\text{orb}}}{10 \text{ d}} \right)^{5.586}, \quad (50)$$

$$t_{\text{circ}}^{\text{sync}} (\text{Gyr}) = 0.867 \frac{(1 + M_p/M_c)^{5/3}}{M_p/M_c} \left(\frac{P_{\text{orb}}}{10 \text{ d}} \right)^{6.054}, \quad (51)$$

where the dependence on M_p is shown explicitly. The ratio of these fits to the original time-scales is between 0.5 and 1.3.

In calculating dE/dt , we have neglected the contribution from D_R^{st} in the region where $t_{\text{conv}} < P$. This becomes important when the time-scale $t_{\text{circ}}^{\text{st}}$ obtained with the standard approach and ignoring suppression of dissipation by large eddies becomes comparable to

the circularization time-scale we calculate here. We have checked that this is the case only for the largest orbital period of 17 d considered here.

5.4 Circularization of pre-main-sequence binaries

We generate models of $1 M_{\odot}$ PMS stars of different ages using MESA. Fig. 8 shows the convective time-scale $t_{\text{conv}} = l_m/V$, the convective velocity V , r/l_m and D_R/D_R^{st} for $P = 3.5$ d ($P_{\text{orb}} = 7$ d) and using $H_c = l_m = 2H_p$ for a 1 Myr old star. The star has a radius of $2.35 R_{\odot}$ and is completely convective. For a 3.16 Myr old star, the radius is $1.63 R_{\odot}$ and the convective envelope only extends down to about 0.3 stellar radius.

Assuming a binary with two identical stars, we calculate the orbital period P_{circ} for which the circularization time-scale is equal to the age t_{age} of the stars. For PMS binaries, the time-scales corresponding to non-rotating and synchronous stars are roughly the same, so they are calculated from either equation (40) or (41) and divided by two to account for the two stars. We find $P_{\text{circ}} = 5.2, 5.9$, and 7.3 d for $t_{\text{age}} = 3.16, 2$, and 1 Myr, respectively. Younger stars would give larger P_{circ} , but our calculations are probably not valid when a massive disc is still present around the stars, which is the case during the first Myr or so. Therefore, our results indicate that binaries circularize early on during the PMS phase up to a period of about 7 d, which is in good agreement with the observed period of 7.1 d for the PMS population shown in Fig. 7 and which has an age of 3.16 Myr.

5.5 Hot Jupiters

We now consider the case where the central mass is a solar type star and the companion a Jupiter mass planet. As we are interested in planets that are close to their host star, we use a model for an irradiated Jupiter. Fig. 9 shows the convective time-scale t_{conv} , the convective velocity V , r/l_m with $l_m = 2H_p$ and D_R/D_R^{st} for $P = 1$ d ($P_{\text{orb}} = 2$ d) in the atmosphere of an irradiated Jupiter, for a model provided by I. Baraffe. This model corresponds to a planet that has an orbital period of about 2 d around an F star, which is slightly hotter than the Sun. It has a (non-inflated) radius $R_p = 1.126 R_J$, and there is a radiative layer near the surface due to irradiation. This model is more irradiated than the planets that would be consistent with the parameters we adopt here. However, by calculating results for both this model and a standard Jupiter, we can bracket all realistic models. For the moment of inertia of the planet, we adopt $I = 0.27 M_J R_p^2$, which gives Jupiter's value when $R_p = R_J$.

Fig. 10 shows the circularization, orbital decay, and spin-up time-scales versus orbital period between 1 and 8 d corresponding to both the tides raised in the star by the planet and the tides raised in the planet by the star. The time-scales are given by equations (34), (35), (40), and (41), and have been divided by 40 for the tides raised in the star. At the short periods of interest here, $t_{\text{circ}}^{\text{sync}} \simeq t_{\text{circ}}^{\text{nr}}$ for both the tides raised in the star and the planet, as t_{conv} is large enough compared to the tidal period that the dominant term $I_1(\omega_{\text{orb}}, 2, 3) \simeq I_1(\omega_{\text{orb}}, 2, 1)$ in equation (40).

Circularization and orbital decay occur predominantly as a result of the tides raised in the star, and the tides raised in the planet are only important to synchronize it. We have checked that replacing the irradiated Jupiter model by the standard Jupiter model described above led to very similar results, with time-scales corresponding to the tides raised in the planet being 1.3–1.7 times longer.

5.5.1 Circularization

Fig. 10 shows that the orbit of hot Jupiters should circularize up to periods of 4–5 d on time-scales of a few Gyr. These results are in agreement with observations, which indicate a circularization period of 5–6 d (Halbwachs, Mayor & Udry 2005; Pont 2009; Pont et al. 2011).

5.5.2 Synchronization

Due to the tides raised by the star, the planet is synchronized on time-scales much shorter than the age of the systems. Our results indicate that, for periods below about 3 d, the star itself should synchronize on time-scales of at most a few Gyr because of the tides raised by the planet. However, as already pointed out above, solar type stars on the main sequence lose angular momentum because of magnetized winds. The corresponding time-scale $J/|dJ/dt|$, where J is the stellar angular momentum, is of the order of a few Gyr for stars that are a few Gyr old, and much smaller for younger stars (Gallet & Bouvier 2013). This is shorter or equal to the spin-up time-scales found here. Therefore, this braking of the star by winds may prevent tidal synchronization by hot Jupiters. This is suggested by observations that show that, although stars hosting hot Jupiters spin faster than similar stars without companions, they are not synchronized (Penev et al. 2018).

5.5.3 Orbital decay

From Fig. 10, we see that orbital decay becomes significant for periods below 3–4 d. If both the star and the planet were synchronized and the orbit circular, orbital evolution would not occur. However, as pointed out above, stars with hot Jupiters are not observed to be synchronized, so that our results imply that orbital decay occurs in these systems. Note that orbital decay with $P_{\text{orb}}/|dP_{\text{orb}}/dt| = 3.2$ Myr is compatible with observations for the Jupiter mass planet WASP-12b, which has an orbital period of 1.09 d (Patra et al. 2017, see also Maciejewski et al. 2016). This would correspond to $t_{\text{orb}} \simeq 5$ Myr, which is very close to the value of 6 Myr we obtain here.

5.5.4 Energy dissipation and inflated radii

Some giant extrasolar planets are observed to have an anomalously large radius. Starting with the work by Bodenheimer, Lin & Mardling (2001), tidal dissipation has been proposed as a mean to inflate those planets. However, subsequent studies have found that, even if the rate of tidal dissipation is adjusted such as to account for the circularization of late-type binaries, it is not large enough to account for the inflated radius of hot Jupiters (Leconte et al. 2010). As planets synchronize relatively fast, energy can only be dissipated by tides raised in the planet by the star if the orbit retains some eccentricity. In this case, the energy dissipation rate is given by equation (33), and is proportional to e^2 . As orbits with periods smaller than about 5 d circularize on time-scales of a few Gyr, eccentricities are very small, as confirmed by observations, which limits the rate of energy dissipation.

Fig. 11 shows the rate of energy dissipation $(dE/dt)_{e,\text{sync}}$ calculated from equation (33) for both a standard Jupiter model and an irradiated Jupiter model in which tides are raised by a $1 M_{\odot}$ star, assuming an eccentricity $e = 0.03$. This is an upper limit for most of the systems in which an inflated radius is present (Jackson, Greenberg & Barnes 2008). To explain the inflated radii that are observed to be between

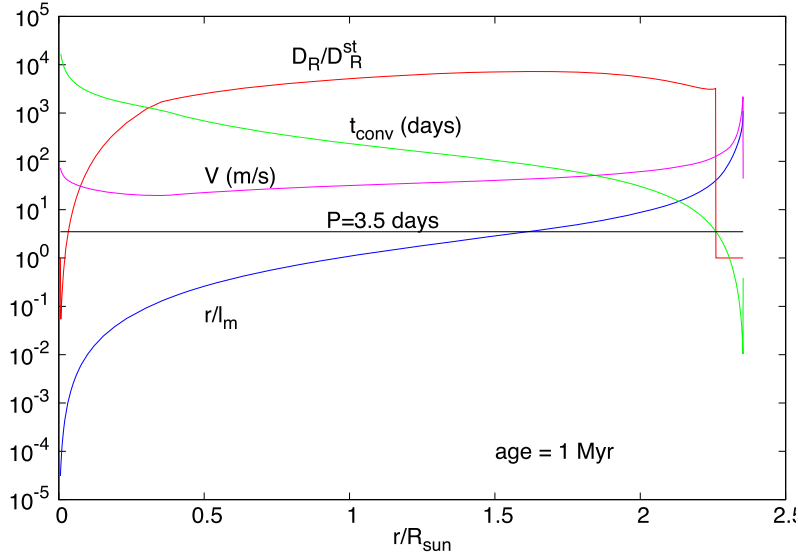


Figure 8. 1 Myr old PMS star. Shown are r/l_m with $l_m = 2H_P$ (blue curve), the convective time-scale t_{conv} in days (green curve), the convective velocity V in m s^{-1} (magenta curve) and D_R/D_R^{st} for $P = 3.5$ d (red curve) versus r/R_\odot using a vertical logarithmic scale and for a $1 M_\odot$ MESA model. The horizontal line shows $P = 3.5$ d for comparison with t_{conv} , and we set $D_R/D_R^{\text{st}} = 1$ where $t_{\text{conv}} < P$. The star is completely convective.

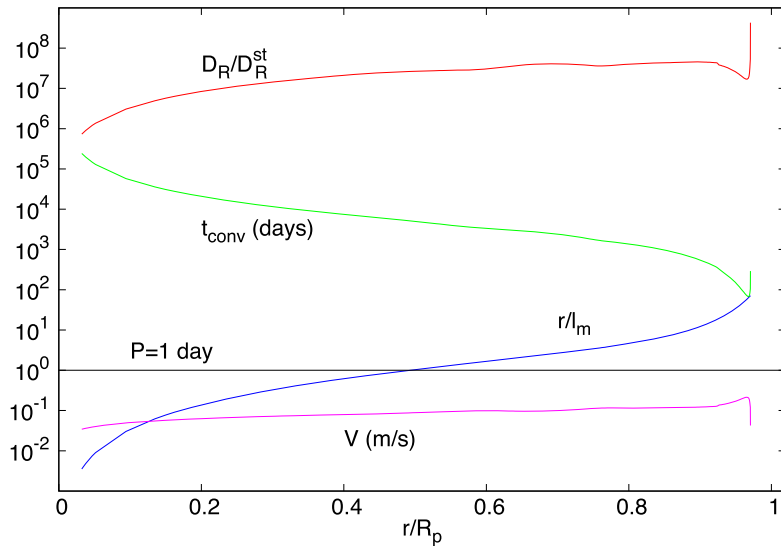


Figure 9. Atmosphere of an irradiated Jupiter. Shown are r/l_m with $l_m = 2H_P$ (blue curve), the convective time-scale t_{conv} in days (green curve), the convective velocity V in m s^{-1} (magenta curve) and D_R/D_R^{st} for $P = 1$ d (red curve) versus r/R_p , where $R_p = 1.126 R_J$ is the planet radius, using a vertical logarithmic scale. The horizontal line shows $P = 1$ d for comparison with t_{conv} .

1.1 and $1.5 R_J$ for a large number of hot Jupiters, a heating rate between 10^{25} and $10^{28} \text{ erg s}^{-1}$ is needed (Bodenheimer, Laughlin & Lin 2003; Miller, Fortney & Jackson 2009). These are the values we obtain only for orbital periods smaller than 3 d. Therefore, our results confirm that tidal dissipation alone cannot explain the inflated radius of most hot Jupiters.

6 DISCUSSION AND CONCLUSION

The models for Jupiter in Fig. 1 and Saturn in Fig. 3 show that the convective time-scales in the envelope of the planets are much larger than the tidal periods of interest. Therefore, the time-scales of convection and the tides are well separated, which validates the

analysis carried out in Section 2. This analysis shows from first principles that the rate D_R at which energy per unit mass is exchanged between the tides and the convective flow *via* the Reynolds stress is given by equation (10), where \mathbf{u}' is the velocity of the tides and \mathbf{V} the velocity of the convective flow. This is in contrast to the standard approach that has been used in previous studies, and which identifies the mean flow and the fluctuations based on the spatial scales on which they vary, rather than on the time-scales, therefore interchanging the role of the tidal and convective velocities in equation (10). Fig. 1 also shows that the diffusion approximation, which has been used to express the convective Reynolds stress as a turbulent viscosity, is not self-consistent, even in the modified form that accounts for a suppression of dissipation at long turnover time-

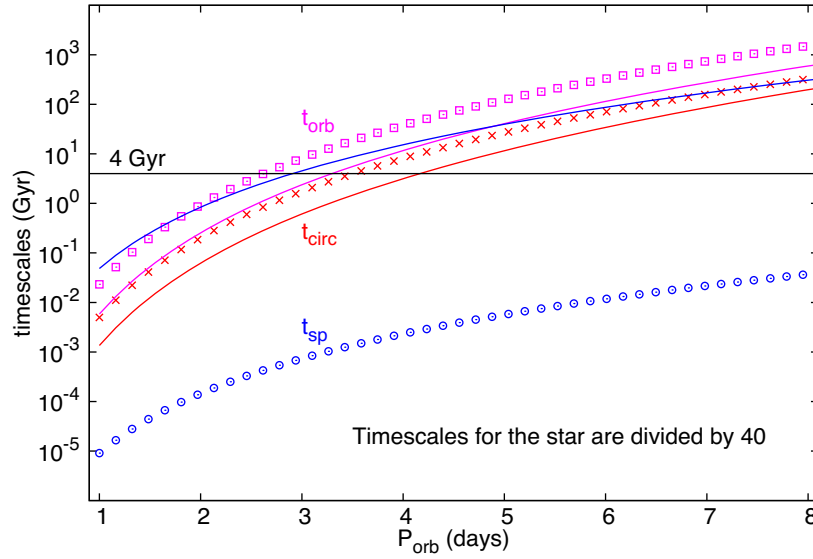


Figure 10. Hot Jupiters. Shown are the orbital decay (magenta), circularization (red), and spin-up (blue) time-scales in Gyr using a logarithmic scale versus orbital period in days. The solid curves correspond to the tides raised in a $1 M_{\odot}$ star by a Jupiter mass planet, and the symbols correspond to the tides raised in an irradiated Jupiter mass planet by a $1 M_{\odot}$ star. The time-scales are given by equations (34), (35) and (40) (or equivalently equation 41, as $t_{\text{circ}}^{\text{sync}} \simeq t_{\text{circ}}^{\text{nr}}$ for both the tides raised in the star and the planet), and have been divided by 40 for the tides raised in the star. The line corresponding to a time-scale of 4 Gyr is also shown to indicate the periods at which circularization and synchronization occur on such a time-scale.

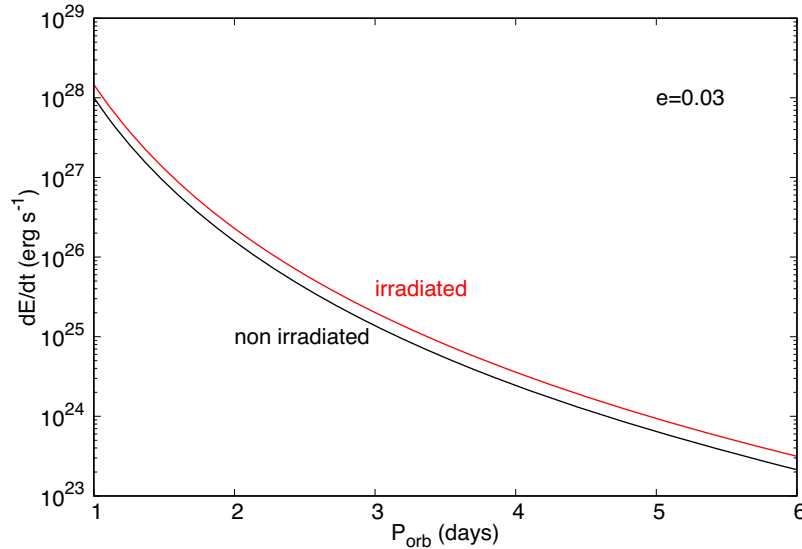


Figure 11. Rate of energy dissipation $(dE/dt)_{e,\text{sync}}$ (calculated from equation 33) in erg s^{-1} using a logarithmic scale versus orbital period in days for a Jupiter model (black curve) and an irradiated Jupiter model (red curve) in which tides are raised by a $1 M_{\odot}$ star, for an eccentricity $e = 0.03$.

scales, as the scale of the convective eddies l_m is large or comparable to the radius r in a large part of the atmosphere. Below $r = 0.5R_J$, $r/l_m < 1$, and r/l_m reaches 5 only at $r = 0.8R_J$. Similar results apply to models of Saturn. For the Sun, as seen in Fig. 4, convective time-scales are large compared to tidal periods of interest in the inner parts of the convective envelope, and l_m is only moderately smaller than r there. The non-locality of convection in the Sun has of course been known for a long time, and non-local theories of convection have been proposed (Spiegel 1963; Unno 1969; Ulrich 1970; Xiong 1979).

Note that, although we are arguing that mixing length theory does not apply in the envelopes of giant planets and the Sun, we have used

the convective velocities V and time-scales t_{conv} from models based on this approximation in Section 5. However, for slow rotators like the Sun, the orders of magnitude of V and t_{conv} (and hence $l_m = Vt_{\text{conv}}$) do not actually depend on the details of the model, and could be obtained directly from dimensional analysis by matching the convective flux of energy to the observed flux, as done at the beginning of Section 2. That being said, it is worth keeping in mind that the convective velocities required to transport the energy radiated by the Sun seem to be larger than those needed to establish differential rotation and those inferred by observations (O’Mara et al. 2016). In fast rotators, it has been proposed that $t_{\text{conv}} \propto \text{Ro}^{2/5}$, where Ro is the Rossby number based on convective velocities in the absence of rotation

(Stevenson 1979; Barker, Dempsey & Lithwick 2014; Gastine, Wicht & Aubert 2016). In giant planets, $\text{Ro} \sim 10^{-5}$ to 10^{-4} , which yields convective time-scales about two orders of magnitude smaller than those used here. This would correspond to much smaller values of Q , as shown by equation (47). It is not clear however whether models including such a dramatic change in the convective time-scales would agree with observations. The studies leading to this scaling are in essence an extension of the mixing length theory to rotating systems, which may not be a good description of convection in fast-rotating bodies.

The formal derivation of the rate D_R at which energy is exchanged between the tides and the convective flow with large turnover time-scale is a robust result. However, calculating this term specifically in the envelopes of the Sun or giant planets would require knowing the velocity of the convective flow there, which can only be achieved by numerical simulations. A positive D_R would mean that energy is locally transferred from the tides to the convective flow, whereas a negative D_R would mean that energy is fed to the tides. It may even be that D_R changes sign depending on location. However, circularization of late-type binaries and the orbital evolution of the moons of Jupiter and Saturn require tides to dissipate in the convective envelopes of stars and giant planets. We have accordingly calculated the evolution time-scales for these systems assuming D_R to be positive everywhere in the interiors of stars and planets, which yields maximal energy dissipation, and investigated whether this led to time-scales in agreement with observations. The time-scales we obtain match very well the observations for Jupiter and PMS binaries, and also for Saturn when adopting recent models in which the length-scale over which the convective velocity varies is smaller than that given by standard mixing length theory (Vazan et al. 2016). Such a reduction in this length-scale has been suggested for giant planets by Leconte & Chabrier (2012). It is also consistent with studies which find that, in rotating bodies, the mixing length is reduced by a factor equal to Ro' (Vasil, Julien & Featherstone 2020) or $2\text{Ro}'^{3/5}$ (Stevenson 1979; Barker et al. 2014; Currie et al. 2020), where Ro' is the Rossby number based on convective velocities in the presence of rotation. This is because the Taylor–Proudman theorem favours rotation along cylinders centred on the rotation axis, therefore reducing the scale of the flow perpendicular to the axis. However, as pointed out above, it is not clear whether mixing length theory applies in the presence of fast rotation.

For Jupiter and Saturn, an additional source of tidal dissipation may be provided by gravity modes which are excited in stably stratified layers. Such layers have recently been shown to be compatible with Juno’s gravity measurements of Jupiter (Wahl et al. 2017). For Saturn, stable layers are predicted by recent models (Vazan et al. 2016) and also by the analysis of density waves within the rings (Fuller 2014). Resonance locking between satellites and gravity modes in evolving planets has been proposed as an explanation for the low Q values of both Jupiter and Saturn (Fuller, Luan & Quataert 2016).

The fact that our results do not match the observations for late-type binaries, whereas they yield good agreement for bodies that are fully convective, is indicative that tidal dissipation in solar type stars may be due to the shear present at the base of the convective envelope, where convective velocities go to zero rather abruptly, or in the tachocline, where the rotational velocity has a strong radial gradient. The component of the Reynolds stress that couples to this shear is $\langle u'_r u'_\varphi \rangle$. This is zero when there is no dissipation, as u'_r and u'_φ are $\pi/2$ out of phase in that case, but this could become significant in regions where dissipation is large, as this introduces an additional phase shift (e.g. Bunting et al. 2019).

Dissipation of inertial waves in the convective envelope has also been considered as a possible explanation for the observed circularization periods. These waves are excited when the tidal frequency in the frame of the fluid, $|n\omega_{\text{orb}} - m\Omega|$, where Ω is the (uniform) angular velocity of the star, is smaller than 2Ω . As synchronization of the stars happens much more rapidly than circularization, $\omega_{\text{orb}} = \Omega$ during most of the circularization phase and inertial waves are excited by the terms in the tidal potential that are first order in eccentricity, which correspond to $n - m = \pm 1$ (Ogilvie 2014). Ogilvie & Lin (2007), and more recently Barker (2020), have shown that the rate of energy dissipation of these waves in the convective zone is much larger than that of equilibrium tides when mixing length theory is used for those. Barker (2020) obtains a circularization time-scale of 1 Gyr for an orbital period of 7 d (this result corresponds to dissipation in a single solar-mass star, but it would hardly change if tides in both stars were taken into account). Although this process is slightly more efficient than the one discussed here, it still does not account for the observed circularization periods.

The good agreement between our results and the observations for fully convective bodies is of course not by itself a proof that $D_R > 0$, but indicates that the model presented here is a route worth exploring further. It also suggests that there may be a mechanism by which the convective flow re-arranges itself to always extract energy from the tides. It has been known for some time that the interaction of rotation with convection in the envelope of the Sun produces large-scale axisymmetric flows that extend in the entire convective envelope. The most striking feature of these flows is the differential rotation in the latitudinal direction, which makes the poles rotate 30 per cent slower than the equator all the way through the convective zone. Global torsional oscillations in the longitudinal direction (Howe et al. 2018) and a large-scale meridional flow have also been observed. The meridional flow involves motions in both the latitudinal and radial directions and takes the form of a single cell in each hemisphere of the Sun (Gizon et al. 2020). Numerical simulations of this meridional flow show that, like differential rotation, it is established by angular momentum transport resulting from the convective Reynolds stress in the presence of rotation (e.g. Featherstone & Miesch 2015; Hotta, Rempel & Yokoyama 2015). In addition, numerical simulations show that rotation inhibits radial downdrafts near the equator and produces prominent columnar structures aligned with the star rotation axis (Featherstone & Miesch 2015), consistent with the Taylor–Proudman theorem.

Although the velocities associated with the large-scale flows are much smaller than the convective velocities, and would therefore not themselves provide a large shear the tidal Reynolds stress could couple to, these results suggest that the structure of the convective flow in a rotating body is very different from the simple standard picture, where fluid elements move up and down resulting in a convective velocity that averages to zero spatially.

In Jupiter, as already mentioned in Section 5.1, it has been found that differential rotation is limited to the upper 4 per cent or so of the atmosphere. Therefore, convection in this planet may not generate large-scale flows deeper in the atmosphere. This would however not be inconsistent with our results, as we have found that the upper 10 per cent of Jupiter’s atmosphere could account for its tidal dissipation factor.

Whether the interaction between convection, rotation, and the tides can produce the convective velocity gradients required for D_R to be positive could be tested by measuring this term in numerical simulations. It would also be interesting to know how the circularization period of late-type binaries varies with stellar rotation: if large-scale

flows in convective envelopes are important in providing the right gradient of convective velocity to make $D_R > 0$, then tidal dissipation should be more efficient in more rapidly rotating stars, in which more global structures develop (Featherstone & Miesch 2015).

ACKNOWLEDGEMENTS

I am very grateful to Isabelle Baraffe for providing models of Jupiter, Saturn, an irradiated Jupiter and the Sun, to Ravit Helled, Allona Vazan, Yamila Miguel, and Tristan Guillot for sharing their latest models of Saturn, and for their patience in answering all my questions and requests. I also thank Steven Balbus for encouragements and very stimulating discussions, Gilles Chabrier for very useful insight into models of giant planets, Jeremy Goodman, Henrik Latter, Gordon Ogilvie, and John Papaloizou for feedback on an early version of this paper, and Robert Mathieu for observational updates on the most recent circularization periods for late-type binaries. Finally, I thank the referee, Adrian Barker, for a very thorough and constructive review that has improved the manuscript. This work used the *Modules for Experiments in Stellar Astrophysics* (MESA) code available from mesa.sourceforge.net.

DATA AVAILABILITY

No new data were generated or analysed in support of this research.

REFERENCES

- Baraffe I., Chabrier G., Barman T., 2008, *A&A*, 482, 315
 Barker A. J., 2020, *MNRAS*, 498, 2270
 Barker A. J., Ogilvie G. I., 2010, *MNRAS*, 404, 1849
 Barker A. J., Dempsey A. M., Lithwick Y., 2014, *ApJ*, 791, 13
 Bodenheimer P., Lin D. N. C., Mardling R. A., 2001, *ApJ*, 548, 466
 Bodenheimer P., Laughlin G., Lin D. N. C., 2003, *ApJ*, 592, 555
 Bunting A., Papaloizou J. C. B., Terquem C., 2019, *MNRAS*, 490, 1784
 Currie L. K., Barker A. J., Lithwick Y., Browning M. K., 2020, *MNRAS*, 493, 5233
 Darwin G. H., 1879, *Phil. Trans. R. Soc.*, 170, 1
 Duguid C. D., Barker A. J., Jones C. A., 2020, *MNRAS*, 497, 3400
 Featherstone N. A., Miesch M. S., 2015, *ApJ*, 804, 67
 Fuller J., 2014, *Icarus*, 242, 283
 Fuller J., Luan J., Quataert E., 2016, *MNRAS*, 458, 3867
 Galanti E., Kaspi Y., Miguel Y., Guillot T., Durante D., Racioppa P., Iess L., 2019, *Geophys. Res. Lett.*, 46, 616
 Gallet F., Bouvier J., 2013, *A&A*, 556, A36
 Gastine T., Wicht J., Aubert J., 2016, *J. Fluid Mech.*, 808, 690
 Gizon L., Cameron R. H., Pourabdian M., Liang Z.-C., Fournier D., Birch A. C., Hanson C. S., 2020, *Science*, 368, 1469
 Goldreich P., Nicholson P. D., 1977, *Icarus*, 30, 301
 Goldreich P., Soter S., 1966, *Icarus*, 5, 375
 Goodman J., Oh S. P., 1997, *ApJ*, 486, 403
 Guillot T. et al., 2018, *Nature*, 555, 227
 Halbwachs J. L., Mayor M., Udry S., 2005, *A&A*, 431, 1129
 Hotta H., Rempel M., Yokoyama T., 2015, *ApJ*, 798, 51
 Howe R., Hill F., Komm R., Chaplin W. J., Elsworth Y., Davies G. R., Schou J., Thompson M. J., 2018, *ApJ*, 862, L5
 Hubbard W. B., 1974, *Icarus*, 23, 42
 Hut P., 1981, *A&A*, 99, 126
 Ioannou P. J., Lindzen R. S., 1993, *ApJ*, 406, 266
 Jackson B., Greenberg R., Barnes R., 2008, *ApJ*, 681, 1631
 Kalirai J. S., Fahlman G. G., Richer H. B., Ventura P., 2003, *AJ*, 126, 1402
 Lainey V., Arlot J.-E., Karatekin Ö., van Hoolst T., 2009, *Nature*, 459, 957
 Lainey V. et al., 2017, *Icarus*, 281, 286
 Leconte J., Chabrier G., 2012, *A&A*, 540, A20
 Leconte J., Chabrier G., 2013, *Nat. Geosci.*, 6, 347

- Leconte J., Chabrier G., Baraffe I., Levrard B., 2010, *A&A*, 516, A64
 Leiner E. M., Mathieu R. D., Gosnell N. M., Geller A. M., 2015, *AJ*, 150, 10
 Maciejewski G. et al., 2016, *A&A*, 588, L6
 Meibom S., Mathieu R. D., 2005, *ApJ*, 620, 970
 Miller N., Fortney J. J., Jackson B., 2009, *ApJ*, 702, 1413
 O'Mara B., Miesch M. S., Featherstone N. A., Augustson K. C., 2016, *Adv. Space Res.*, 58, 1475
 Ogilvie G. I., 2014, *ARA&A*, 52, 171
 Ogilvie G. I., Lesur G., 2012, *MNRAS*, 422, 1975
 Ogilvie G. I., Lin D. N. C., 2007, *ApJ*, 661, 1180
 Patra K. C., Winn J. N., Holman M. J., Yu L., Deming D., Dai F., 2017, *AJ*, 154, 4
 Paxton B., Bildsten L., Dotter A., Herwig F., Lesaffre P., Timmes F., 2011, *ApJS*, 192, 3
 Paxton B. et al., 2013, *ApJS*, 208, 4
 Paxton B. et al., 2015, *ApJS*, 220, 15
 Paxton B. et al., 2016, *ApJS*, 223, 18
 Paxton B. et al., 2018, *ApJS*, 234, 34
 Paxton B. et al., 2019, *ApJS*, 243, 10
 Penev K., Sasselov D., Robinson F., Demarque P., 2009, *ApJ*, 704, 930
 Penev K., Bouma L. G., Winn J. N., Hartman J. D., 2018, *AJ*, 155, 165
 Pont F., 2009, *MNRAS*, 396, 1789
 Pont F., Husnoo N., Mazeh T., Fabrycky D., 2011, *MNRAS*, 414, 1278
 Raghavan D. et al., 2010, *ApJS*, 190, 1
 Savonije G. J., Papaloizou J. C. B., 1983, *MNRAS*, 203, 581
 Savonije G. J., Papaloizou J. C. B., 1984, *MNRAS*, 207, 685
 Spiegel E. A., 1963, *ApJ*, 138, 216
 Stevenson D. J., 1979, *Geophys. Astrophys. Fluid Dyn.*, 12, 139
 Tennekes H., Lumley J. L., 1972, *A First Course in Turbulence*. MIT Press, Cambridge, Massachusetts
 Terquem C., Papaloizou J. C. B., Nelson R. P., Lin D. N. C., 1998, *ApJ*, 502, 788
 Ulrich R. K., 1970, *Ap&SS*, 7, 71
 Unno W., 1969, *PASJ*, 21, 240
 Vasil G. M., Julien K., Featherstone N. A., 2020, preprint ([arXiv:2010.15383](https://arxiv.org/abs/2010.15383))
 Vazan A., Helled R., Podolak M., Kovetz A., 2016, *ApJ*, 829, 118
 Vidal J., Barker A. J., 2020, *MNRAS*, 497, 4472
 Vidal J., Barker A. J., 2020, *MNRAS*, 497, 4472
 Wahl S. M. et al., 2017, *Geophys. Res. Lett.*, 44, 4649
 Witte M. G., Savonije G. J., 1999, *A&A*, 341, 842
 Xiong D.-R., 1979, *AcASn*, 20, 238
 Zahn J. P., 1966, *AnAp*, 29, 489
 Zahn J.-P., 1977, *A&A*, 500, 121
 Zahn J.-P., 1989, *A&A*, 220, 112

APPENDIX A: ENERGY CONSERVATION IN SPHERICAL COORDINATES

We consider a spherical coordinate system (r, θ, φ) centred on the star and denote the associated unit vectors $\mathbf{e}_r, \mathbf{e}_\theta, \mathbf{e}_\varphi$. The equation for conservation of energy of the mean flow is obtained as described in Section 2. In spherical coordinates, neglecting viscous dissipation, this yields

$$\frac{\partial}{\partial t} \left(\frac{1}{2} V^2 \right) + (\mathbf{V} \cdot \nabla) \left(\frac{1}{2} V^2 \right) = - \frac{\partial}{\partial x_j} (V_i \langle u'_j u'_i \rangle) - \nabla \cdot \left(\frac{1}{\rho} P \mathbf{V} \right) + \frac{1}{\rho} \mathbf{f} \cdot \mathbf{V} + D_R, \quad (\text{A1})$$

with

$$V^2 = V_r^2 + V_\theta^2 + V_\varphi^2, \quad (\text{A2})$$

$$\mathbf{V} \cdot \nabla = V_r \frac{\partial}{\partial r} + \frac{V_\theta}{r} \frac{\partial}{\partial \theta} + \frac{V_\varphi}{r \sin \theta} \frac{\partial}{\partial \varphi}, \quad (\text{A3})$$

$$\begin{aligned}
\frac{\partial}{\partial x_j} (V_i \langle u'_j u'_i \rangle) &= \frac{\partial}{\partial r} (V_r \langle u_r'^2 \rangle + V_\theta \langle u'_r u'_\theta \rangle + V_\varphi \langle u'_r u'_\varphi \rangle) \\
&+ \frac{1}{r} \frac{\partial}{\partial \theta} (V_r \langle u'_\theta u'_r \rangle + V_\theta \langle u_\theta'^2 \rangle + V_\varphi \langle u'_\theta u'_\varphi \rangle) \\
&+ \frac{1}{r \sin \theta} \frac{\partial}{\partial \varphi} (V_r \langle u'_\varphi u'_r \rangle + V_\theta \langle u'_\varphi u'_\theta \rangle + V_\varphi \langle u_\varphi'^2 \rangle) \\
&+ V_r \left(\frac{2}{r} \langle u_r'^2 \rangle + \frac{\cot \theta}{r} \langle u'_r u'_\theta \rangle \right) + V_\theta \left(\frac{2}{r} \langle u'_r u'_\theta \rangle \right. \\
&\left. + \frac{\cot \theta}{r} \langle u_\theta'^2 \rangle \right) + V_\varphi \left(\frac{2}{r} \langle u'_r u'_\varphi \rangle + \frac{\cot \theta}{r} \langle u'_\theta u'_\varphi \rangle \right), \quad (\text{A4})
\end{aligned}$$

$$\begin{aligned}
\nabla \cdot \left(\frac{1}{\rho} P \mathbf{V} \right) &= \frac{\partial}{\partial r} \left(\frac{V_r P}{\rho} \right) + \frac{1}{r} \frac{\partial}{\partial \theta} \left(\frac{V_\theta P}{\rho} \right) \\
&+ \frac{1}{r \sin \theta} \frac{\partial}{\partial \varphi} \left(\frac{V_\varphi P}{\rho} \right) + \frac{2}{r} \frac{V_r P}{\rho} + \frac{\cot \theta}{r} \frac{V_\theta P}{\rho}, \quad (\text{A5})
\end{aligned}$$

$$\begin{aligned}
D_R &= \langle u_r'^2 \rangle \frac{\partial V_r}{\partial r} + \langle u_\theta'^2 \rangle \left(\frac{1}{r} V_r + \frac{1}{r} \frac{\partial V_\theta}{\partial \theta} \right) \\
&+ \langle u_\varphi'^2 \rangle \left(\frac{1}{r} V_r + \frac{\cot \theta}{r} V_\theta + \frac{1}{r \sin \theta} \frac{\partial V_\varphi}{\partial \varphi} \right) \\
&+ \langle u'_r u'_\theta \rangle \left(r \frac{\partial}{\partial r} \left(\frac{V_\theta}{r} \right) + \frac{1}{r} \frac{\partial V_r}{\partial \theta} \right) \\
&+ \langle u'_r u'_\varphi \rangle \left(r \frac{\partial}{\partial r} \left(\frac{V_\varphi}{r} \right) + \frac{1}{r \sin \theta} \frac{\partial V_r}{\partial \varphi} \right) \\
&+ \langle u'_\theta u'_\varphi \rangle \left(\frac{\sin \theta}{r} \frac{\partial}{\partial \theta} \left(\frac{V_\varphi}{\sin \theta} \right) + \frac{1}{r \sin \theta} \frac{\partial V_\theta}{\partial \varphi} \right). \quad (\text{A6})
\end{aligned}$$

Locally, we can define a Cartesian coordinate system (x, y, z) such that the x , y , and z -axes are along \mathbf{e}_θ , \mathbf{e}_φ , and \mathbf{e}_r , respectively. Therefore, $dx = r d\theta$, $dy = r \sin \theta d\varphi$, and $dz = dr$. If the curvature is locally negligible (i.e. $r \gg |dx|, |dy|, |dz|$), then D_R reduces to

$$\begin{aligned}
D_R &= \langle u_z'^2 \rangle \frac{\partial V_z}{\partial z} + \langle u_x'^2 \rangle \frac{\partial V_x}{\partial x} + \langle u_y'^2 \rangle \frac{\partial V_y}{\partial y} \\
&+ \langle u'_z u'_x \rangle \left(\frac{\partial V_x}{\partial z} + \frac{\partial V_z}{\partial x} \right) + \langle u'_z u'_y \rangle \left(\frac{\partial V_y}{\partial z} + \frac{\partial V_z}{\partial y} \right) \\
&+ \langle u'_x u'_y \rangle \left(\frac{\partial V_y}{\partial x} + \frac{\partial V_x}{\partial y} \right), \quad (\text{A7})
\end{aligned}$$

so that we recover expression (10) in Cartesian coordinates.

This paper has been typeset from a \LaTeX file prepared by the author.