

Cite this: *Chem. Sci.*, 2021, 12, 13068

All publication charges for this article have been paid for by the Royal Society of Chemistry

Azine-N-oxides as effective controlling groups for Rh-catalysed intermolecular alkyne hydroacylation†

Daniel F. Moseley, Jagadeesh Kalepu and Michael C. Willis *

Heterocycle-derived aldehydes are challenging substrates in metal-catalysed hydroacylation chemistry. We show that by using azine N-oxide substituted aldehydes, good reactivity can be achieved, and that they are highly effective substrates for the intermolecular hydroacylation of alkynes. Employing a Rh(I)-catalyst, we achieve a mild and scalable aldehyde C–H activation, that permits the coupling with unactivated terminal alkynes, in good yields and with high regioselectivities (up to >20 : 1 l:b). Both substrates can tolerate a broad variety of functional groups. The reaction can also be applied to diazine aldehydes that contain a free N-lone pair. We demonstrate conversion of the hydroacylation products to the corresponding azine, through a one-pot hydroacylation/deoxygenation sequence. A one-pot hydroacylation/cyclisation, using N-Boc propargylamine, additionally leads to the synthesis of a bidentate pyrrolyl ligand.

Received 17th July 2021

Accepted 7th September 2021

DOI: 10.1039/d1sc03915f

rsc.li/chemical-science

Introduction

C(2)-Substituted azines are becoming increasingly prevalent in a wide selection of pharmaceuticals and agrochemicals¹ (Fig. 1). Incorporation of azines and other N-heterocyclic motifs into drug candidates can lead to a plethora of benefits, such as adjusted target specificity/potency, lipophilicity and aqueous solubility.² Thus, their controlled functionalisation is of paramount importance in medicinal chemistry.

The utility of N-oxides has propelled the field of catalytic azine C–H functionalisation.³ From an atom-economy

perspective, N-oxides are effective directing groups as their removal comprises the loss of a single 'O' atom in a straightforward redox process.⁴ This can sometimes be incorporated into a reaction's catalytic cycle, either through direct deoxygenation⁵ or O-atom transfer,⁶ thus relinquishing the need for external oxidants or subsequent reduction steps. A wealth of catalytic reactions exploit the enhanced reactivity that the N-oxide provides to the C(2)-position, priming the azine substrate for C–H bond cleavage.⁷ A variety of Pd^{II}/Ag^I/Ni⁰/Cu^{I/II}/Rh^{III}-catalysed couplings, towards C–C,^{8,4b} C–O,⁹ C–S¹⁰ and C–N¹¹ functionalised products have been achieved using this strategy. Prior work on azine C(2)-functionalisation has suggested that a metal-coordinated N-oxide species is not necessarily an active catalytic intermediate.^{4b} However, a Rh^I-catalysed alkenylation of quino-line-N-oxide by Shibata¹² was the first method to demonstrate how the N-oxide could formally direct a C–H bond activation, through the generation of a rhodacycle intermediate, and deliver exclusive C(8)-H regioselectivity. This reactivity has been applied to a range of quino-line-N-oxide reactions, yielding C–C,^{6a,c,d,12,13} C–N¹⁴ and C–I¹⁴ functionalised products using Rh^{III}/Ir^{III}/Pd^{II} and Co^{III}-catalysts. Despite these advances, methods that utilise N-oxides as a formal directing group remain in their infancy. The success of Shibata's chemistry prompted us to consider the use of N-oxides in intermolecular hydroacylation.¹⁵ Azine aldehydes are challenging substrates in hydroacylation as the pyridyl nitrogen can prevent the formation of chelated rhodacycle intermediates, which are key for reaction progression in many hydroacylation systems.^{16,17} Catalyst inhibition can also be problematic. Jun and Lee previously established an intermolecular alkene hydroacylation with 2-pyridyl aldehydes, *via* the *in situ* formation of an aldimine intermediate (Scheme 1A).¹⁸ Respectable yields could only be obtained on

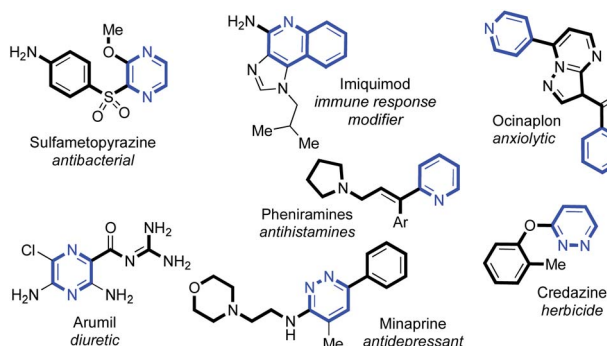
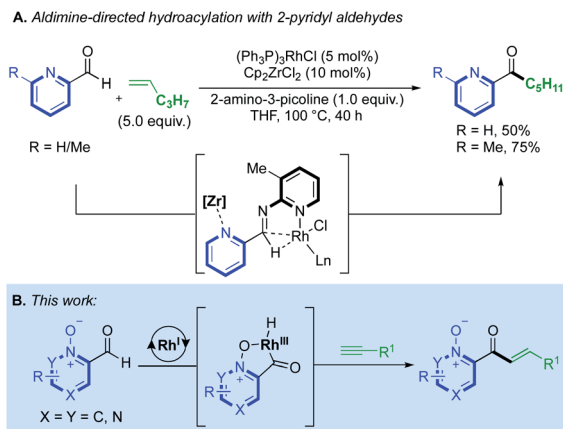


Fig. 1 A selection of C(2)-substituted azines present in biologically important compounds.

Chemistry Research Laboratory, University of Oxford, Mansfield Road, Oxford, OX1 3TA, UK. E-mail: michael.willis@chem.ox.ac.uk

† Electronic supplementary information (ESI) available. See DOI: 10.1039/d1sc03915f

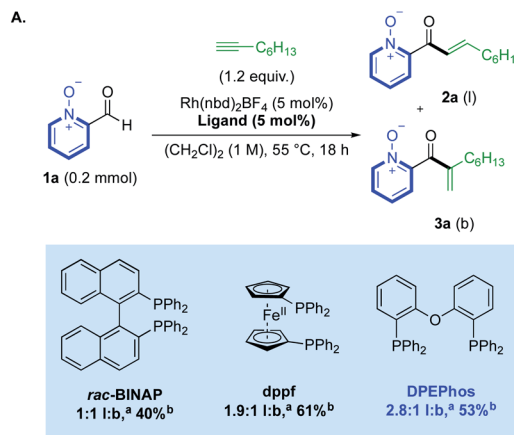


Scheme 1 (A) Challenges faced with pyridyl groups in intermolecular hydroacylation; (B) azine-*N*-oxides as a solution to this compromised reactivity.

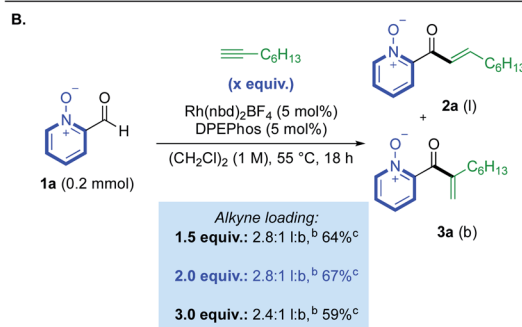
a single alkene example by hindering the disfavoured N-coordination of the 2-pyridyl group, either through the use of a Zr-additive or with a sterically obstructing *ortho*-methyl group. The utility of N-oxides as directing groups for aldehyde C–H activations in hydroacylation remains unexplored, and would provide a simple and attractive solution towards the challenges faced when using azines in hydroacylation. Herein, we report the first N-oxide directed hydroacylation of unactivated terminal alkynes using a range of azine aldehydes (Scheme 1B).

Results and discussion

We began our study by investigating the reaction between aldehyde **1a** and 1-octyne using Rh(I) catalysts. Our initial ligand evaluation showed that three ligands could produce promising yields: *rac*-BINAP, dpfp and DPEPhos (Scheme 2A). The high yield produced by the dpfp-derived catalyst is significant, as this ligand has previously promoted hydroacylation directed by a salicylaldehyde phenolate-anion,¹⁹ which is a coordinating group *iso*-electronic to the pyridine-*N*-oxide substrate **1a**. We decided to further study the result obtained using the DPEPhos-derived catalyst,²⁰ as it delivered the highest linear:branched (l:b) selectivity. Many reactions from the ligand assessment revealed full consumption of aldehyde **1a** after 18 h (see ESI, Section 3†), however, yields remained moderate. Pleasingly, increasing the loading of 1-octyne to 2.0 equivalents made a significant improvement in product yield to 67% (Scheme 2B). From this result, a higher yield could then be obtained by making sequential adjustments in scale, reaction concentration (M), and reaction time (h). We additionally investigated the use of alternative solvents; however, despite our efforts, no other solvent system provided an appropriate balance between yield and selectivity (see ESI, Section 3†). Control reactions established that some decomposition of both the aldehyde substrate, and enone products, was possible under the reaction conditions (see ESI, Section 6†). Rh(III)-derived catalysts were not effective in the present system, with N–O reduction products dominating.^{16d}



^a l:b regioselectivity determined by crude ¹H NMR spectroscopy; ^b Total ¹H NMR yield of both regioisomers with respect to ¹H NMR standard (methyl-3,5-dinitrobenzoate).



Entry	Sequential changes from above conditions ^a	l:b ^b	2a + 3a (%)
1	0.3 mmol aldehyde	2.8:1	57 ^c
2	1.25 M aldehyde concentration	3.1:1	73 ^c
3	6 h reaction time	2.9:1	79 ^c (73) ^d

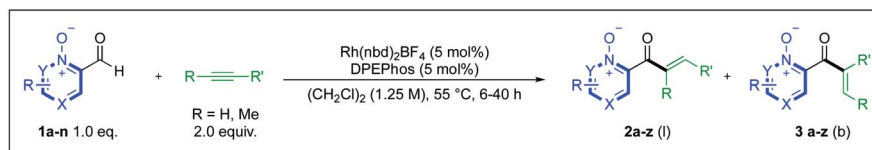
^a Using 2.0 equiv. of 1-octyne; ^b l:b regioselectivity determined by crude ¹H NMR spectroscopy; ^c Total ¹H NMR yield of both regioisomers with respect to ¹H NMR standard (methyl-3,5-dinitrobenzoate); ^d Total isolated yield of both regioisomers.

Scheme 2 (A) Initial ligand evaluation for reactivity. (B) Selected optimisation of hydroacylation reactivity.

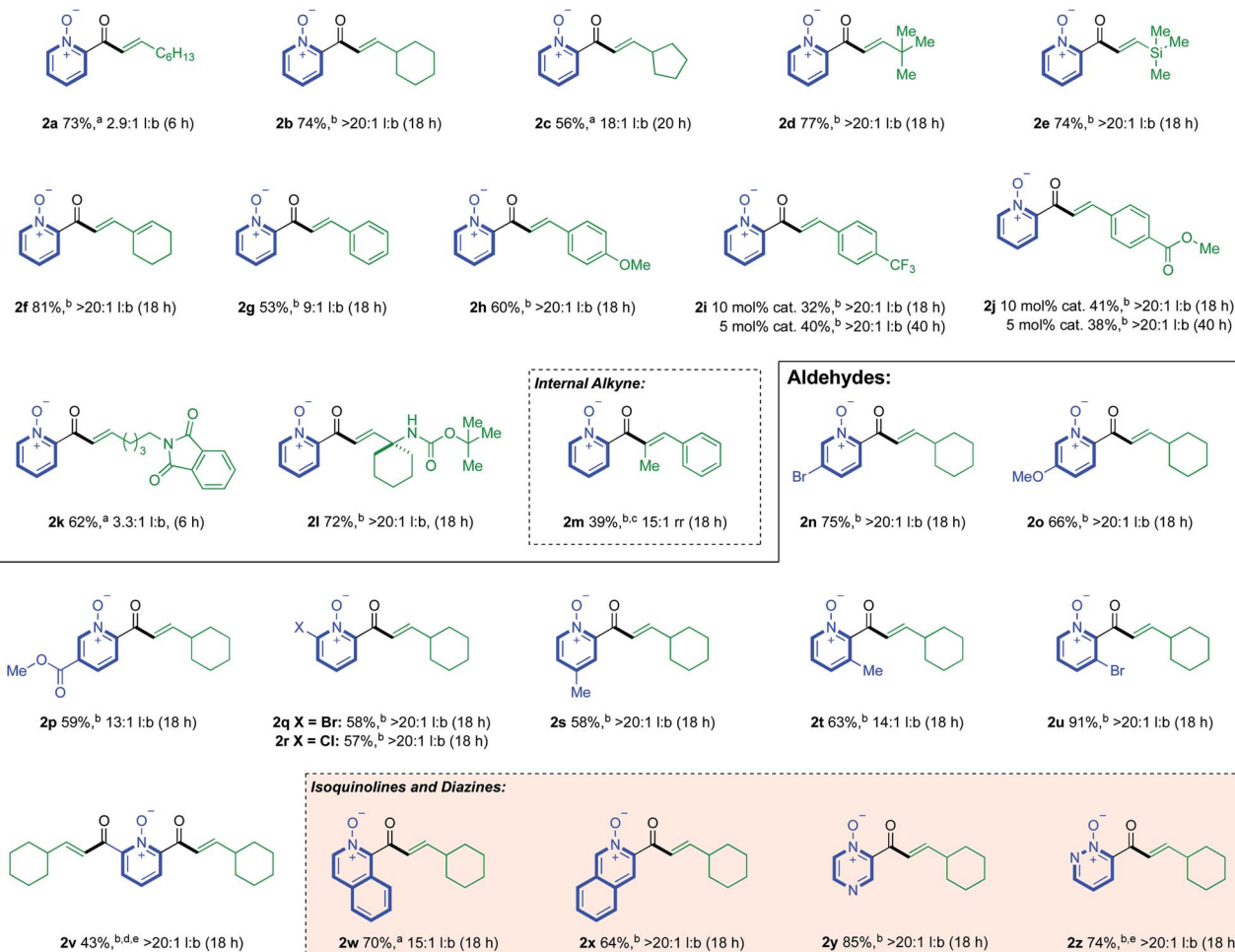
With optimised conditions established, these were then used to explore the reactivity of different alkyne substrates (Scheme 3). Although a return to the longer reaction duration was necessary for more sterically hindered aliphatic alkynes, we were delighted to observe a significant increase in linear regioselectivity, up to >20 : 1 l:b, in examples **2b–d**. TMS-acetylene reacted in a similar fashion to *t*-Bu-acetylene, delivering linear hydroacylation product **2e** in 74% and a >20 : 1 l:b ratio.

Cyclohexenyl substituted linear product **2f** provided the highest yield of 81%, with >20 : 1 l:b selectivity. Phenylacetylene proved to be a challenging substrate (**2g**); however, we could obtain >20 : 1 l:b selectivity by altering the substrate electronics (**2h–j**). For the electron-poor phenylacetylene substrates, full conversion to products **2i** and **2j** could only be achieved with a higher catalyst loading, or longer reaction duration (40 h). We next evaluated the efficacy of nitrogen-bearing alkynes as





Alkynes:

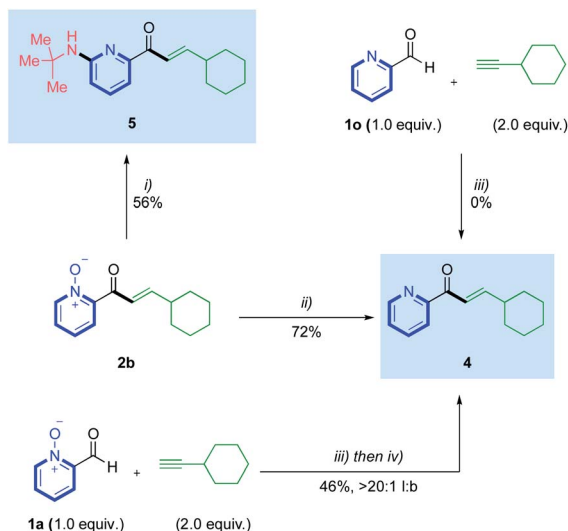


Scheme 3 Reaction scope of both alkyne and aldehyde components using 0.3 mmol of aldehyde **1**. ^aYield corresponds to the combined yield of both regioisomers. ^bYield corresponds to the isolated yield of a single regioisomer. ^cReaction temperature was 80 °C. ^dUsing 4.0 equiv. alkyne. ^eReactions were performed on a 0.2 mmol scale.

substrates, with a phthalimide-tethered alkyne (**2k**), and a cyclohexyl-substituted propargyl amine (**2l**) both working well. Internal alkynes were generally poor substrates, with both 3-octyne, and diphenylacetylene delivering only trace products. However, employing 1-propynylbenzene as substrate and reacting at 80 °C allowed 39% of trisubstituted-enone **2m** to be isolated (with 15 : 1 rr). Alkene substrates were unreactive (see ESI, Section 6†). We then turned our focus towards the scope of the aldehyde component, where ethynylcyclohexane was used as the alkyne coupling partner (Scheme 3). Substituents at the 5-position of the pyridine aldehyde provided excellent reactivity, with 5-bromo (**2n**), 5-methoxy (**2o**), and nicotinate (**2p**) groups providing the expected products in good yields. More sterically encumbered 6-halo-substituted aldehydes could also be used,

and delivered highly selective reactions (**2q** and **2r**). 4- and 3-Me-substituted examples **2s** and **2t** were obtained in similar yields to 5- and 6-substituted products, and a 3-bromo-substituted aldehyde gave linear enone **2u** in excellent yield and selectivity. A double-hydroacylation to deliver 2,6-bis-functionalised product **2v**, was achieved in 43%, with >20 : 1 l:b selectivity. The low reaction conversion for this example was attributed to the poor solubility of the 2,6-bis-aldehyde precursor. Moving away from the pyridine core, we found that 3-formyl-2-isoquinoline-oxide and 4-formyl-4-isoquinoline-oxide both delivered good reactivity, providing enones **2w** and **2x**, respectively. The aldehyde scope was expanded to include diazines, with pyrazine (**2y**) and pyridazine (**2z**) derived N-oxides working well. These two results are significant, as related free azine





Scheme 4 Access to free 2-pyridylic enones 4 and 5 from N-oxide deoxygenations; conditions: (i) Ts_2O (3.5 equiv.), $t\text{-BuNH}_2$ (8.0 equiv.), 2.5 : 1 PhCF_3 : CH_2Cl_2 , 30 °C, 18 h; (ii) PCl_3 (1.2 equiv.), toluene (0.2 M), rt, 15 min; (iii) $\text{Rh}(\text{nbd})_2\text{BF}_4$ (5 mol%), DPEPhos (5 mol%), (CH_2Cl_2) (1.25 M), 55 °C, 18 h; (iv) PCl_3 (1.2 equiv.), (CH_2Cl_2) (0.2 M), rt, 15 min.

aldehydes have previously been reported to be poorly reactive in hydroacylation chemistry.^{18,21}

With an effective hydroacylation using azine N-oxide aldehydes achieved, we then set out to confirm we could access the corresponding free 2-pyridyl motifs, through product derivatisation (Scheme 4). Deoxygenation of the N–O bond in hydroacylation product 2b was achieved using PCl_3 , delivering free pyridyl enone 4 in 72% yield. Previous literature accounts have reported various conditions that permit this deoxygenation in tandem with a non-catalytic C–H functionalization at the 6-position of the pyridine ring.²² Inspired by this work, we performed a deoxyamination reaction on enone 2b to form 6-aminopyridylic enone 5 in a respectable 56% yield. Accessing

the free 2-pyridyl enone directly from the starting N-oxide aldehyde, via an *in situ* reduction, was also achieved through a one-pot hydroacylation/deoxygenation sequence (Scheme 4). This used aldehyde 1a and ethynylcyclohexane, and yielded pyridyl enone 4 in 46%, >20 : 1 l:b. A control reaction between 2-formylpyridine 1o and ethynylcyclohexane, confirmed no reactivity, thus reinforcing the necessity for the N-oxide group in these transformations.

We also demonstrated how hydroacylation using N-Boc-propargylamine could be performed in tandem with subsequent cyclisation, achieved with stoichiometric *p*-TSA,²³ to generate pyrrolyl ligand 6, from a single reaction pot, in 39% yield and >20 : 1 l:b (Scheme 5A). Similar products can be synthesised through a pyridine-N-oxide-directed C(2)-H heteroarylation; however, our strategy prevents the formation of 2-/3-pyrrolyl-coupled regioisomeric mixtures which were observed by Tzschucke.²⁴ We additionally conducted a hydroacylation reaction on a larger 1.0 mmol scale, which provided clean conversion to *t*-Bu-substituted enone 2d in 83%, >20 : 1 l:b (Scheme 5B).

Conclusions

We have demonstrated that azine aldehyde N-oxides can be used as suitable substrates in intermolecular rhodium-catalysed hydroacylation reactions. Using milder temperatures than other equivalent $\text{Rh}^{\text{I/III}}$ -catalysed quinoline-N-oxide C(8)-H functionalisation reactions, this hydroacylation enables the coupling with unactivated terminal alkynes, generating the desired linear enone products in high regioselectivity. The ability for this methodology to tolerate diazines bearing a free nitrogen lone-pair, without the need for other additives, steric modifications or more complex directing groups, is testament to the method's potential synthetic application.

Data availability

Full experimental and characterisation data are provided as part of the ESI.†

Author contributions

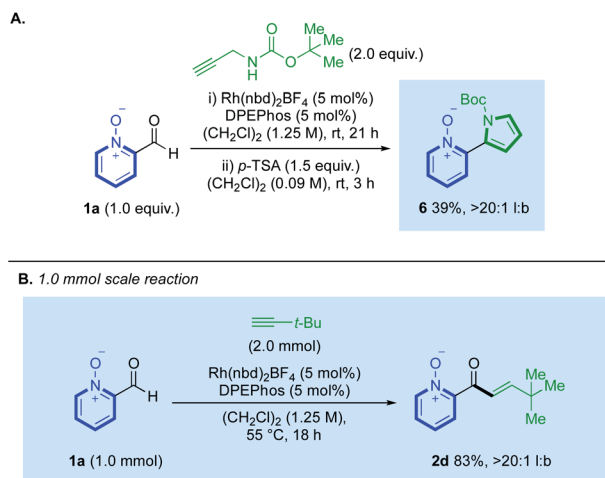
D. F. M. and J. K. performed the experiments and analysed the data. All authors contributed to the discussion and prepared the manuscript. MCW directed the project.

Conflicts of interest

There are no conflicts to declare.

Acknowledgements

DFM is grateful to the EPSRC Centre for Doctoral Training in Synthesis for Biology and Medicine (EP/L015838/1) for a studentship, and the generous support by GlaxoSmithKline, Vertex, AstraZeneca, Diamond Light Source, Defence Science



Scheme 5 (A) A two-step one-pot hydroacylation/cyclisation towards pyrrolyl ligand 6; (B) employment of aldehyde 1a on a 1.0 mmol scale.



and Technology Laboratory, Evotec, Janssen, Novartis, Pfizer, Syngenta, Takeda, and UCB is gratefully acknowledged.

Notes and references

- (a) I. Mohd and A. Mohammad, *Russ. J. Bioorg. Chem.*, 2020, **46**, 745–767; (b) M. M. Heravi and V. Zadsirjan, *RSC Adv.*, 2020, **10**, 44247–44311; (c) V. Nosálová, K. Drábíková, V. Jančinová, R. Nosál, T. Mačičková, J. Pečivová, J. Nedelčevová and R. Sotníková, *Inflammation Res.*, 2009, **58**, 68–69.
- A. Gomtsyan, *Chem. Heterocycl. Compd.*, 2012, **48**, 7–10.
- (a) C.-c. Arylations, X. A. F. Cook, A. D. Gombert, J. McKnight, R. E. Pantaine and M. C. Willis, *Angew. Chem., Int. Ed.*, 2021, **60**, 11068–11091; (b) E. N. Da Silva Júnior, G. A. M. Jardim, R. S. Gomes, Y. F. Liang and L. Ackermann, *Chem. Commun.*, 2018, **54**, 7398–7411; (c) Z. Chen, B. Wang, J. Zhang, W. Yu, Z. Liu and Y. Zhang, *Org. Chem. Front.*, 2015, **2**, 1107–1295; (d) G. Yan, A. J. Borah and M. Yang, *Adv. Synth. Catal.*, 2014, **356**, 2375–2394.
- (a) L. C. Campeau, D. R. Stuart, J. P. Leclerc, M. Bertrand-Laperle, E. Villemure, H. Y. Sun, S. Lasserre, N. Guimond, M. Lecavallier and K. Fagnou, *J. Am. Chem. Soc.*, 2009, **131**, 3291–3306; (b) H. C. Seung, J. H. Seung and S. Chang, *J. Am. Chem. Soc.*, 2008, **130**, 9254–9256.
- J. Wu, X. Cui, L. Chen, G. Jiang and Y. Wu, *J. Am. Chem. Soc.*, 2009, **131**, 13888–13889.
- (a) N. Barsu, M. Sen, J. R. Premkumar and B. Sundararaju, *Chem. Commun.*, 2016, **52**, 1338–1341; (b) R. Odani, K. Hirano, T. Satoh and M. Miura, *J. Org. Chem.*, 2015, **80**, 2384–2391; (c) X. Zhang, Z. Qi and X. Li, *Angew. Chem., Int. Ed.*, 2014, **53**, 10794–10798; (d) U. Sharma, Y. Park and S. Chang, *J. Org. Chem.*, 2014, **79**, 9899–9906.
- (a) Y. Tan, F. Barrios-Landeros and J. F. Hartwig, *J. Am. Chem. Soc.*, 2012, **134**, 3683–3686; (b) H. Y. Sun, S. I. Gorelsky, D. R. Stuart, L. C. Campeau and K. Fagnou, *J. Org. Chem.*, 2010, **75**, 8180–8189.
- (a) O. V. Larionov, D. Stephens, A. Mfuh and G. Chavez, *Org. Lett.*, 2014, **16**, 864–867; (b) Z. Wu, C. Pi, X. Cui, J. Bai and Y. Wu, *Adv. Synth. Catal.*, 2013, **355**, 1971–1976; (c) W. Mai, J. Yuan, Z. Li, G. Sun and L. Qu, *Synlett*, 2012, 145–149; (d) F. Gosselin, S. J. Savage, N. Blaquiére and S. T. Staben, *Org. Lett.*, 2012, **14**, 862–865; (e) M. P. Huestis and K. Fagnou, *Org. Lett.*, 2009, **11**, 1357–1360; (f) H. Q. Do, R. M. K. Khan and O. Daugulis, *J. Am. Chem. Soc.*, 2008, **130**, 15185–15192; (g) K. S. Kanyiva, Y. Nakao and T. Hiyama, *Angew. Chem., Int. Ed.*, 2007, **46**, 8872–8874; (h) L. C. Campeau, S. Rousseaux and K. Fagnou, *J. Am. Chem. Soc.*, 2005, **127**, 18020–18021; (i) J. R. Huckins, E. A. Bercot, O. R. Thiel, T. L. Hwang and M. M. Bio, *J. Am. Chem. Soc.*, 2013, **135**, 14492–14495.
- X. Chen, C. Zhu, X. Cui and Y. Wu, *Chem. Commun.*, 2013, **49**, 6900–6902.
- Z. Wu, H. Song, X. Cui, C. Pi, W. Du and Y. Wu, *Org. Lett.*, 2013, **15**, 1270–1273.
- (a) G. Li, C. Jia and K. Sun, *Org. Lett.*, 2013, **15**, 5198–5201; (b) C. Zhu, M. Yi, D. Wei, X. Chen, Y. Wu and X. Cui, *Org. Lett.*, 2014, **16**, 1840–1843.
- T. Shibata and Y. Matsuo, *Adv. Synth. Catal.*, 2014, **356**, 1516–1520.
- (a) J. Jeong, P. Patel, H. Hwang and S. Chang, *Org. Lett.*, 2014, **16**, 4598–4601; (b) K. Shin, S. W. Park and S. Chang, *J. Am. Chem. Soc.*, 2015, **137**, 8584–8592; (c) D. E. Stephens, J. Lakey-Beitia, A. C. Atesin, T. A. Ateşin, G. Chavez, H. D. Arman and O. V. Larionov, *ACS Catal.*, 2015, **5**, 167–175; (d) D. E. Stephens, J. Lakey-Beitia, G. Chavez, C. Ilie, H. D. Arman and O. V. Larionov, *Chem. Commun.*, 2015, **51**, 9507–9510; (e) D. Kalsi, R. A. Laskar, N. Barsu, J. R. Premkumar and B. Sundararaju, *Org. Lett.*, 2016, **18**, 4198–4201; (f) B. Wang, C. Li and H. Liu, *Adv. Synth. Catal.*, 2017, **359**, 3029–3034; (g) C. You, C. Pi, Y. Wu and X. Cui, *Adv. Synth. Catal.*, 2018, **360**, 4068–4072; (h) C. M. R. Volla, R. K. Shukla, A. M. Nair and S. Khan, *Angew. Chem., Int. Ed.*, 2020, **59**, 2–9.
- H. Hwang, J. Kim, J. Jeong and S. Chang, *J. Am. Chem. Soc.*, 2014, **136**, 10770–10776.
- (a) R. Guo and G. Zhang, *Synlett*, 2018, **29**, 1801–1806; (b) W. W. Chen and M. H. Xu, *Org. Biomol. Chem.*, 2017, **15**, 1029–1050; (c) A. Ghosh, K. F. Johnson, K. L. Vickerman, J. A. Walker and L. M. Stanley, *Org. Chem. Front.*, 2016, **3**, 639–644; (d) J. C. Leung and M. J. Krische, *Chem. Sci.*, 2012, **3**, 2202–2209; (e) G. Rousseau and B. Breit, *Angew. Chem., Int. Ed.*, 2011, **50**, 2450–2494; (f) M. C. Willis, *Chem. Rev.*, 2010, **110**, 725–748; (g) C. H. Jun, E. A. Jo and J. W. Park, *Eur. J. Org. Chem.*, 2007, 1869–1881; (h) R. T. Davison, E. L. Kuker and V. M. Dong, *Acc. Chem. Res.*, 2021, **54**, 1236–1250.
- (a) H. Lee and C. H. Jun, *Bull. Korean Chem. Soc.*, 1995, **16**, 66–68; (b) T. J. Coxon, M. Fernandez, J. Barwick-Silk, A. I. McKay, L. E. Britton, A. S. Weller and M. C. Willis, *J. Am. Chem. Soc.*, 2017, **139**, 10142–10149; (c) M. Castaing, S. L. Wason, B. Estepa, J. F. Hooper and M. C. Willis, *Angew. Chem., Int. Ed.*, 2013, **52**, 13280–13283; (d) T. Zhang, Z. Qi, X. Zhang, L. Wu and X. Li, *Chem.-Eur. J.*, 2014, **20**, 3283–3287; (e) R. N. Straker, M. Formica, J. D. Lupton, J. Niu and M. C. Willis, *Tetrahedron*, 2018, **74**, 5408–5414; (f) C.-H. Jun, D.-Y. Lee, H. Lee and J.-B. Hong, *Angew. Chem., Int. Ed.*, 2000, **39**, 3070–3072; (g) J. F. Hooper, S. Seo, F. R. Truscott, J. D. Neuhaus and M. C. Willis, *J. Am. Chem. Soc.*, 2016, **138**, 1630–1634; (h) A. B. Chaplin, J. F. Hooper, A. S. Weller and M. C. Willis, *J. Am. Chem. Soc.*, 2012, **134**, 4885–4897.
- For an example of a Ru-catalysed hydroesterification process that uses a pyridyl-directing group, see: Y. Na, S. Ko, L. K. Hwang and S. Chang, *Tetrahedron Lett.*, 2003, **44**, 4475–4478.
- C. H. Jun, D. Y. Lee and J. B. Hong, *Tetrahedron Lett.*, 1997, **38**, 6673–6676.
- (a) X. W. Du and L. M. Stanley, *Org. Lett.*, 2015, **17**, 3276–3279; (b) K. Kokubo, K. Matsumasa, Y. Nishinaka, M. Miura and M. Nomura, *Bull. Chem. Soc. Jpn.*, 1999, **72**, 303–311; (c) K. Kokubo, K. Matsumasa, M. Miura and



- M. Nomura, *J. Org. Chem.*, 1997, **62**, 4564–4565; (d) M. von Delius, C. M. Le and V. M. Dong, *J. Am. Chem. Soc.*, 2012, **134**, 15022–15032.
- 20 G. L. Moxham, H. E. Randell-Sly, S. K. Brayshaw, R. L. Woodward, A. S. Weller and M. C. Willis, *Angew. Chem., Int. Ed.*, 2006, **45**, 7618–7622.
- 21 Although the N-oxide from quinoline-8-carboxaldehyde was unreactive in the present chemistry (it would require a 6-membered chelate), the parent aldehyde has been used in a stoichiometric Rh-promoted hydroacylation: J. W. Suggs, *J. Am. Chem. Soc.*, 1978, **100**, 640–641.
- 22 A. V. Kutasevich, V. P. Perevalov and V. S. Mityanov, *Eur. J. Org. Chem.*, 2021, **2021**, 357–373.
- 23 M. K. Majhail, P. M. Ylioja and M. C. Willis, *Chem.–Eur. J.*, 2016, **22**, 7879–7884.
- 24 S. Liu and C. C. Tzschucke, *Eur. J. Org. Chem.*, 2016, 3509–3513.

