



Cochrane
Library

Cochrane Database of Systematic Reviews

Adverse events in people taking macrolide antibiotics versus placebo for any indication (Review)

Hansen MP, Scott AM, McCullough A, Thorning S, Aronson JK, Beller EM, Glasziou PP, Hoffmann TC, Clark J, Del Mar CB

Hansen MP, Scott AM, McCullough A, Thorning S, Aronson JK, Beller EM, Glasziou PP, Hoffmann TC, Clark J, Del Mar CB.

Adverse events in people taking macrolide antibiotics versus placebo for any indication.

Cochrane Database of Systematic Reviews 2019, Issue 1. Art. No.: CD011825.

DOI: 10.1002/14651858.CD011825.pub2.

www.cochranelibrary.com

TABLE OF CONTENTS

HEADER	1
ABSTRACT	1
PLAIN LANGUAGE SUMMARY	3
SUMMARY OF FINDINGS FOR THE MAIN COMPARISON	4
BACKGROUND	6
OBJECTIVES	7
METHODS	7
Figure 1.	9
RESULTS	12
Figure 2.	15
Figure 3.	16
ADDITIONAL SUMMARY OF FINDINGS	21
DISCUSSION	23
AUTHORS' CONCLUSIONS	24
ACKNOWLEDGEMENTS	25
REFERENCES	25
CHARACTERISTICS OF STUDIES	47
DATA AND ANALYSES	265
Analysis 1.1. Comparison 1 Cardiac disorders, Outcome 1 Cardiac disorders.	268
Analysis 2.1. Comparison 2 Ear and labyrinth disorders, Outcome 1 Hearing loss.	269
Analysis 3.1. Comparison 3 Gastrointestinal disorders, Outcome 1 Nausea.	270
Analysis 3.2. Comparison 3 Gastrointestinal disorders, Outcome 2 Nausea - subgroup analysis by macrolide.	271
Analysis 3.3. Comparison 3 Gastrointestinal disorders, Outcome 3 Nausea - subgroup analysis by route of administration.	273
Analysis 3.4. Comparison 3 Gastrointestinal disorders, Outcome 4 Vomiting.	275
Analysis 3.5. Comparison 3 Gastrointestinal disorders, Outcome 5 Vomiting - subgroup analysis by macrolide.	276
Analysis 3.6. Comparison 3 Gastrointestinal disorders, Outcome 6 Vomiting - subgroup analysis by route of administration.	277
Analysis 3.7. Comparison 3 Gastrointestinal disorders, Outcome 7 Nausea and vomiting.	278
Analysis 3.8. Comparison 3 Gastrointestinal disorders, Outcome 8 Abdominal pain.	279
Analysis 3.9. Comparison 3 Gastrointestinal disorders, Outcome 9 Abdominal pain - subgroup analysis by macrolide.	280
Analysis 3.10. Comparison 3 Gastrointestinal disorders, Outcome 10 Diarrhoea.	282
Analysis 3.11. Comparison 3 Gastrointestinal disorders, Outcome 11 Diarrhoea - subgroup analysis by macrolide.	284
Analysis 3.12. Comparison 3 Gastrointestinal disorders, Outcome 12 Gastrointestinal disorders not otherwise specified.	286
Analysis 3.13. Comparison 3 Gastrointestinal disorders, Outcome 13 Gastrointestinal disorders not otherwise specified - subgroup analysis by macrolide.	287
Analysis 4.1. Comparison 4 Nervous system disorders, Outcome 1 Dizziness.	289
Analysis 4.2. Comparison 4 Nervous system disorders, Outcome 2 Headache.	290
Analysis 4.3. Comparison 4 Nervous system disorders, Outcome 3 Taste disturbance.	291
Analysis 5.1. Comparison 5 Skin and subcutaneous tissue disorders, Outcome 1 Itching.	292
Analysis 5.2. Comparison 5 Skin and subcutaneous tissue disorders, Outcome 2 Rash.	293
Analysis 6.1. Comparison 6 General disorders and administration site conditions, Outcome 1 Fever.	294
Analysis 7.1. Comparison 7 Hepatobiliary disorders, Outcome 1 Hepatobiliary disorders.	295
Analysis 8.1. Comparison 8 Infections and infestations, Outcome 1 Blood infection.	296
Analysis 8.2. Comparison 8 Infections and infestations, Outcome 2 Respiratory tract infections.	297
Analysis 8.3. Comparison 8 Infections and infestations, Outcome 3 Skin and soft tissue infections.	298
Analysis 9.1. Comparison 9 Investigations, Outcome 1 Change in liver enzymes.	299
Analysis 10.1. Comparison 10 Metabolism and nutrition disorders, Outcome 1 Appetite lost.	300
Analysis 11.1. Comparison 11 Respiratory, thoracic, and mediastinal disorders, Outcome 1 Cough.	301
Analysis 11.2. Comparison 11 Respiratory, thoracic, and mediastinal disorders, Outcome 2 Respiratory symptoms not otherwise specified.	302
Analysis 11.3. Comparison 11 Respiratory, thoracic, and mediastinal disorders, Outcome 3 Wheezing.	303

Analysis 12.1. Comparison 12 Deaths, Outcome 1 Deaths - overall.	304
Analysis 12.2. Comparison 12 Deaths, Outcome 2 Deaths - subgroup analysis by type of macrolide.	306
Analysis 12.3. Comparison 12 Deaths, Outcome 3 Deaths - subgroup analysis by route of administration.	309
ADDITIONAL TABLES	311
APPENDICES	323
CONTRIBUTIONS OF AUTHORS	326
DECLARATIONS OF INTEREST	326
SOURCES OF SUPPORT	327
DIFFERENCES BETWEEN PROTOCOL AND REVIEW	327

Adverse events in people taking macrolide antibiotics versus placebo for any indication

Malene Plejdrup Hansen¹, Anna M Scott², Amanda McCullough², Sarah Thorning³, Jeffrey K Aronson⁴, Elaine M Beller², Paul P Glasziou², Tammy C Hoffmann², Justin Clark², Chris B Del Mar²

¹Center for General Practice at Aalborg University, Aalborg, Denmark. ²Centre for Research in Evidence-Based Practice (CREBP), Bond University, Gold Coast, Australia. ³GCUH Library, Gold Coast Hospital and Health Service, Southport, Australia. ⁴Nuffield Department of Primary Care Health Sciences, Oxford University, Oxford, UK

Contact address: Malene Plejdrup Hansen, Center for General Practice at Aalborg University, Fyrkildevvej 7, Aalborg, 9220, Denmark. mph@dcm.aau.dk, mpha@sund.ku.dk.

Editorial group: Cochrane Acute Respiratory Infections Group.

Publication status and date: New, published in Issue 1, 2019.

Citation: Hansen MP, Scott AM, McCullough A, Thorning S, Aronson JK, Beller EM, Glasziou PP, Hoffmann TC, Clark J, Del Mar CB. Adverse events in people taking macrolide antibiotics versus placebo for any indication. *Cochrane Database of Systematic Reviews* 2019, Issue 1. Art. No.: CD011825. DOI: 10.1002/14651858.CD011825.pub2.

Copyright © 2019 The Cochrane Collaboration. Published by John Wiley & Sons, Ltd.

ABSTRACT

Background

Macrolide antibiotics (macrolides) are among the most commonly prescribed antibiotics worldwide and are used for a wide range of infections. However, macrolides also expose people to the risk of adverse events. The current understanding of adverse events is mostly derived from observational studies, which are subject to bias because it is hard to distinguish events caused by antibiotics from events caused by the diseases being treated. Because adverse events are treatment-specific, rather than disease-specific, it is possible to increase the number of adverse events available for analysis by combining randomised controlled trials (RCTs) of the same treatment across different diseases.

Objectives

To quantify the incidences of reported adverse events in people taking macrolide antibiotics compared to placebo for any indication.

Search methods

We searched the Cochrane Central Register of Controlled Trials (CENTRAL), which includes the Cochrane Acute Respiratory Infections Group Specialised Register (2018, Issue 4); MEDLINE (Ovid, from 1946 to 8 May 2018); Embase (from 2010 to 8 May 2018); CINAHL (from 1981 to 8 May 2018); LILACS (from 1982 to 8 May 2018); and Web of Science (from 1955 to 8 May 2018). We searched clinical trial registries for current and completed trials (9 May 2018) and checked the reference lists of included studies and of previous Cochrane Reviews on macrolides.

Selection criteria

We included RCTs that compared a macrolide antibiotic to placebo for any indication. We included trials using any of the four most commonly used macrolide antibiotics: azithromycin, clarithromycin, erythromycin, or roxithromycin. Macrolides could be administered by any route. Concomitant medications were permitted provided they were equally available to both treatment and comparison groups.

Data collection and analysis

Two review authors independently extracted and collected data. We assessed the risk of bias of all included studies and the quality of evidence for each outcome of interest. We analysed specific adverse events, deaths, and subsequent carriage of macrolide-resistant bacteria separately. The study participant was the unit of analysis for each adverse event. Any specific adverse events that occurred in 5% or more of any group were reported. We undertook a meta-analysis when three or more included studies reported a specific adverse event.

Main results

We included 183 studies with a total of 252,886 participants (range 40 to 190,238). The indications for macrolide antibiotics varied greatly, with most studies using macrolides for the treatment or prevention of either acute respiratory tract infections, cardiovascular diseases, chronic respiratory diseases, gastrointestinal conditions, or urogynaecological problems. Most trials were conducted in secondary care settings. Azithromycin and erythromycin were more commonly studied than clarithromycin and roxithromycin.

Most studies (89%) reported some adverse events or at least stated that no adverse events were observed.

Gastrointestinal adverse events were the most commonly reported type of adverse event. Compared to placebo, macrolides caused more diarrhoea (odds ratio (OR) 1.70, 95% confidence interval (CI) 1.34 to 2.16; low-quality evidence); more abdominal pain (OR 1.66, 95% CI 1.22 to 2.26; low-quality evidence); and more nausea (OR 1.61, 95% CI 1.37 to 1.90; moderate-quality evidence). Vomiting (OR 1.27, 95% CI 1.04 to 1.56; moderate-quality evidence) and gastrointestinal disorders not otherwise specified (NOS) (OR 2.16, 95% CI 1.56 to 3.00; moderate-quality evidence) were also reported more often in participants taking macrolides compared to placebo.

The number of additional people (absolute difference in risk) who experienced adverse events from macrolides was: gastrointestinal disorders NOS 85/1000; diarrhoea 72/1000; abdominal pain 62/1000; nausea 47/1000; and vomiting 23/1000.

The number needed to treat for an additional harmful outcome (NNTH) ranged from 12 (95% CI 8 to 23) for gastrointestinal disorders NOS to 17 (9 to 47) for abdominal pain; 19 (12 to 33) for diarrhoea; 19 (13 to 30) for nausea; and 45 (22 to 295) for vomiting.

There was no clear consistent difference in gastrointestinal adverse events between different types of macrolides or route of administration.

Taste disturbances were reported more often by participants taking macrolide antibiotics, although there were wide confidence intervals and moderate heterogeneity (OR 4.95, 95% CI 1.64 to 14.93; $I^2 = 46\%$; low-quality evidence).

Compared with participants taking placebo, those taking macrolides experienced hearing loss more often, however only four studies reported this outcome (OR 1.30, 95% CI 1.00 to 1.70; $I^2 = 0\%$; low-quality evidence).

We did not find any evidence that macrolides caused more cardiac disorders (OR 0.87, 95% CI 0.54 to 1.40; very low-quality evidence); hepatobiliary disorders (OR 1.04, 95% CI 0.27 to 4.09; very low-quality evidence); or changes in liver enzymes (OR 1.56, 95% CI 0.73 to 3.37; very low-quality evidence) compared to placebo.

We did not find any evidence that appetite loss, dizziness, headache, respiratory symptoms, blood infections, skin and soft tissue infections, itching, or rashes were reported more often by participants treated with macrolides compared to placebo.

Macrolides caused less cough (OR 0.57, 95% CI 0.40 to 0.80; moderate-quality evidence) and fewer respiratory tract infections (OR 0.70, 95% CI 0.62 to 0.80; moderate-quality evidence) compared to placebo, probably because these are not adverse events, but rather characteristics of the indications for the antibiotics. Less fever (OR 0.73, 95% CI 0.54 to 1.00; moderate-quality evidence) was also reported by participants taking macrolides compared to placebo, although these findings were non-significant.

There was no increase in mortality in participants taking macrolides compared with placebo (OR 0.96, 95% CI 0.87 to 1.06; $I^2 = 11\%$; low-quality evidence).

Only 24 studies (13%) provided useful data on macrolide-resistant bacteria. Macrolide-resistant bacteria were more commonly identified among participants immediately after exposure to the antibiotic. However, differences in resistance thereafter were inconsistent.

Pharmaceutical companies supplied the trial medication or funding, or both, for 91 trials.

Authors' conclusions

The macrolides as a group clearly increased rates of gastrointestinal adverse events. Most trials made at least some statement about adverse events, such as "none were observed". However, few trials clearly listed adverse events as outcomes, reported on the methods

used for eliciting adverse events, or even detailed the numbers of people who experienced adverse events in both the intervention and placebo group. This was especially true for the adverse event of bacterial resistance.

PLAIN LANGUAGE SUMMARY

Adverse events in people taking macrolide antibiotics

Review question

We wanted to find out if people treated with a macrolide antibiotic experienced more adverse events than those treated with placebo.

Background

Macrolide antibiotics are a group of antibiotics that are commonly used to treat both acute and chronic infections. The four most frequently used macrolides are: azithromycin, clarithromycin, erythromycin, and roxithromycin. People taking macrolide antibiotics are at risk of experiencing adverse events such as nausea, diarrhoea, or rash.

Search date

We searched the literature up to May 2018.

Study characteristics

We included 183 studies with a total of 252,886 participants. Most studies were conducted in the hospital setting. Azithromycin and erythromycin were more commonly studied than clarithromycin and roxithromycin. Most studies (89%) reported some adverse events, or at least stated that no adverse events were observed.

Study funding sources

Drug companies supplied trial medications or funding, or both, in 91 studies. Funding sources were unclear in 59 studies.

Key results

People treated with a macrolide antibiotic experienced gastrointestinal adverse events such as nausea, vomiting, abdominal pain, and diarrhoea more often than those treated with placebo.

Taste disturbances were reported more often by people taking macrolides than those taking a placebo. However, as very few studies reported on these adverse events, these results should be interpreted with caution.

Hearing loss was reported more often by people taking macrolide antibiotics, however only four studies reported this outcome.

Macrolides caused less cough and fewer respiratory tract infections than placebo.

We did not find any evidence that macrolides caused more cardiac disorders, liver disorders, blood infections, skin and soft tissue infections, changes in liver enzymes, appetite loss, dizziness, headache, respiratory symptoms, itching, or rashes than placebo.

We did not find more deaths in people treated with macrolides than in those treated with placebo.

Very limited information was available to assess if people treated with a macrolide antibiotic were at greater risk of developing resistant bacteria than those treated with placebo. However, bacteria that did not respond to macrolide antibiotics were more commonly identified immediately after treatment in people taking a macrolide than in those taking a placebo, but differences in resistance thereafter were inconsistent.

Quality of the evidence

The quality of the evidence ranged from very low (cardiac disorders, change in liver enzymes, liver disorders) to low (abdominal pain, death, diarrhoea, dizziness, hearing loss, skin and soft tissue infections, taste disturbance, wheeze) to moderate (appetite loss, blood infection, cough, fever, headache, itching, nausea, rash, respiratory symptoms, respiratory tract infections, vomiting).

SUMMARY OF FINDINGS FOR THE MAIN COMPARISON *[Explanation]*

Gastrointestinal adverse events in people taking macrolide antibiotics versus placebo for any indication						
Patient or population: any indication Setting: any setting Intervention: macrolide antibiotics (azithromycin, clarithromycin, erythromycin, or roxithromycin, administered by any route) Comparison: placebo						
Outcomes	Anticipated absolute effects* (95% CI)		Relative effect (95% CI)	No of participants (studies)	Quality of the evidence (GRADE)	Comments
	Risk with placebo	Risk with macrolide antibiotics				
Gastrointestinal disorders not otherwise specified	90 per 1000	176 per 1000 (133 to 228)	OR 2.16 (1.56 to 3.00)	3295 (23 RCTs)	⊕⊕⊕○ MODERATE ¹	NNTH = 12
Abdominal pain	114 per 1000	176 per 1000 (135 to 225)	OR 1.66 (1.22 to 2.26)	7776 (23 RCTs)	⊕⊕○○ LOW ¹²	NNTH = 17
Diarrhoea	89 per 1000	143 per 1000 (116 to 175)	OR 1.70 (1.34 to 2.16)	23,754 (37 RCTs)	⊕⊕○○ LOW ¹²	NNTH = 19
Nausea	107 per 1000	162 per 1000 (142 to 186)	OR 1.61 (1.37 to 1.90)	14,983 (28 RCTs)	⊕⊕⊕○ MODERATE ¹	NNTH = 19
Vomiting	94 per 1000	117 per 1000 (98 to 140)	OR 1.27 (1.04 to 1.56)	5328 (15 RCTs)	⊕⊕⊕○ MODERATE ¹	NNTH = 45
<p>*The risk in the intervention group (and its 95% confidence interval) is based on the assumed risk in the comparison group and the relative effect of the intervention (and its 95% CI).</p> <p>CI: confidence interval; NNTH: number needed to treat for an additional harmful outcome; OR: odds ratio; RCT: randomised controlled trial</p>						

GRADE Working Group grades of evidence

High quality: Further research is very unlikely to change our confidence in the estimate of effect.

Moderate quality: Further research is likely to have an important impact on our confidence in the estimate of effect and may change the estimate.

Low quality: Further research is very likely to have an important impact on our confidence in the estimate of effect and is likely to change the estimate.

Very low quality: We are very uncertain about the estimate.

¹Downgraded one level due to imprecision. The outcome was reported in only a small proportion of the included studies.

²Downgraded one level due to inconsistency. $I^2 = 59\%$ for abdominal pain, $I^2 = 74\%$ for diarrhoea.

BACKGROUND

Description of the condition

Macrolide antibiotics, often referred to as macrolides, are among the most commonly prescribed antibiotics worldwide. Macrolides are often prescribed for the treatment of acute upper and lower respiratory infections (Laopaiboon 2015; van Driel 2016), pelvic inflammatory disease (Savaris 2017), skin and soft tissue infections (Dalal 2017), and to eradicate *Helicobacter pylori* (Ford 2016). Macrolides are frequently the drug of choice for people allergic to penicillin.

As well as antibiotic activity, macrolides have anti-inflammatory and immunomodulatory activity (Spagnolo 2013), and are used to treat several chronic respiratory tract conditions such as diffuse panbronchiolitis (Lin 2015), cystic fibrosis (Southern 2012), bronchiectasis (Hnin 2015), asthma (Kew 2015), and chronic rhinosinusitis (Head 2016). Long-term therapy has also been used for decades for the treatment of acne vulgaris, using both the antibacterial and anti-inflammatory effects of macrolides (Dawson 2013). There are various other indications for treatment with macrolide antibiotics, such as gastroparesis (Enweluzo 2013), trachoma (Evans 2011), typhoid fever (Chandey 2012), and preventing *Mycobacterium avium* complex infection in people with HIV infection (Uthman 2013). Several other indications exist or are being tested.

Description of the intervention

Erythromycin, the first discovered macrolide antibiotic, has been in use since the early 1950s. A series of semisynthetic compounds were subsequently developed, with clarithromycin, roxithromycin, and azithromycin being the most commonly used clinically (Zuckerman 2009). The availability of these new macrolides has substantially reduced the use of erythromycin over recent years, as they have greater acid stability in the digestive tract, improved oral bioavailability, longer half-lives, and diminished gastrointestinal adverse reactions (Dougherty 2012). In general, macrolides have a moderately broad spectrum of activity, which includes most gram-positive but only selected gram-negative organisms, as well as several bacteria responsible for intracellular infections, such as *Mycoplasma* spp, *Chlamydia* spp, and *Legionella* spp. Azithromycin has more potent antibacterial activity against gram-negative organisms than erythromycin and has an exceptional ability to accumulate inside eukaryotic cells, resulting in a favourable profile against intracellular bacteria (Zuckerman 2009).

In the USA, macrolides are the most commonly prescribed antibiotics together with penicillins (Hicks 2013). In Europe, macrolides are also among the most commonly prescribed antibiotics in the community (ECDC 2017a). However, resistance to macrolides has become a major problem, and macrolides are no longer always

effective in treating common infections, such as community-acquired pneumonia (ECDC 2017b).

How the intervention might work

The most commonly used therapeutic macrolides are characterised by a 14-, 15- or 16-membered lactone ring, to which one or more sugars are attached (Dinos 2017). Macrolides are considered as bacteriostatic antibiotics. Macrolides are protein synthesis inhibitors, exerting their antimicrobial effect by preventing the bacterial ribosome from translating its messenger ribonucleic acid (RNA) into new proteins (Dougherty 2012). The immunomodulatory properties of macrolides are related to the lactone ring and are seen with the 14-membered ring macrolides (erythromycin, clarithromycin, and roxithromycin) and the 15-membered ring macrolides (azithromycin) (Spagnolo 2013). Although the precise mechanism of the immunomodulatory properties is unknown, it has been proposed that macrolides attenuate mucous hypersecretion, reduce production of pro-inflammatory cytokines, and have a suppressive effect on lymphocytic activity (Sadarangani 2015). Taking macrolides also exposes people to the risk of various adverse events. For example, gastrointestinal adverse reactions such as abdominal pain, nausea, vomiting, and diarrhoea are common. The mechanism underlying these reactions is believed to be partly motilin-receptor agonism and consequently stimulation of stomach and gut motility (Abu-Gharbieh 2004). Ototoxicity (hearing loss and tinnitus) and hepatotoxicity (e.g. raised liver enzymes, hepatitis, and intrahepatic cholestasis) have also been reported in people taking macrolides. Headache, taste disturbances, and haematologic toxicity such as leukopenia, thrombocytopenia, agranulocytosis, neutropenia, and neutrophilia are also seen. Allergic reactions such as eosinophilia, fever, and rashes are rarely reported, as is *Candida* overgrowth and pseudomembranous enterocolitis caused by *Clostridium difficile* (Dougherty 2012; Zuckerman 2009). Cardiac toxicity may complicate the use of macrolides, as macrolide antibiotics inhibit the delayed rectifier potassium current (I_{Kr}), resulting in prolongation of cardiac repolarisation (prolongation of the QT interval), which can cause cardiac arrhythmias (Owens 2006). Observational studies have shown that both azithromycin and clarithromycin are associated with a significantly increased risk of cardiovascular death (Ray 2012; Svanström 2013; Svanström 2014). However, a Danish cohort study comparing azithromycin with penicillin V found that the former was not associated with a significantly increased risk, suggesting that the increased risk of cardiovascular death observed in people taking azithromycin compared with no antibiotic use was attributable to underlying patient factors that led to the prescription of antibiotics (Svanström 2013).

Finally, there is a well-documented association between antibiotic consumption and the development of bacterial resistance at both the individual and community level, and people taking macrolides are at risk of becoming carriers of resistant bacteria (Bell 2014).

Definitions

An adverse event is an adverse outcome that occurs while a person is taking a drug, but the event is not (or not necessarily) attributable to the drug taken (Edwards 2000). It is recommended that the recording of adverse events in clinical trials should distinguish suspected adverse effects from suspected adverse reactions (Aronson 2013).

Adverse effects and adverse reactions have different manifestations by which they can be recognised (Aronson 2013):

- adverse reactions are unwanted outcomes that the person experiences and that are detected by their clinical manifestations (symptoms or signs, or both);
- adverse effects are unwanted outcomes of which the person is not aware; they are usually detected by laboratory tests (e.g. biochemical, haematological, immunological, radiological, pathological tests) or by clinical investigations (e.g. gastrointestinal endoscopy, cardiac catheterisation).

Serious adverse events are often reported separately. These are adverse events that occur at any dose and result in death or life-threatening events; requirement for hospitalisation or prolongation of existing hospitalisation; persistent or significant disability; or congenital anomalies, or are events that are considered medically important (ICH 2003).

Why it is important to do this review

The current understanding of adverse events in people taking antibiotics is largely derived from observational studies, in which estimates may be biased because it is hard to distinguish adverse drug reactions from disease-related symptoms. One way of addressing this problem is to investigate common adverse events encountered in randomised, placebo-controlled trials of antibiotics. This study design controls for disease-related symptoms, allowing for better quantification of antibiotic-related adverse events.

However, most randomised controlled trials are set up to demonstrate the benefits of antibiotic treatment for specific infections, and these studies are often not powered to quantify adverse events (Vandenbroucke 2004). The *Cochrane Handbook for Systematic Reviews of Interventions* states that “many adverse events are too uncommon or too long-term to be observed within randomised trials” (Higgins 2011). As a consequence, a typical systematic review of controlled trials focusing on a specific indication may not provide sufficient evidence on the adverse events profile of an intervention, for example antibiotics (Zorzela 2014). Because adverse events are not disease-specific (with a very few exceptions, e.g. ampicillin rash in people with Epstein-Barr virus acute infectious mononucleosis), it is possible to ‘borrow strength’ from studies using the same intervention for different diseases to better estimate adverse events (Chen 2014).

We undertook this review to quantify adverse events in people using macrolide antibiotics, independently of the indication or

effects of the treatments. The intent is to support clinicians and patients in evaluating harms as well as benefits in the choice of management when antibiotics are contemplated.

OBJECTIVES

To quantify the incidences of reported adverse events in people taking macrolide antibiotics compared to placebo for any indication.

METHODS

Criteria for considering studies for this review

Types of studies

We included randomised, placebo-controlled trials of any of the four most commonly used macrolide antibiotics: azithromycin, clarithromycin, erythromycin, or roxithromycin. We included trials with more than two intervention arms if we could identify a macrolide arm and a placebo arm.

We excluded purely pharmacodynamic studies and purely pharmacokinetic studies, unless they also reported clinical measurements. We also excluded studies in which fewer than 20 participants were randomised to each arm.

Types of participants

We included individuals of all ages taking a macrolide antibiotic for any indication.

Types of interventions

We included trials of macrolides delivered by any route, including oral, topical, intravenous, and intramuscular. Use of concomitant medications was permitted.

Types of outcome measures

Primary outcomes

1. Any reported adverse event that occurred in 5% or more of any group (Zarin 2016).
2. Death.
3. Subsequent carriage of macrolide-resistant bacteria.

Secondary outcomes

None.

Search methods for identification of studies

Electronic searches

We searched the following databases up to 8 May 2018:

- the Cochrane Central Register of Controlled Trials, which contains the Cochrane Acute Respiratory Infections Group Specialised Register (CENTRAL; 2018, Issue 4) in the Cochrane Library using the strategy in [Appendix 1](#);
- MEDLINE (Ovid) (from 1946 to 8 May 2018) using the search strategy in [Appendix 1](#);
- Embase (Elsevier) (from 2010 to 8 May 2018) using the search strategy in [Appendix 2](#);
- CINAHL (EBSCO) (Cumulative Index to Nursing and Allied Health Literature) (from 1981 to 8 May 2018) using the search strategy in [Appendix 3](#);
- LILACS (BIREME) (Latin American and Caribbean Health Science Information database) (from 1982 to 8 May 2018) using the search strategy in [Appendix 4](#); and
- Web of Science (Clarivate Analytics) (from 1955 to 8 May 2018) using the search strategy in [Appendix 5](#).

We used the search strategy described in [Appendix 1](#) to search MEDLINE and CENTRAL. We combined the search strategy with the Cochrane Highly Sensitive Search Strategy for identifying randomised trials in MEDLINE: sensitivity- and precision-maximising version (2008 revision); Ovid format ([Higgins 2011](#)). We adapted the search strategy to search Embase ([Appendix 2](#)), CINAHL ([Appendix 3](#)), LILACS ([Appendix 4](#)), and Web of Science ([Appendix 5](#)).

We searched the following trial registries on 9 May 2018:

- World Health Organization (WHO) International Clinical Trials Registry Platform (apps.who.int/trialsearch/);
- US National Institutes of Health Ongoing Trials Register ClinicalTrials.gov (clinicaltrials.gov).

We did not restrict the results by language or publication status (published, unpublished, in press, or in progress).

Searching other resources

We checked the reference lists of all primary studies for additional trials by performing a backward citation (cited references) search in Web of Science. We adapted the Cochrane Highly Sensitive Search Strategy for identifying randomised trials in MEDLINE: sensitivity- and precision-maximising version (2008 revision); Ovid format, [Higgins 2011](#), for use in [EndNote 2016](#) on these results, before they were screened.

We searched the Cochrane Library (title, abstract, and keyword fields) using the following terms: macrolide, azithromycin, clarithromycin, erythromycin, or roxithromycin, to exploit the reference lists of previous Cochrane Reviews on macrolide antibiotics.

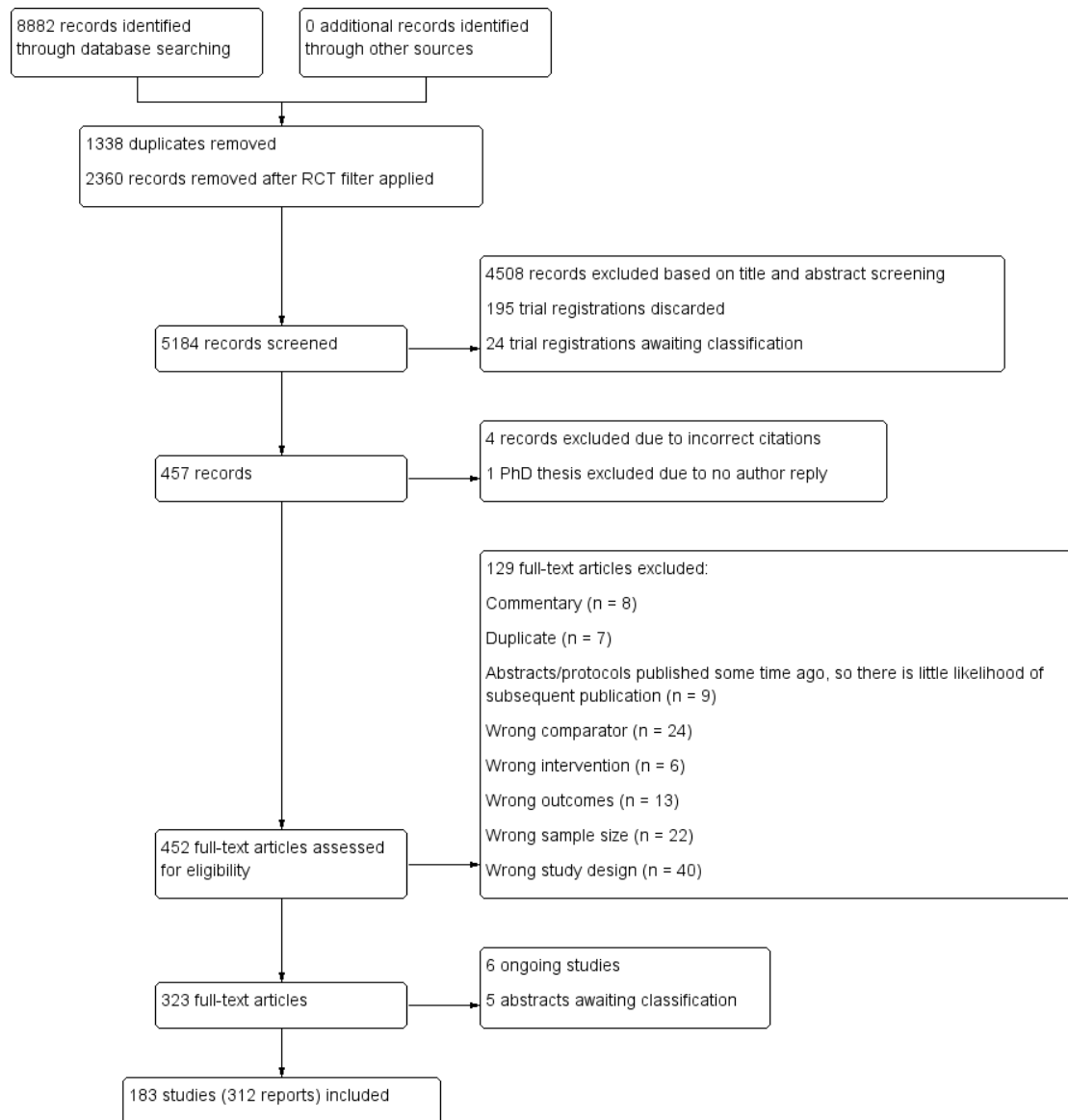
Data collection and analysis

Selection of studies

Two review authors (MPH and ST, AMcC, or AMS) independently screened the titles and abstracts of all studies identified by the searches for potential relevance. We retrieved full-text copies of all potentially relevant articles for full-text evaluation. Any disputes were resolved by consensus or by consulting a third review author (CDM).

We collated multiple reports of the same study to ensure that each study, rather than each report, was analysed. The process for selecting studies is detailed in a PRISMA flow chart ([Figure 1](#)) ([Moher 2009](#)).

Figure 1. PRISMA study flow diagram.



Data extraction and management

Two review authors (MPH and AMcC or AMS) independently extracted data from the included studies using a standardised extraction form.

We extracted the following information.

- Trial characteristics and methodological quality: year of publication, study design, number of participants, study setting, information for assessing risk of bias.
- Participant characteristics: age, sex, concomitant medications if relevant.
- Information about the intervention: indication for treatment, type of macrolide, route of administration, dose of treatment, duration of treatment, total treatment dose.
- Outcome measures: whether adverse events were stated as an outcome, any reported adverse events (including death and data on antimicrobial resistance), method of eliciting adverse events.

Assessment of risk of bias in included studies

Two review authors (MPH and AMcC or AMS) independently assessed the risks of common biases for each of the included studies using the 'Risk of bias' tool described in the *Cochrane Handbook for Systematic Reviews of Interventions* (Higgins 2011). Any disagreements were resolved by discussion or by consulting a third review author (CDM). We assessed risk of bias according to the following seven domains:

- sequence generation (selection bias);
- allocation concealment (selection bias);
- blinding of participants and personnel (performance bias);
- blinding of outcome assessment (detection bias);
- incomplete outcome data (attrition bias);
- selective outcome reporting (reporting bias); and
- other sources of bias.

We assessed each domain as having a high, low, or unclear risk of bias and provided a justification for our judgement. Furthermore, we summarised the 'Risk of bias' judgements across different studies for each of the seven domains.

Measures of treatment effect

We expressed outcome measures as odds ratios (OR) with accompanying 95% confidence intervals (CI). When appropriate, odds ratios were also expressed as absolute risk differences (ARDs), based on average rates of adverse events in the control groups, and converted to number needed to treat for an additional harmful outcome (NNTH) to interpret the results from the meta-analysis. We calculated NNTH in the following manner:

$$NNTH = (PEER * (OR - 1)) + 1 / (PEER * (OR - 1) * (1 - PEER))$$
(where PEER = patient expected event rate (i.e. the rate of events in the control population), OR = odds ratio).

Unit of analysis issues

For each of the specific adverse events, including death, the participant was the unit of analysis. We used participants and isolates (colonies of bacteria grown microbiologically that arise from one or few individual bacteria) as units of analysis when reporting subsequent carriage of macrolide-resistant bacteria. Reported data from the included large cluster-randomised controlled trial were adjusted for clustering by the trial authors and no additional adjustments were performed (Keenan 2018).

Dealing with missing data

We contacted trial authors when adverse events were incompletely reported and contact details (an e-mail address) were provided in the publication. In case of no reply or message undeliverable, we did not make a second attempt to contact authors. We did not contact authors if a study provided no information on adverse events.

Assessment of heterogeneity

We used the I^2 statistic to measure statistical heterogeneity, as recommended in the *Cochrane Handbook for Systematic Reviews of Interventions* (Higgins 2011).

Assessment of reporting biases

Outcome reporting bias is particularly important for adverse events, as they are often not the primary outcome. For each study, we searched for information about whether adverse events was pre-defined as an outcome, the method of eliciting adverse events, and whether adverse events were reported or not. This information is provided in [Characteristics of included studies](#).

Data synthesis

Classification of adverse events

Some adverse events are reported under different names but are subsets of the same phenomenon. To address this, we classified the adverse events using the Medical Dictionary for Regulatory Activities (MedDRA), developed by the International Council for Harmonisation of Technical Requirements for Pharmaceuticals for Human Use (MedDRA 2018). MedDRA is a clinically validated

and standardised hierarchy consisting of five levels, arranged from very specific to very general:

1. System Organ Class, e.g. gastrointestinal disorders;
2. High Level Group Term, e.g. gastrointestinal signs and symptoms;
3. High Level Term, e.g. nausea and vomiting symptoms;
4. Preferred Term, e.g. nausea;
5. Lowest Level Term, e.g. feeling queasy.

One review author (MPH) classified reported individual adverse events at the most specific level by means of the MedDRA Web-Based Browser tool ([MedDRA 2018](#)), and then grouped them under the primary System Organ Class, according to the MedDRA coding system. There are 27 System Organ Classes, as follows.

1. Blood and lymphatic system disorders.
2. Cardiac disorders.
3. Congenital, familial, and genetic disorders.
4. Ear and labyrinth disorders.
5. Endocrine disorders.
6. Eye disorders.
7. Gastrointestinal disorders.
8. General disorders and administration site conditions.
9. Hepatobiliary disorders.
10. Immune system disorders.
11. Infections and infestations.
12. Injury, poisoning, and procedural complications.
13. Investigations.
14. Metabolism and nutrition disorders.
15. Musculoskeletal and connective tissue disorders.
16. Neoplasms benign, malignant, and unspecified.
17. Nervous system disorders.
18. Pregnancy, puerperium, and perinatal conditions.
19. Product issues.
20. Psychiatric disorders.
21. Renal and urinary disorders.
22. Reproductive system and breast disorders.
23. Respiratory, thoracic, and mediastinal disorders.
24. Skin and subcutaneous tissue disorders.
25. Social circumstances.
26. Surgical and medical procedures.
27. Vascular disorders.

Two review authors (MPH and AMcC or AMS) then attempted to reclassify the adverse events to a lower common hierarchical level within each System Organ Class to enable comparisons between studies. Adverse events were most often identified at the Preferred Term level (e.g. nausea or vomiting). However, some studies only reported at the High Level Term level (e.g. nausea and vomiting symptoms) or Lowest Level Term level (e.g. gastrointestinal disorder NOS).

We needed to manage a long list of infrequently reported adverse events that were unlikely to be clinically significant, and accordingly set a threshold of $\geq 5\%$ to analyse ([Zarin 2016](#)). However, because it is possible that less frequent adverse events might be

important, we extracted these to facilitate future analysis by interested investigators ([Hansen 2018a](#); [Hansen 2018b](#)).

Analysis

When only one or two studies reported a specific adverse event, at any MedDRA level, we reported it simply as a percentage of events in each group, and calculated P values (reported as rarely reported adverse events). We undertook a meta-analysis when ≥ 3 studies reported a specific adverse event. If studies reported more than one type of adverse event (e.g. sore throat and nasal congestion) within the same analysis (e.g. respiratory symptoms not otherwise specified), we included only the adverse event with the largest number of events in the meta-analysis to avoid the risk of double-counting. Haemoptysis is included in the meta-analysis of cough, as both types of adverse events were coded in the same adverse event group (coughing and associated symptoms).

When studies reported on deaths for several follow-up periods, we used data from the follow-up period that was mainly in line with the maximum follow-up period used in most of the included studies for the meta-analysis. We used Review Manager 5 to analyse data ([Review Manager 2014](#)). As we expected heterogeneity among the included studies, we used random-effects meta-analysis models ([Higgins 2011](#)).

Some studies reported the adverse event data of macrolide resistance by isolates rather than by participants, and we modified the protocol to include those data. Whether the data were related to participants or isolates (which include studies limiting isolates to resistant streptococci), we have reported on the absolute difference, in percentage:

$$([\text{absolute value of difference in macrolide-resistant bacteria after treatment}] - [\text{absolute value of difference in macrolide-resistant bacteria before treatment}])$$

and the relative difference:

$$([\text{difference in macrolide-resistant bacteria after treatment}] / [\text{difference in macrolide-resistant bacteria before treatment}])$$

'Summary of findings' table and GRADE

We created two 'Summary of findings' tables. [Summary of findings for the main comparison](#) presents the following gastrointestinal outcomes: not otherwise specified gastrointestinal disorders, abdominal pain, diarrhoea, nausea, and vomiting. [Summary of findings 2](#) presents other outcomes: cardiac disorders, hearing loss, taste disturbance, hepatobiliary disorders, and deaths. We used GRADE to rate the overall quality of evidence of each of the outcomes as either high, moderate, low, or very low, employing the five GRADE considerations (study limitations, consistency of effect, indirectness, imprecision, and publication bias) ([Atkins 2004](#)). We used methods and recommendations described in Section 8.5 and

Chapter 12 of the *Cochrane Handbook for Systematic Reviews of Interventions* (Higgins 2011), employing GRADEpro GDT software (GRADEpro GDT 2015).

Subgroup analysis and investigation of heterogeneity

We decided a priori that if sufficient data were available we would undertake subgroup analyses according to:

1. age groups (children, adults, and elderly people);
2. type of macrolide (erythromycin, clarithromycin, roxithromycin, or azithromycin);
3. route of administration (topical, oral, intramuscular, intravenous);
4. antibiotic dosage (dose and frequency of administration); and
5. duration of therapy.

At least three studies were required for a subgroup analysis.

Sensitivity analysis

We decided a priori to perform sensitivity analyses by excluding studies with missing data on the outcome (adverse events). However, as no studies had more than 20% of randomised participants lost to follow-up, none of the studies that provided data for the meta-analyses were assessed as being at high risk of attrition bias.

RESULTS

Description of studies

We presented information about the studies in [Characteristics of included studies](#), [Characteristics of excluded studies](#), and [Characteristics of ongoing studies](#).

Results of the search

We retrieved a total of 8882 records from our database searches (electronic searches, $n = 8663$; trial registry searches, $n = 219$). We removed 1338 duplicates and an additional 2360 records when the randomised controlled trial (RCT) filter was applied to the backward citation searches.

We excluded 4508 records based on title and abstract screening and discarded 195 trial registrations as they were clearly not relevant or there was little likelihood of a subsequent publication.

We excluded another four records based on incorrect citations, and one PhD thesis due to no author reply. We assessed the remaining 452 full-text articles for eligibility and excluded 129 full-text articles, of which we have reported the reasons for exclusion for 17 key studies; see the [Characteristics of excluded studies](#) table. We included 312 full-text records, comprising 183 studies (Figure 1).

A few of the included trials were published in languages other than English: Chinese (Wang 2012; Yang 2013), Farsi (Akhyani 2003; Paknejad 2010), German (Rozman 1984), Korean (Kim 2004), and Spanish (Garcia-Burguillo 1996).

We identified 64 Cochrane Reviews on macrolide antibiotics. However, we did not include any additional studies based on our exploration of the reference lists of these Cochrane Reviews.

Included studies

We included 183 randomised placebo-controlled trials involving a total of 252,886 participants.

Participants and settings

A total of 30 trials included only children aged up to 18 years; 61 trials included adults aged 18 to 64 years, and two trials included elderly people aged over 65 years; 16 trials included both children and adults; 64 trials included both adults and elderly people; three trials included children, adults, and elderly people; and seven trials did not specify the ages of participants.

Macrolide antibiotics were used for treatment or prevention of the following indications.

- Acute respiratory infections (21 studies) (Bacharier 2015; Beigelman 2015; Brickfield 1986; Dunlay 1987; Grob 1981; Halperin 1999; Haye 1998; Hyde 2001; Kaiser 2001; King 1996; Kneyber 2008; Lildholdt 2003; Mandhane 2017; McCallum 2013; McCallum 2015; McDonald 1985; Moller 1990; Petersen 1997; Pinto 2012; Schalen 1993; Van Delden 2012).
- Arthritis (4 studies) (Kvien 2004; Ogrendik 2007; Ogrendik 2011; Sadreddini 2009).
- Bacterial carriage (3 studies) (Malhotra-Kumar 2007a; Malhotra-Kumar 2007b; Wilson 1977; Wilson 1979).
- Cancer (2 studies) (Barkhordar 2018; Bergeron 2017).
- Cardiovascular diseases (24 studies) (Anderson 1999; Berg 2005; Cercek 2003; Grayston 2005; Gupta 1997; Gurfinkel 1999; Hillis 2004; Ikeoka 2007; Jackson 1999; Jespersen 2006; Joensen 2008; Kaehler 2005; Karlsson 2009; Kim 2004; Leowattana 2001; Neumann 2001; O'Connor 2003; Parchure 2002; Sander 2002; Sinisalo 2002; Vainas 2005; Vammen 2001; Wiesli 2002; Zahn 2003).
- Chronic respiratory diseases (39 studies) (Albert 2011; Altenburg 2013; Amali 2015; Anthony 2014; Ballard 2011; Banerjee 2004; Berkhof 2013; Black 2001; Branden 2004; Brill 2015; Brusselle 2013; Cameron 2013; Clement 2006; Corris 2015; Fonseca-Aten 2006; Gibson 2017; Hahn 2006; Hahn 2012; Haxel 2015; Hodgson 2016; Johnston 2016; Kostadima 2004; Kraft 2002; Ozdemir 2011; Saiman 2003; Saiman 2010; Seemungal 2008; Serisier 2013; Shafuddin 2015; Simpson 2008; Uzun 2014; Valery 2013; Veskitkul 2017; Videler 2011; Vos 2011; Wallwork 2006; Wang 2012; Wolter 2002; Wong 2012).

- Dental problems (15 studies) (Agarwal 2012; Agarwal 2017; Andere 2017; Bajaj 2012; Botero 2013; Bystedt 1980; Kathariya 2014; Martande 2015; Martande 2016; Paknejad 2010; Pradeep 2011; Pradeep 2013; Sampaio 2011; Shanson 1985; Smith 2002).
- Eye infections (Yang 2013).
- Gastrointestinal conditions (31 studies) (Altraif 2011; Aly 2007; Andremont 1981; Bala 2008; Berne 2002; Bonacini 1993; Carbonell 2006; Curry 2004; Czarnetzki 2015; Ehsani 2013; Frossard 2002; Gharpure 2001; Gokmen 2012; Jun 2014; Kalliafas 1996; Lanza 1998; Mandal 1984; Mathai 2007; Memis 2002; Narchi 1993; Ng 2007; Nuntnarumit 2006; Oei 2001; Patole 2000; Peterson 1996; Reignier 2002; Robins-Browne 1983; Roy 1998; Sirinavin 2003; Smith 2000; Yeo 1993).
- Infections associated with HIV infection (5 studies) (Currier 2000; El-Sadr 2000; Jablonowski 1997; Oldfield 1998; Pierce 1996).
- Improvement of immune responses (Grassly 2016).
- Malaria (3 studies) (Andersen 1998; Heppner 2005; Taylor 1999).
- Prevention of childhood mortality (Keenan 2018).
- Sepsis (2 studies) (Giamarellos-Bourboulis 2008; Giamarellos-Bourboulis 2014).
- Skin or soft tissue complaints (9 studies) (Ahmed 2014; Akhyani 2003; Amer 2006; Amland 1995; Avci 2013; Glass 1999; Pandhi 2014; Rozman 1984; Schwameis 2017).
- Urogynaecological problems (22 studies) (Alger 1991; Eschenbach 1991; Garcia-Burguillo 1996; Hooton 1990; Kaul 2004; Kenyon 2001a; Kenyon 2001b; Klebanoff 1995; Martin 1997; McCormack 1987; McGregor 1986; McGregor 1990; McGregor 1991; Mercer 1992; Paul 1998; Rajaei 2006; Roca 2016a; Sorensen 1992; Tita 2016; Van den Broek 2009; Walsh 1998; Winkler 1988).

Of the 183 included studies, 129 were conducted in secondary care, nine in primary care (Brickfield 1986; Dunlay 1987; Grob 1981; Hahn 2006; Hahn 2012; Haye 1998; King 1996; McDonald 1985; Petersen 1997), two in both primary and secondary care (Brill 2015; Johnston 2016), and 14 in dental care (Agarwal 2012; Agarwal 2017; Andere 2017; Bajaj 2012; Botero 2013; Kathariya 2014; Martande 2015; Martande 2016; Paknejad 2010; Pradeep 2011; Pradeep 2013; Sampaio 2011; Shanson 1985; Smith 2002). Another 22 trials were conducted in various settings, including: villages in sub-Saharan Africa (Andersen 1998; Keenan 2018), among residents travelling to Mexico (Andremont 1981), centres or clinics not specified (Bacharier 2015; Hodgson 2016; Jablonowski 1997; Lanza 1998; O'Connor 2003; Pierce 1996; Walsh 1998), antenatal clinics in Southern Malawi (Van den Broek 2009), university-based outpatient clinics (Currier 2000), households (Halperin 1999), remote forest and scrub-covered foothills in Thailand (Heppner 2005), an urban slum area of Nairobi in Kenya (Kaul 2004), universities (Malhotra-Kumar 2007a; Malhotra-Kumar 2007b; Wilson 1977; Wilson 1979),

food factories in Thailand (Sirinavin 2003), soldiers and civilians in Indonesia (Taylor 1999), community clinics in Australia and a tertiary paediatric hospital in New Zealand (Valery 2013), and infants living in the Vellore district in India (Grassly 2016). The setting was not specified clearly in seven trials (Cameron 2013; El-Sadr 2000; Jackson 1999; Kraft 2002; Oldfield 1998; Rozman 1984; Schwameis 2017).

Interventions

Azithromycin was used as one of the treatment arms in 80 studies, erythromycin in 66 studies, clarithromycin in 23 studies, and roxithromycin in 14 studies. Five studies had two intervention arms, both using one of the four included macrolides. In Andersen 1998, one arm received azithromycin 250 mg per day for 10 weeks and one arm received azithromycin 1000 mg per week for 10 weeks. In Gupta 1997, both arms were treated with azithromycin for three or six days. Kostadima 2004 had two intervention arms, both treated with clarithromycin 250 mg, one twice, and one three times a day. In the study by Malhotra-Kumar and colleagues, one arm received azithromycin 500 mg for three days (Malhotra-Kumar 2007a), and the other arm received clarithromycin 1000 mg for seven days (Malhotra-Kumar 2007b). In McCormack 1987, the form of erythromycin was changed from the estolate to the stearate about halfway through the study after reports of liver damage due to the former appeared; these two treatment arms were reported separately.

Some studies specified the form of erythromycin used: 12 studies used erythromycin base, 3 erythromycin estolate, 10 studies erythromycin ethylsuccinate, 11 studies erythromycin lactobionate, and 5 studies erythromycin stearate.

Macrolides were delivered orally in 154 studies, intravenously in 20 studies (Altraif 2011; Ballard 2011; Berne 2002; Bonacini 1993; Carbonell 2006; Czarnetzki 2015; Ehsani 2013; Frossard 2002; Gharpure 2001; Giamarellos-Bourboulis 2008; Giamarellos-Bourboulis 2014; Jun 2014; Kalliafas 1996; Narchi 1993; Ozdemir 2011; Reignier 2002; Smith 2000; Tita 2016; Van Delden 2012; Yeo 1993), and topically in nine studies (Agarwal 2012; Agarwal 2017; Bajaj 2012; Glass 1999; Kathariya 2014; Pradeep 2013; Rozman 1984; Schwameis 2017; Yang 2013). None of the included studies administered the macrolides intramuscularly.

In 131 of the 183 studies, the study participants used concomitant medications. One study advised participants not to use concomitant medications (Avci 2013). In 51 studies, the authors did not clearly specify if concomitant medications were permitted.

Outcomes

Adverse events were reported in 146 studies. Three of these studies reported only the number of adverse events, rather than the numbers of participants with adverse events (Andersen 1998;

Bergeron 2017; Brusselle 2013), and were therefore excluded from the analyses to avoid the potential problem of double-counting of events. In 17 studies, the authors stated that no adverse events were observed or reported (Agarwal 2012; Agarwal 2017; Altraif 2011; Andremont 1981; Bajaj 2012; Bala 2008; Carbonell 2006; Kathariya 2014; Mandal 1984; Martande 2016; Mathai 2007; McCallum 2013; Memis 2002; Moller 1990; Oei 2001; Vammen 2001; Veskitkul 2017). Twenty studies did not report adverse events (excluding data on death or resistant bacteria, or both) (Berg 2005; Ehsani 2013; Fonseca-Aten 2006; Garcia-Burguillo 1996; Grob 1981; Jablonowski 1997; Kalliafas 1996; Kneyber 2008; Leowattana 2001; Neumann 2001; Paknejad 2010; Parchure 2002; Paul 1998; Pinto 2012; Robins-Browne 1983; Roy 1998; Sander 2002; Schalen 1993; Wang 2012; Winkler 1988).

A few studies provided additional information on adverse events (Ahmed 2014; Cameron 2013; Gibson 2017; Grassly 2016; Pradeep 2011; Roca 2016a), and when authors were contacted by e-mail (Ahmed 2016 [pers comm]; Grassly 2017 [pers comm]; Kathariya 2016 [pers comm]; Powell 2018 [pers comm]; Roca 2016b [pers comm]; Thomsen 2016 [pers comm]).

Thirteen studies reported on participants with subsequent carriage of macrolide-resistant bacteria; eight studies reported isolates with macrolide-resistant bacteria; and three studies specifically reported the proportion of macrolide-resistant streptococci. Fifty-two studies reported on deaths.

Study funding sources

Funding sources of the 183 included studies are reported in the [Characteristics of included studies](#) table. Pharmaceutical companies supplied the trial medication, funding, or both for 91 of the included studies; 33 studies were non-industry funded; and the funding sources were unclear in 59 studies.

Excluded studies

We excluded 129 studies. However, for brevity, we elected to report only 17 key studies. See the [Characteristics of excluded studies](#) table. We excluded these 17 studies for the following reasons.

- Cross-over trial, reporting adverse events only after cross-over (Ferahbas 2004).

- Only reported on pharmacodynamic outcomes (microbiome) (Doan 2017; Parker 2017).
- Not placebo-controlled (Pazoki-Toroudi 2010; Rasi 2008; Weber 1993).
- Not possible to identify if participants were treated with clarithromycin or azithromycin (Figueiredo-Mello 2018).
- Participants randomised to receive both a macrolide antibiotic and metronidazole (Aboud 2009).
- Participants received erythromycin on top of placebo if feed failure (Makkar 2016).
- Sample size too small (Ballard 2007; Gong 2014; Nielsen 2016).
- The unit of randomisation was asthma episodes rather than participants (Stokholm 2016).
- Quasi-randomised or non-randomised design (Batieha 2002; Sharma 2000; Yamamoto 1992; Zhang 2006).

Ongoing studies

We identified six ongoing studies (Chang 2012; Gonzalez-Martinez 2017; Kobbernagel 2016; Mosquera 2016; Pavlinac 2017; Vermeersch 2016). The macrolide used in all six studies was azithromycin.

Studies awaiting classification

Twenty-four trials identified by the clinical trial registry searches are awaiting classification and are listed in the [Characteristics of studies awaiting classification](#) table. We identified five abstracts based on four trials in the database searches (Dicko 2016; Gregersen 2017; Milito 2017; Ramsey 2017), however we were not able to locate peer-reviewed publications of these trials.

Risk of bias in included studies

We assessed all 183 included studies using the six domains in the Cochrane 'Risk of bias' tool as described in the *Cochrane Handbook for Systematic Review of Interventions* (Higgins 2011). Details of the 'Risk of bias' assessments are provided in [Characteristics of included studies](#) and summarised in [Figure 2](#) and [Figure 3](#).

Figure 2. Risk of bias graph: review authors' judgements about each risk of bias item presented as percentages across all included studies.

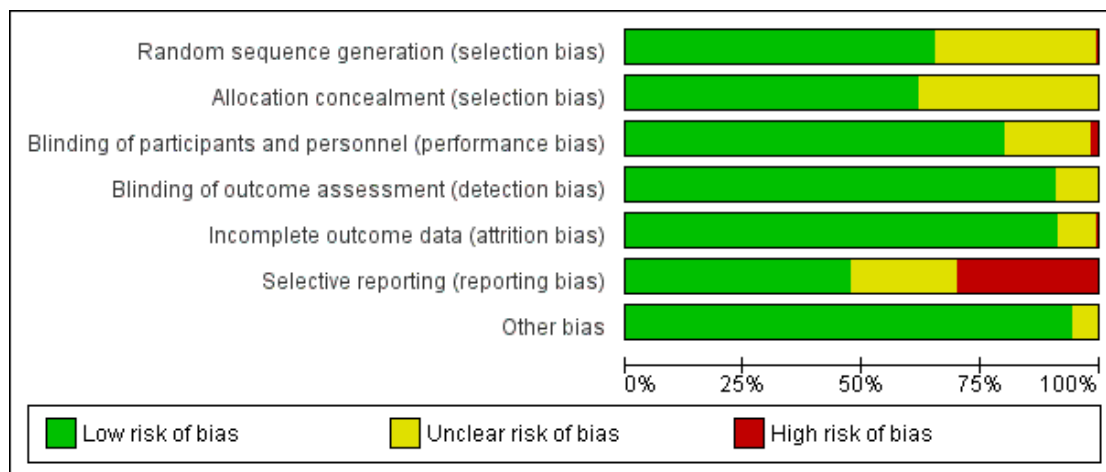


Figure 3. Risk of bias summary: review authors' judgements about each risk of bias item for each included study.



Allocation

Random sequence generation

We assessed 119 studies, most of which used either computer-generated randomisation or random number tables, as at low risk of bias. We assessed one study as at high risk of bias because randomisation was by lottery (Ahmed 2014). We assessed 63 studies that did not provide detailed information about the randomisation method used as at unclear risk of bias.

Allocation concealment

We assessed 112 studies as at low risk of bias for allocation concealment. Most studies used central allocation, but some also used sequentially numbered, identical drug containers, or sealed, opaque envelopes. We assessed studies with either insufficient or no information about allocation concealment as at unclear risk of bias.

Blinding

Blinding of participants and personnel

We assessed three studies as at high risk of bias for this domain (Brill 2015; Wilson 1977; Wilson 1979). Wilson 1977 and Wilson 1979 did not use an identical placebo. In the four-armed study by Brill 2015, the placebo was given as one tablet daily, while the macrolide treatment was taken three times per week.

We assessed 34 studies as at unclear risk of bias because the placebo was not described in sufficient detail to judge whether blinding of participants and personnel was sufficient. The remaining studies used an identical placebo and were assessed as at low risk of bias.

Blinding of outcome assessment

We assessed 158 studies as at low risk of bias for blinding of outcome assessment. We assessed studies as at low risk of bias if blinding of all possible outcome assessors was judged sufficient; if studies only reported objective outcomes (death, data on antimicrobial resistance); or if no relevant outcomes were reported. We assessed 17 studies at unclear risk of bias because it was unclear if study participants, clinicians, and other possible outcome assessors were blinded.

Incomplete outcome data

We assessed one study as at high risk of bias for incomplete data reporting because over 20% of study participants were excluded from the final analysis without providing reasons (Paul 1998). We

assessed 15 studies as at unclear risk of bias. We assessed most studies as at low risk of bias, with no or limited participant dropout, or with reasons for dropouts provided.

Selective reporting

We assessed 56 studies that either did not report adverse events or where reporting was incomplete as at high risk of selective reporting. We assessed 42 studies as at unclear risk of bias for this domain. We judged 85 studies, all of which reported on adverse events and most of which reported on the method for eliciting adverse events, as at low risk of bias.

Other potential sources of bias

We assessed 174 studies as at low risk of other bias. We assessed nine studies as at unclear risk of bias: four had an uneven distribution of participants allocated to the trial arms (Amali 2015; Lanza 1998; Peterson 1996; Taylor 1999), and five had baseline imbalances (Frossard 2002; Gokmen 2012; Gurfinkel 1999; Mathai 2007; Wolter 2002).

Effects of interventions

See: [Summary of findings for the main comparison](#) Gastrointestinal adverse events in people taking macrolide antibiotics versus placebo for any indication; [Summary of findings 2](#) Other adverse events in people taking macrolide antibiotics versus placebo for any indication

See [Summary of findings for the main comparison](#) for adverse events in people taking macrolide antibiotics versus placebo for any indication.

Primary outcomes

I. Any reported adverse event that occurred in 5% or more of any group

Sufficient numbers of adverse events were reported to perform meta-analyses for 11 of the 27 System Organ Classes.

i. Cardiac disorders

Seven studies reported cardiac disorders as adverse events, involving 1715 participants with 115 events (Albert 2011; Berkhof 2013; Gupta 1997; Kim 2004; Smith 2000; Vammen 2001; Vos 2011). The cardiovascular adverse events reported were arrhythmias, acute coronary syndrome, and not specified cardiac events.

We found no difference in cardiac disorders in participants taking macrolide antibiotics compared to participants taking placebo (odds ratio (OR) 0.87, 95% confidence interval (CI) 0.54 to 1.40; $I^2 = 9\%$; [Analysis 1.1](#)). We judged the evidence for cardiac disorders to be of very low-quality due to high risk of reporting bias and imprecision.

ii. Ear and labyrinth disorders

Hearing loss was reported in four studies, involving 1369 participants with 284 events ([Albert 2011](#); [Altenburg 2013](#); [Hahn 2012](#); [Saiman 2003](#)). None of the studies explicitly stated if they reported on short- or long-term hearing loss. Participants taking macrolides experienced hearing loss more often than those taking placebo (OR 1.30, 95% CI 1.00 to 1.70; $I^2 = 0\%$; [Analysis 2.1](#)), although the findings are non-significant. The absolute risk difference (ARD) of experiencing hearing loss was 42/1000 people, and the number of people treated with macrolides for one to experience the adverse event of hearing loss (number needed to treat for an additional harmful outcome (NNTH)) was 24 (95% CI 11 to infinity). We judged the evidence for hearing loss as of low-quality due to high risk of reporting bias and imprecision.

iii. Gastrointestinal disorders

Nausea was an outcome in 28 studies (14,983 participants), and vomiting an outcome of 15 studies (5328 participants). Participants taking macrolides had more nausea (OR 1.61, 95% CI 1.37 to 1.90; $I^2 = 35\%$; [Analysis 3.1](#)) and vomiting (OR 1.27, 95% CI 1.04 to 1.56; $I^2 = 6\%$; [Analysis 3.4](#)) than participants taking placebo. When reported together, macrolides were not associated with nausea and vomiting (High Level Term) (OR 0.92, 95% CI 0.60 to 1.42; $I^2 = 0\%$; [Analysis 3.7](#)).

Compared to those taking placebo, participants taking a macrolide antibiotic more often experienced abdominal pain (OR 1.66, 95% CI 1.22 to 2.26; $I^2 = 58\%$; [Analysis 3.8](#)); diarrhoea (OR 1.70, 95% CI 1.34 to 2.16; $I^2 = 74\%$; [Analysis 3.10](#)); and gastrointestinal disorders not otherwise specified (NOS) (when gastrointestinal disorders were reported together) (OR 2.16, 95% CI 1.56 to 3.00; $I^2 = 42\%$; [Analysis 3.12](#)).

The number of additional people who experienced adverse events from macrolides compared to placebo (ARD) was: gastrointestinal disorders NOS: 85/1000; diarrhoea: 72/1000; abdominal pain: 62/1000; nausea: 47/1000; and vomiting: 23/1000. The NNTH ranged from 12 (95% CI 8 to 23) for gastrointestinal disorders NOS to 17 (9 to 47) for abdominal pain; 19 (12 to 33) for diarrhoea; 19 (13 to 30) for nausea; and 45 (22 to 295) for vomiting. We judged the evidence for abdominal pain and diarrhoea to be of low-quality due to inconsistency and imprecision, and the evidence of nausea, vomiting, nausea and vomiting, and gastrointestinal disorders NOS to be of moderate quality due to imprecision.

iv. Nervous system disorders

There was insufficient evidence to determine whether macrolides caused dizziness based on the three studies reporting this outcome (376 participants, 31 events) (OR 1.83, 95% CI 0.85 to 3.95; $I^2 = 0\%$; [Analysis 4.1](#)). Macrolides were not associated with headache in 12 trials with 1386 participants, 195 events (OR 0.81, 95% CI 0.58 to 1.11; $I^2 = 0\%$; [Analysis 4.2](#)). However, macrolides did cause taste disturbance in five trials, involving 932 participants, reporting 81 instances (OR 4.95, 95% CI 1.64 to 14.93; $I^2 = 46\%$; [Analysis 4.3](#)). The ARD of experiencing taste disturbances was 117/1000 people, and the number of people treated with macrolides for one to experience the adverse event of taste disturbance (NNTH) was 11 (4 to 62).

We judged the evidence for taste disturbance and dizziness as of low-quality due to very serious imprecision, and the evidence for headache as moderate quality due to imprecision.

v. Skin and subcutaneous tissue disorders

Macrolides did not cause increased itching in four trials with 1388 participants reporting 99 events (OR 1.11, 95% CI 0.73 to 1.67; $I^2 = 0\%$; [Analysis 5.1](#)) or rash in eight trials of 5314 participants reporting rash in 360 instances (OR 1.13, 95% CI 0.91 to 1.41; $I^2 = 0\%$; [Analysis 5.2](#)). We judged the evidence of itching and rash as of moderate quality due to imprecision.

vi. General disorders and administration site conditions

Seven studies (2451 participants) reported fever ([Bonacini 1993](#); [Clement 2006](#); [Grassly 2016](#); [Heppner 2005](#); [Roca 2016a](#); [Saiman 2003](#); [Saiman 2010](#)). We found that fever was reduced in participants taking macrolides compared to placebo (OR 0.73, 95% CI 0.54 to 1.00; $I^2 = 35\%$; [Analysis 6.1](#)), although the findings were non-significant. We judged the evidence for fever as of moderate quality due to imprecision.

vii. Hepatobiliary disorders

Four trials reported 23 hepatobiliary disorders as adverse events (cholestatic jaundice, cholangitis, or abnormal hepatic function) ([Aly 2007](#); [Black 2001](#); [Nuntnarumit 2006](#); [Yeo 1993](#)). We did not find a difference in the occurrence of hepatobiliary disorders between the participants in the macrolides and placebo groups (OR 1.04, 95% CI 0.27 to 4.09; $I^2 = 47\%$; [Analysis 7.1](#)). We judged the evidence for hepatobiliary disorders as of very low-quality due to indirectness and very serious imprecision.

viii. Infections and infestations

Four studies reported blood infections (356 participants with 99 events) ([Aly 2007](#); [Berne 2002](#); [Ng 2007](#); [Nuntnarumit 2006](#)). We found no difference in the number of blood infections in

participants taking macrolide antibiotics compared to those taking placebo (OR 0.83, 95% CI 0.52 to 1.34; $I^2 = 0\%$; [Analysis 8.1](#)). Macrolides reduced respiratory tract infections (11 trials, 11,062 participants, 1078 events) (OR 0.70, 95% CI 0.62 to 0.80; $I^2 = 0\%$; [Analysis 8.2](#)), while for skin and soft tissue infections (3 trials, 263 participants, and only 9 events) there was no difference between groups (OR 1.57, 95% CI 0.53 to 4.64; $I^2 = 0\%$; [Analysis 8.3](#)). We judged the evidence for blood infections and respiratory tract infections as of moderate quality due to imprecision, and the evidence for skin and soft tissue infections as of low-quality due to very serious imprecision.

ix. Investigations

There was insufficient evidence to determine whether macrolides caused changes in liver enzymes (reported as either “elevated” or “abnormal”) in the six trials reporting these adverse events (144 events among 1187 participants) (OR 1.56, 95% CI 0.73 to 3.37) because of wide confidence intervals and high heterogeneity ($I^2 = 71\%$; [Analysis 9.1](#)). We judged the evidence for changes in liver enzymes as of very low-quality due to inconsistency and very serious imprecision.

x. Metabolism and nutrition disorders

Five studies reported appetite loss (2183 participants with 248 events) ([Eschenbach 1991](#); [Heppner 2005](#); [Martin 1997](#); [Petersen 1997](#); [Saiman 2003](#)). We found no difference in appetite loss between participants taking macrolide antibiotics and those taking placebo (OR 1.10, 95% CI 0.84 to 1.43; $I^2 = 16\%$; [Analysis 10.1](#)). We judged the evidence for appetite loss as of moderate quality due to imprecision.

xi. Respiratory, thoracic and mediastinal disorders

Six trials reported that macrolides reduced cough (1587 participants with 390 events) (OR 0.57, 95% CI 0.40 to 0.80; $I^2 = 14\%$; [Analysis 11.1](#)). We did not find evidence that macrolides caused more respiratory symptoms NOS in eight trials of 2176 participants reporting 461 events (OR 1.02, 95% CI 0.82 to 1.25; $I^2 = 0\%$; [Analysis 11.2](#)) or wheeze in three trials of 484 participants reporting 41 events (OR 2.20, 95% CI 0.74 to 6.52; $I^2 = 49\%$; [Analysis 11.3](#)). We judged the evidence for cough and respiratory symptoms NOS as of moderate quality due to imprecision, and the evidence for wheeze as of low-quality due to very serious imprecision.

xii. Rarely reported adverse events

Rarely reported adverse events are presented in a separate table according to System Organ Classes ([Table 1](#)). No differences were observed for most rarely reported adverse events between the macrolides and placebo groups. The exceptions are listed below.

Adverse events significantly more common in people treated with a macrolide

- Rectal disorder ($P = 0.004$) ([Pierce 1996](#)).
- Flatulence ($P < 0.001$) ([Jespersen 2006](#)).
- Upset stomach ($P < 0.001$) ([Jespersen 2006](#)).
- Infusion site pain ($P < 0.001$) ([Giamarellos-Bourboulis 2014](#)).
- Allergic reactions ($P = 0.041$) ([Hyde 2001](#)).
- Gastroenteritis ($P = 0.006$) ([Cameron 2013](#)).

Adverse events significantly more common in people taking a placebo

- Dyspepsia ($P = 0.040$) ([Lanza 1998](#)).
- Puerperal pyrexia ($P = 0.001$) ([Tita 2016](#)).
- Infections NOS ($P = 0.001$) ([Roca 2016a](#)).
- Otitis ($P = 0.005$) ([Cameron 2013](#)).

2. Death

Macrolides did not cause increased mortality in 52 studies with 216,246 participants reporting 6923 events (OR 0.96, 95% CI 0.87 to 1.06; $I^2 = 11\%$; [Analysis 12.1](#)). Five studies reported on number of deaths at various time points; see [Table 2](#) for details ([Giamarellos-Bourboulis 2008](#); [Gurfinkel 1999](#); [Jespersen 2006](#); [Keenan 2018](#); [Van den Broek 2009](#)). We obtained number of deaths (all-cause mortality) at 10-year follow-up of the CLARICOR trial, [Jespersen 2006](#), by e-mail correspondence with [Winkel 2017 \[pers comm\]](#). We judged the evidence for death as of low-quality due to indirectness and imprecision.

3. Subsequent carriage of macrolide-resistant bacteria

Thirteen studies reported on participants with macrolide-resistant bacteria following treatment with macrolide antibiotics ([Table 3](#)). The range of absolute increases across the studies in the numbers of participants carrying macrolide-resistant organisms was 0% to 43%. No clear trend was observed in studies reporting on resistant bacteria at multiple time points: two trials showed an absolute decrease in resistance over time ([Berg 2005](#); [Valery 2013](#)); one showed an absolute increase over time ([Roca 2016a](#)); and one initially reported an absolute increase followed by a decrease ([Sirinavin 2003](#)). Four studies reported a small (< 10%) relative increase in resistance ([Bacharier 2015](#); [Brusselle 2013](#); [McCallum 2015](#); [Wilson 1977](#)), and three studies reported a small relative decrease in resistance ([Berkhof 2013](#); [Gibson 2017](#); [Uzun 2014](#)). [Valery 2013](#) and [Sirinavin 2003](#) showed an initial relative increase in resistance followed by a decrease over time. Eight studies reported on the proportion of macrolide-resistant isolates following macrolide treatment. The absolute increase in resistance ranged from 0% to 55% for studies reporting on

macrolide-resistant isolates at a single follow-up point (Albert 2011; Altenburg 2013; Berg 2005; Seemungal 2008; Tita 2016; Videler 2011; Wilson 1979). A single trial reported on macrolide-resistant isolates at multiple time points, showing an initial absolute increase (at week 26) followed by a gradual decrease to 0% at week 78 (Lildholdt 2003). There was a mixed picture for relative increase in resistance, with three trials showing a small (< 10%) relative decrease in resistance (Albert 2011; Berg 2005; Videler 2011); one showing a small relative increase (Altenburg 2013); and one trial showing an initial relative increase followed by a decrease over time (Lildholdt 2003) (Table 4).

Three trials reported the proportion of macrolide-resistant streptococci isolates (Brusselle 2013; Serisier 2013), of which one trial had two active treatment arms (Malhotra-Kumar 2007a; Malhotra-Kumar 2007b). Absolute increase in resistance decreased over time in Brusselle 2013, Malhotra-Kumar 2007a, and Malhotra-Kumar 2007b. Two trials also reported an initial relative increase in macrolide-resistant bacteria followed by a decrease over time (Brusselle 2013; Malhotra-Kumar 2007b); and Malhotra-Kumar 2007a reported an initial decrease in relative resistance, but its magnitude decreased over time (Table 5).

Subgroup analysis

The protocol prespecified the following subgroup analyses: age groups, type of macrolide, route of administration, antibiotic dosage, and duration of therapy. However, we were unable to undertake all planned subgroup analyses because either there were too few studies in the subgroup (< 3); data were confounded (e.g. subgroups not reported separately); or we decided against 'duration of therapy' from which, together with daily dose, we had hoped to estimate peak or steady-state blood concentrations, but could not. We conducted the following subgroup analyses.

i. Nausea

Type of macrolide: the increased nausea caused by roxithromycin (OR 3.29, 95% CI 1.15 to 9.43) compared with either azithromycin (OR 1.66, 95% CI 1.27 to 2.16) or erythromycin (OR 1.58, 95% CI 1.23 to 2.04) was not significant (test for subgroup differences $P = 0.41$) (Analysis 3.2).

Route of administration: intravenous administration of macrolides (OR 3.04, 95% CI 0.69 to 13.51) was not significantly different from oral administration (OR 1.57, 95% CI 1.35 to 1.81; $P = 0.38$; Analysis 3.3).

ii. Vomiting

Type of macrolide: erythromycin was not significantly more likely to cause vomiting (OR 1.46, 95% CI 1.07 to 1.98) than azithromycin (OR 1.06, 95% CI 0.76 to 1.49; $P = 0.17$; Analysis 3.5).

Route of administration: intravenous administration of macrolides (OR 1.21, 95% CI 0.88 to 1.66) was not significantly different

from oral administration (OR 1.32, 95% CI 0.97 to 1.78; $P = 0.70$; Analysis 3.6).

iii. Abdominal pain

Type of macrolide: erythromycin and azithromycin caused similar increases of abdominal pain (OR 3.16, 95% CI 1.14 to 8.75) and (OR 1.47, 95% CI 1.01 to 2.13), respectively; $P = 0.16$ (Analysis 3.9).

iv. Diarrhoea

Type of macrolide: clarithromycin did not cause diarrhoea significantly more often (OR 2.09, 95% CI 1.70 to 2.56) than azithromycin (OR 1.96, 95% CI 1.37 to 2.81), erythromycin (OR 1.36, 95% CI 0.94 to 1.98), or roxithromycin (OR 0.88, 95% CI 0.38 to 2.07); $P = 0.07$ (Analysis 3.11).

v. Gastrointestinal NOS

Type of macrolide: erythromycin was not significantly more likely to cause gastrointestinal adverse events NOS (OR 4.00, 95% CI 1.83 to 8.74) than azithromycin (OR 1.77, 95% CI 1.30 to 2.42); $P = 0.06$ (Analysis 3.13).

vi. Deaths

Type of macrolide: roxithromycin did not cause death significantly more often (OR 1.03, 95% CI 0.76 to 1.41) than azithromycin (OR 0.97, 95% CI 0.85 to 1.10), clarithromycin (OR 0.86, 95% CI 0.59 to 1.24), or erythromycin (OR 0.73, 95% CI 0.38 to 1.40); $P = 0.74$ (Analysis 12.2).

Route of administration: intravenous administration of macrolides (OR 0.83, 95% CI 0.63 to 1.10) was not significantly different from oral administration (OR 0.98, 95% CI 0.88 to 1.10); $P = 0.28$ (Analysis 12.3).

Sensitivity analyses

We decided a priori to perform sensitivity analyses by excluding those studies with missing data on the outcome (adverse events). However, none of the studies that provided data for the meta-analyses had more than 20% of randomised participants lost to follow-up, that is were assessed as being at high risk of attrition bias.

Supplementary data

In this Cochrane Review we have reported on any reported adverse event that occurred in 5% or more of any group. However, we extracted all adverse events and grouped them by primary System Organ Class, according to the MedDRA coding system (MedDRA 2018). See adverse events by System Organ Classes: threshold \geq

5%, [Hansen 2018a](#), and adverse events by System Organ Classes
< 5%, [Hansen 2018b](#).

ADDITIONAL SUMMARY OF FINDINGS *[Explanation]*

Other adverse events in people taking macrolide antibiotics versus placebo for any indication						
Patient or population: any indication Setting: any setting Intervention: macrolide antibiotics (azithromycin, clarithromycin, erythromycin, or roxithromycin, administered by any route) Comparison: placebo						
Outcomes	Anticipated absolute effects* (95% CI)		Relative effect (95% CI)	No of participants (studies)	Quality of the evidence (GRADE)	Comments
	Risk with placebo	Risk with macrolide antibiotics				
Cardiac disorders	73 per 1000	64 per 1000 (41 to 99)	OR 0.87 (0.54 to 1.40)	1715 (7 RCTs)	⊕○○○ VERY LOW ¹²	
Hearing loss	187 per 1000	230 per 1000 (187 to 281)	OR 1.30 (1.00 to 1.70)	1369 (4 RCTs)	⊕⊕○○ LOW ¹³	NNTH = 24
Taste disturbance	27 per 1000	119 per 1000 (43 to 290)	OR 4.95 (1.64 to 14.93)	932 (5 RCTs)	⊕⊕○○ LOW ⁴	NNTH = 11
Hepatobiliary disorders	48 per 1000	50 per 1000 (14 to 172)	OR 1.04 (0.27 to 4.09)	443 (4 RCTs)	⊕○○○ VERY LOW ⁴⁵	
Deaths	34 per 1000	32 per 1000 (29 to 35)	OR 0.96 (0.87 to 1.06)	216,246 (52 RCTs)	⊕⊕○○ LOW ¹⁶	
<p>* The risk in the intervention group (and its 95% confidence interval) is based on the assumed risk in the comparison group and the relative effect of the intervention (and its 95% CI).</p> <p>CI: confidence interval; NNTH: number needed to treat for an additional harmful outcome; OR: odds ratio; RCT: randomised controlled trial</p>						

GRADE Working Group grades of evidence

High quality: Further research is very unlikely to change our confidence in the estimate of effect.

Moderate quality: Further research is likely to have an important impact on our confidence in the estimate of effect and may change the estimate.

Low quality: Further research is very likely to have an important impact on our confidence in the estimate of effect and is likely to change the estimate.

Very low quality: We are very uncertain about the estimate.

¹Downgraded one level due to imprecision. The outcome was reported in only a small proportion of the included studies.

²Downgraded two levels due to risk of bias. High risk of reporting bias for [Kim 2004](#), as they only report on major cardiac events and no other possible adverse events. Importantly, the study population consists of participants with acute coronary syndrome who underwent percutaneous coronary intervention. High risk of bias for [Gupta 1997](#), as they report on adverse events as a total for both treatment regimens (azithromycin dose 1500 mg or 3000 mg). Importantly, the study population consists of male survivors of myocardial infarction, and the events are reported as adverse cardiovascular events.

³Downgraded one level due to risk of bias. High risk of reporting bias for [Saiman 2003](#), as hearing loss (judged by audiology testing) was only reported for about 50% of participants assigned.

⁴Downgraded two levels due to very serious imprecision. The outcome was reported in only a very small proportion of the included studies, and there were large confidence intervals.

⁵Downgraded one level due to indirectness. Two out of four studies did not clearly state adverse events as an outcome or did not report on standardised adverse event ascertainment ([Aly 2007](#); [Black 2001](#)).

⁶Downgraded one level due to indirectness. Death is reported in this review regardless if reported as a primary outcome or adverse event in the primary studies.

DISCUSSION

Summary of main results

This multi-indication review included 183 randomised, placebo-controlled trials (RCTs) involving a total of 252,886 participants. The indications for macrolide antibiotics varied greatly, with most studies using macrolides for the treatment or prevention of acute respiratory tract infections, cardiovascular diseases, chronic respiratory diseases, gastrointestinal conditions, or urogynaecological problems. Azithromycin and erythromycin were more commonly studied than clarithromycin and roxithromycin.

The most commonly reported adverse events were gastrointestinal. Participants taking macrolide antibiotics experienced vomiting, nausea, diarrhoea, abdominal pain, and gastrointestinal disorders NOS significantly more often than those taking a placebo.

We found low-quality evidence that macrolides caused taste disturbances, although there were wide confidence intervals and moderate heterogeneity.

Participants taking macrolides experienced hearing loss more often than those taking a placebo, although the findings were non-significant.

We did not find any evidence that macrolides caused more cardiac disorders, hepatobiliary disorders, or changes in liver enzymes compared to placebo.

In the overall meta-analysis there was no evidence of an increase in deaths in participants treated with macrolides compared to those treated with placebo.

Very few of the included studies reported on macrolide-resistant bacteria. Macrolide-resistant bacteria were more commonly identified among participants immediately after exposure to the antibiotic, as expected, but there was little pattern of the decay of resistance thereafter.

Pharmaceutical companies supplied the trial medication or provided funding, or both, for about 50% of the included studies.

Overall completeness and applicability of evidence

Some of the outcomes were based on very few studies, despite the large total (183 trials) of included studies. However, most studies did report on some adverse events, and only 20 studies did not report on any adverse events.

The strengths of this review include the large set of RCTs to analyse. Randomised controlled trials avoid the complexity of attempting to distinguish symptoms caused by the treatment (antibiotics) or the disease (for which antibiotics were used), which makes observational studies weak for answering this question. Additionally, we included trials that allowed concomitant medications (when they were equally available in the placebo group), which might have caused drug interactions, and possibly have amplified any

adverse event rates, which is an advantage when generalising to normal use.

One limitation is the assumptions made to decide what outcomes are adverse events and which are disease outcomes (for trials testing antibiotic efficacy); deaths, cardiac disorders, and symptoms of acute respiratory infections are examples. Furthermore, it was not possible to test dose effects because of the confusion surrounding the different forms of macrolide, especially erythromycin (which was used in estolate, stearate, base, and ethylsuccinate forms). A failure of most studies to report participant age groups' data discretely meant that we could not analyse the effect of age on adverse events.

When trial authors reported adverse events, it was not always obvious if they reported the numbers of adverse events or the numbers of participants with adverse events. Consequently, there is a risk of double-counting when performing a systematic review reporting adverse events data. In this systematic review, we aimed to report only adverse events from trials that reported the numbers of participants with adverse events. However, some of the included studies did not clearly specify if they reported on participants with adverse events, and in those cases our assessments have been based on inferences made by comparing the total numbers of participants and events they reported.

We tried to collect information on the follow-up period for reporting on adverse events from all of the included studies. However, in most cases it was not possible to calculate the follow-up period for the reporting of adverse events, as most trial authors only clearly reported the follow-up period for the main outcome(s) and not for adverse events.

We did not plan to perform a subgroup analysis based on indications for macrolide treatment, as we anticipated that adverse events are not disease-specific. However, different populations might experience different adverse events. For example, people with certain susceptibility factors have an increased risk of arrhythmias in response to macrolides (Albert 2014). Nevertheless, such differences need not necessarily be related to different indications for treatment rather than differences in individual susceptibility.

Quality of the evidence

The quality of evidence according to GRADE assessment ranged from very low (cardiac disorders, change in liver enzymes, hepatobiliary disorders) to low (abdominal pain, death, diarrhoea, dizziness, hearing loss, skin and soft tissue infections, taste disturbance, wheeze) to moderate (appetite loss, blood infection, cough, fever, gastrointestinal disorders NOS, headache, itching, nausea, nausea and vomiting, rash, respiratory symptoms NOS, respiratory tract infections, vomiting). We downgraded the quality of the evidence due to high risk of reporting bias, inconsistency, indirectness, and imprecision.

Potential biases in the review process

The interpretation of an adverse event differed significantly between trial authors. For example, some authors reported on pneumonia as a complication and wheezing as a disease-specific symptom, while others reported on these as an adverse event. When extracting data from the included trials, two review authors independently searched for any information that could be interpreted as an adverse event, regardless of how this was reported in the original trial. Consequently, this review may report on outcomes that some trial authors did not consider to be an adverse event. An exception was the study by [Andremont 1981](#), which we excluded from the meta-analysis on diarrhoea as the trial tested a macrolide antibiotic versus placebo for the prevention of traveller's diarrhoea and reported on diarrhoea as a primary outcome. We assessed the reported cases of diarrhoea (four participants in the placebo group) as caused by virus/bacteria, rather than by treatments.

Less than one-third of the included RCTs reported on death (52 studies), and even fewer reported on data on macrolide-resistant bacteria (24 studies). There is strong evidence that much of the information on adverse events remains unpublished, and that the number - and range - of adverse events is higher in unpublished versions of the same study ([Golder 2016](#)). We searched six databases, the reference lists of included trials, the World Health Organization (WHO) International Clinical Trials Registry Platform and ClinicalTrials.gov for ongoing trials, and exploited the reference lists of previous Cochrane Reviews on macrolide antibiotics. We also contacted authors if they reported incompletely on adverse events and contact details (an e-mail address) were available. However, we did not contact each of the 183 trial authors asking for unpublished data on adverse events, and consequently it is possible that we missed information on adverse events, including death and data on macrolide-resistant bacteria.

The methods used for eliciting adverse events varied greatly between the included trials and included spontaneous reporting, asking participants, use of a questionnaire, identification during a clinical examination, and/or laboratory testing. Also, many studies did not provide any information on how the information on adverse events was obtained. A newly published Cochrane Review raises concerns that methods used for eliciting adverse events may influence the detection of these data ([Allen 2018](#)). The review authors found that there was a risk for underdetection of adverse events in studies using a more general elicitation method compared to those using a comprehensive method ([Allen 2018](#)). This possible underdetection of adverse events might have compromised our ability to pool data, as we required at least three studies reporting on a specific adverse event in order to perform a meta-analysis.

Agreements and disagreements with other studies or reviews

This Cochrane Review is the first multi-indication review on ad-

verse events in people taking macrolides that includes studies using the same intervention for different diseases ([Chen 2014](#)). However, several other reviews have presented data on adverse events in people taking macrolides for various indications. Some reviews, such as [Ni 2015](#), have only presented the total number of adverse events, whilst other authors have presented data for specific adverse events ([Shi 2014](#)). [Shi 2014](#) studied macrolides for bronchiectasis, presenting both efficacy and adverse outcomes, and finding abdominal pain (risk ratio (RR) 6.2, 95% CI 1.43 to 26.83) and diarrhoea (RR 2.89, 95% CI 1.13 to 7.35) significantly more often in participants treated with a macrolide than in those treated with a placebo. Also, in line with our findings, that review found no increased risk of headache in participants treated with a macrolide (RR 0.62, 95% CI 0.17 to 2.29). Reporting of other adverse events in the Cochrane Review by Shi and colleagues was limited by lack of statistical power ([Shi 2014](#)).

The absence of a signal of liver damage in this review contrasts with older reports that macrolide antibiotics, erythromycin in particular, can cause two different types of liver damage - changes in liver enzymes and cholestatic jaundice ([Braun 1976](#); [Ginsburg 1976](#)). There are several possible explanations for the dissonance between our review and the previous reports. Because many of the older reports were anecdotal, the associations may have occurred purely by chance; alternatively, newer formulations of erythromycin may be less hepatotoxic; previous observational studies may have been confounded by indication, hepatobiliary adverse effects having been caused by the infections being treated; or the risk of hepatotoxicity may be real but too small to have met our eligibility entry requirement that adverse events should have affected $\geq 5\%$ of participants. Settling this question may need interrogation of large data sets beyond the remit of this review.

Findings when cardiovascular adverse events are reported in people taking macrolide antibiotics are contradictory. Observational studies have shown that treatment with macrolide antibiotics is associated with an increased risk of cardiovascular outcomes, including cardiovascular deaths, myocardial infarction, and arrhythmias ([Wong 2017](#)). In contrast, meta-analyses of RCTs did not show an increased cardiovascular risk ([Wong 2017](#)). Our findings concur with the RCT-derived data, as we did not find evidence of an increased risk of cardiac disorders in participants taking a macrolide antibiotic compared with placebo.

AUTHORS' CONCLUSIONS

Implications for practice

Antimicrobial resistance is one of the key global health problems facing our generation, with antibiotic use being the main driver ([O'Neill 2014](#); [WHO 2018](#)). Most antibiotics used in humans are used in primary care ([DANMAP 2016](#)), and particularly in general practice ([Aabenhus 2016](#)). For some infections, such as

acute respiratory infections, the benefits of antibiotic treatment are minimal, if any. We undertook this systematic review to quantify adverse events in people using macrolide antibiotics, independently of the indication or effects of treatment, and found that macrolides as a group increased rates of gastrointestinal adverse events. The intention of this review is to support clinicians and patients in evaluating harms as well as benefits in the choice of management when antibiotics are contemplated.

Implications for research

Poor and inconsistent reporting of adverse events in clinical trials is well known (Hodkinson 2013). Most trials reported on some adverse events, or at least stated that no adverse events were observed. Nonetheless, trial authors are encouraged to clearly state adverse events (including data on resistant bacteria) as outcomes; to report on the methods used for eliciting adverse events; and preferably to report both the number of each specific adverse event and the number of people with each event in both the intervention and control groups.

Most systematic reviews of antimicrobial treatments ignore the problem of antimicrobial resistance (Leibovici 2003), and a framework for addressing antibiotic resistance in systematic reviews has recently been proposed for use in Cochrane Review protocols and Cochrane Reviews (Leibovici 2016). A revised version of the Strengthening the Reporting of Observational Studies in Epidemiology (STROBE) framework was published in 2016 to increase the appropriateness of reporting for epidemiological studies, focusing on the link between resistant bacteria and antibiotic use (Tacconelli 2016). Only 24 (13%) of the trials included in our review provided useful data on macrolide-resistant bacteria. Consequently, not only review authors, but also authors conducting primary research on antimicrobial treatments are encouraged to

measure and report on resistance data in future research projects.

ACKNOWLEDGEMENTS

We wish to thank the staff and editors of the Cochrane Acute Respiratory Infections Group for their invaluable support during the review process.

We also wish to thank Jane Knight from the MedDRA Maintenance and Support Services Organization for her kind support in using the MedDRA classification system. MedDRA® trademark is registered by the International Federation of Pharmaceutical Manufacturers & Associations on behalf of the International Council for Harmonisation of Technical Requirements for Pharmaceuticals for Human Use.

We gratefully acknowledge the translators: Oyungerel Byambasuren (Russian), Loai Albarqouni (German), Athanasios Raikos (Greek), Chia Ming Len (Chinese), Jing Liu (Chinese), and Seyedehzoya Ashabi (Persian).

We sincerely wish to thank the following trial authors for providing additional data or responding to the review authors' queries, or both: Ricardo Mosquera, Anne Chang, Helene Kobbernagel, Jane Lindschou, Per Winkel, Nicholas Grassly, Gagandeep Kang, Jacob John, Guy Brusselle, Anwar Batieha, Neil C Thomsen, Najia Ahmed, Annette Hoegh, Steen Vammen, Ramazan Ozdemir, Richard Martin, Wim Janssens, Simon Brill, Anna Roca, Patricia Pavlinac, Rashida Ferrand, and Heather Powell.

Finally, we thank the following people for commenting on the draft of this review: Ankur Barua, Jeffrey Linder, Mutsuo Yamaya, Conor Teljeur, Tom Fahey, and Chris Cates. We thank Lisa Winer for copy-editing the final draft.

REFERENCES

References to studies included in this review

Agarwal 2012 {published data only}

Agarwal E, Pradeep AR, Bajaj P, Naik SB. Efficacy of local drug delivery of 0.5% clarithromycin gel as an adjunct to non-surgical periodontal therapy in the treatment of current smokers with chronic periodontitis: a randomized controlled clinical trial. *Journal of Periodontology* 2012;**83**(9):1155–63.

Agarwal 2017 {published data only}

Agarwal E, Bajaj P, Naik SB, Pradeep AR. Locally delivered 0.5% azithromycin as an adjunct to non-surgical treatment in patients with chronic periodontitis with type 2 diabetes: a randomized controlled clinical trial. *Journal of Periodontology* 2017;**88**(12):1281–7.

Ahmed 2014 {published data only}

Ahmed N, Ifitikhar N, Bashir U, Rizvi SD, Sheikh ZI, Manzur A. Efficacy of clarithromycin in pityriasis rosea. *Journal of the College of Physicians and Surgeons Pakistan* 2014;**24**(11):802–5.

Akhyani 2003 {published data only}

Akhyani M. The efficacy of oral erythromycin in the treatment of patients with pityriasis rosea: a randomized double blind, placebo controlled clinical trial. *Iranian Journal of Dermatology* 2003;7:3.

Albert 2011 {published data only}

Albert RK, Bailey WC, Casaburi R, Connett J, Cooper A, Criner GJ, et al. Chronic azithromycin decreases the frequency of chronic obstructive pulmonary disease exacerbations. *American Journal of Respiratory and Critical*

Care Medicine 2011;**183**:A6416.

* Albert RK, Connett J, Bailey WC, Casaburi R, Cooper JA, Criner GJ, et al. Azithromycin for prevention of exacerbations of COPD. *New England Journal of Medicine* 2011;**365**(8):689–98.

Albert RK, Connett J, Bailey WC, Casaburi R, Cooper JA, Criner GJ, et al. Long-term azithromycin decreases COPD exacerbations. *Respirology* 2013;**18**:5.

Albert RK, Connett J, Curtis JL, Martinez FJ, Han MK, Lazarus SC, et al. Mannose-binding lectin deficiency and acute exacerbations of chronic obstructive pulmonary disease. *International Journal of Chronic Obstructive Pulmonary Disease* 2012;**7**:767–77.

Han MK, Tayob N, Murray S, Dransfield MT, Washko G, Scanlon PD, et al. Predictors of chronic obstructive pulmonary disease exacerbation reduction in response to daily azithromycin therapy. *American Journal of Respiratory and Critical Care Medicine* 2014;**189**(12):1503–8.

Martinez FJ, Connett J, Voelker H, Criner GJ, Han MK, Make BJ, et al. Chronic azithromycin therapy decreases the risk of re-hospitalization in patients with COPD. *American Journal of Respiratory and Critical Care Medicine* 2013;**187**:A4383.

O'Reilly P, Jackson P, Dransfield MT, Blalock JE.

Azithromycin treatment reduces levels of PGP and MPO in sputum of subjects with COPD. *American Journal of Respiratory and Critical Care Medicine* 2012;**185**:A1290.

Sadatsafavi M, Sin DD, Zafari Z, Criner G, Connett JE, Lazarus S, et al. The association between rate and severity of exacerbations in chronic obstructive pulmonary disease: an application of a joint frailty-logistic model. *American Journal of Epidemiology* 2016;**184**(9):681–9.

Alger 1991 {published data only}

Alger LS, Lovchik JC. Comparative efficacy of clindamycin versus erythromycin in eradication of antenatal Chlamydia trachomatis. *American Journal of Obstetrics and Gynecology* 1991;**165**(2):375–81.

Altenburg 2013 {published data only}

Altenburg J, De Graaff C, Van Der Werf T, Boersma W. Long term azithromycin treatment: a randomised placebo-controlled trial in non-CF bronchiectasis; results from the BAT trial. *European Respiratory Journal* 2011;**38**(Suppl 55):1924.

Altenburg J, Wolf R, Go S, van Rijn P, Boersma W, van der Werf T. Changes of computed tomography features of bronchiectasis during one year of azithromycin treatment. *European Respiratory Journal* 2016;**48**(Suppl 60):OA278.

* Altenburg J, de Graaff CS, Stienstra Y, Sloos JH, van Haren EH, Koppers RJ, et al. Effect of azithromycin maintenance treatment on infectious exacerbations among patients with non-cystic fibrosis bronchiectasis: the BAT randomized controlled trial. *JAMA* 2013;**309**:1251–9.

Boersma W, Altenburg J, Werf T. Evaluation of symptoms score and QoL in azithromycin maintenance treatment: results of a RCT in patients with bronchiectasis. *American Journal of Respiratory and Critical Care Medicine* 2012;**185**:A3658.

Altraif 2011 {published data only}

* Altraif I, Handoo FA, Aljumah A, Alalwan A, Dafalla M, Saeed AM, et al. Effect of erythromycin before endoscopy in patients presenting with variceal bleeding: a prospective, randomized, double-blind, placebo-controlled trial. *Gastrointestinal Endoscopy* 2011;**73**(2):245–50.

Altraif IH. Effect of intravenous bolus infusion of erythromycin prior to endoscopy in patients presenting with variceal bleeding: a prospective, randomized, placebo controlled, double blind trial. *Hepatology* 2009;**50**:402A.

Aly 2007 {published data only}

Aly H, Abdel-Hady H, Khashaba M, El-Badry N. Erythromycin and feeding intolerance in premature infants: a randomized trial. *Journal of Perinatology* 2007;**27**(1):39–43.

Amali 2015 {published data only}

Amali A, Saedi B, Rahavi-Ezabadi S, Ghazavi H, Hassanpoor N. Long-term postoperative azithromycin in patients with chronic rhinosinusitis: a randomized clinical trial. *American Journal of Rhinology & Allergy* 2015;**29**(6):421–4.

Amer 2006 {published data only}

Amer A, Fischer H. Azithromycin does not cure pityriasis rosea. *Pediatrics* 2006;**117**(5):1702–5.

Amland 1995 {published data only}

Amland PF, Andenaes K, Samdal F, Lingaas E, Sandsmark M, Abyholm F, et al. A prospective, double-blind, placebo-controlled trial of a single dose of azithromycin on postoperative wound infections in plastic surgery. *Plastic and Reconstructive Surgery* 1995;**96**(6):1378–83.

Andere 2017 {published data only}

Andere N, dos Santos NC, Araujo CF, Mathias IF, Taiete T, Casarin RC, et al. Clarithromycin as an adjunct to one-stage full-mouth ultrasonic periodontal debridement in generalized aggressive periodontitis: a randomized controlled clinical trial. *Journal of Periodontology* 2017;**88**(12):1244–52.

Andersen 1998 {published data only}

Andersen SL, Oloo AJ, Gordon DM, Ragama OB, Aleman GM, Berman JD, et al. Successful double-blinded, randomized, placebo-controlled field trial of azithromycin and doxycycline as prophylaxis for malaria in western Kenya. *Clinical Infectious Diseases* 1998;**26**(1):146–50.

Anderson 1999 {published data only}

Anderson JL, Muhlestein JB. The ACADEMIC study in perspective (azithromycin in coronary artery disease: elimination of myocardial infection with Chlamydia). *Journal of Infectious Diseases* 2000;**181**(3):S569–71.

* Anderson JL, Muhlestein JB, Carlquist J, Allen A, Trehan S, Nielson C, et al. Randomized secondary prevention trial of azithromycin in patients with coronary artery disease and serological evidence for Chlamydia pneumoniae infection: the azithromycin in coronary artery disease: elimination of myocardial infection with chlamydia (ACADEMIC) study. *Circulation* 1999;**99**(12):1540–7.

Muhlestein JB, Anderson JL, Carlquist JF, Salunkhe K, Horne BD, Pearson RR, et al. Randomized secondary

- prevention trial of azithromycin in patients with coronary artery disease: primary clinical results of the ACADEMIC study. *Circulation* 2000;**102**(15):1755–60.
- Semaan HB, Gurbel PA, Anderson JL, Muhlestein JB, Carlquist JF, Horne BD, et al. The effect of chronic azithromycin therapy on soluble endothelium-derived adhesion molecules in patients with coronary artery disease. *Journal of Cardiovascular Pharmacology* 2000;**36**(4):533–7.
- Andreumont 1981 {published data only}**
Andreumont A, Tancrede C. Reduction of the aerobic gram negative bacterial flora of the gastro-intestinal tract and prevention of traveller's diarrhea using oral erythromycin. *Annales de Microbiologie* 1981;**132 B**(3):419–27.
- Anthony 2014 {published data only}**
Anthony AI, Muthukumaru U. Efficacy of azithromycin in the treatment of bronchiectasis. *Respirology* 2014;**19**(8):1178–82.
- Avci 2013 {published data only}**
Avci O, Tanyildizi T, Kusku E. A comparison between the effectiveness of erythromycin, single-dose clarithromycin and topical fusidic acid in the treatment of erythrasma. *Journal of Dermatological Treatment* 2013;**24**(1):70–4.
- Bacharier 2015 {published data only}**
Bacharier LB, Guilbert TW, Mauger DT, Boehmer S, Beigelman A, Fitzpatrick AM, et al. Early administration of azithromycin and prevention of severe lower respiratory tract illnesses in preschool children with a history of such illnesses: a randomized clinical trial. *JAMA* 2015;**314**(19):2034–44.
- Bajaj 2012 {published data only}**
Bajaj P, Pradeep AR, Agarwal E, Kumari M, Naik SB. Locally delivered 0.5% clarithromycin, as an adjunct to nonsurgical treatment in chronic periodontitis with well-controlled type 2 diabetes: a randomized controlled clinical trial. *Journal of Investigative and Clinical Dentistry* 2012;**3**(4):276–83.
- Bala 2008 {published data only}**
Bala I, Prasad K, Bhukal I, Nakra D, Pratap M. Effect of preoperative oral erythromycin, erythromycin-ranitidine, and ranitidine-metoclopramide on gastric fluid pH and volume. *Journal of Clinical Anesthesia* 2008;**20**(1):30–4.
- Ballard 2011 {published data only}**
Ballard HO, Bernard P, Whitehead V, Grider D, England J, Tucker M, et al. Use of azithromycin for the early treatment of *Ureaplasma* spp in preterm infants: a randomized, double-blind, placebo controlled trial. Pediatric Academic Societies Annual Meeting; 2009 May 2-5; Baltimore (MD). 2009.
Ballard HO, Bernard PA, Hayes D, Anstead MI, Desai NS, Smart EJ, et al. Use of azithromycin for the prevention of bronchopulmonary dysplasia: a randomized, double-blind, placebo controlled trial. *American Journal of Respiratory and Critical Care Medicine* 2009;**179**:A4126.
* Ballard HO, Shook LA, Bernard P, Anstead MI, Kuhn R, Whitehead V, et al. Use of azithromycin for the prevention of bronchopulmonary dysplasia in preterm infants: a randomized, double-blind, placebo controlled trial. *Pediatric Pulmonology* 2011;**46**(2):111–8.
- Banerjee 2004 {published data only}**
* Banerjee D, Honeybourne D, Khair OA. The effect of oral clarithromycin on bronchial airway inflammation in moderate-to-severe stable COPD: a randomized controlled trial. *Treatments in Respiratory Medicine* 2004;**3**(1):59–65.
Banerjee D, Khair OA, Honeybourne D. The effect of oral clarithromycin on health status and sputum bacteriology in stable COPD. *Respiratory Medicine* 2005;**99**(2):208–15.
- Barkhordar 2018 {published data only}**
Barkhordar M, Mohammadi M, Shamshiri AR, Hadjibabaie M, Ghavamzadeh A. Azithromycin for prevention of graft-versus-host disease: a randomized placebo-controlled trial. *International Journal of Hematology-Oncology and Stem Cell Research* 2018;**12**(2):77–83.
- Beigelman 2015 {published data only}**
Beigelman A, Bacharier LB, Buller R, Mason S, Baty J, Schechtman KB, et al. The effect of azithromycin on RSV load and recurrent wheezing among infants hospitalized with RSV bronchiolitis. *American Journal of Respiratory and Critical Care Medicine* 2015;**191**:A2634.
* Beigelman A, Isaacson-Schmid M, Sajol G, Baty J, Rodriguez OM, Leege E, et al. Randomized trial to evaluate azithromycin's effects on serum and upper airway IL-8 levels and recurrent wheezing in infants with respiratory syncytial virus bronchiolitis. *Journal of Allergy and Clinical Immunology* 2015;**135**(5):1171–8.
- Berg 2005 {published data only}**
Berg HF, Maraha B, Scheffer GJ, Peeters MF, Kluytmans J. Effect of clarithromycin on inflammatory markers in patients with atherosclerosis. *Clinical and Diagnostic Laboratory Immunology* 2003;**10**(4):525–8.
* Berg HF, Maraha B, Scheffer GJ, Quarles-van Ufford M, Vandenbroucke-Grauls CM, Peeters MF, et al. Treatment with clarithromycin prior to coronary artery bypass graft surgery does not prevent subsequent cardiac events. *Clinical Infectious Diseases* 2005;**40**(3):358–65.
Berg HF, Maraha B, van der Zee A, Gielis SK, Roholl PJ, Scheffer GJ, et al. Effect of clarithromycin treatment on *Chlamydia pneumoniae* in vascular tissue of patients with coronary artery disease: a randomized, double-blind, placebo-controlled trial. *Journal of Clinical Microbiology* 2005;**43**(3):1325–9.
Berg HF, Tjhi JH, Scheffer GJ, Peeters MF, van Keulen PH, Kluytmans JA, et al. Emergence and persistence of macrolide resistance in oropharyngeal flora and elimination of nasal carriage of *Staphylococcus aureus* after therapy with slow-release clarithromycin: a randomized, double-blind, placebo-controlled study. *Antimicrobial Agents and Chemotherapy* 2004;**48**(11):4183–8.
- Bergeron 2017 {published data only}**
Bergeron A, Chevret S, Granata A, Chevallier P, Vincent L, Huynh, A, et al. Effect of azithromycin on airflow decline-free survival after allogeneic hematopoietic stem cell

- transplant: the ALLOZITHRO randomized clinical trial. *JAMA* 2017;**318**(6):557–66.
- Berkhof 2013** *{published data only}*
- * Berkhof FF, Doornewaard-ten Hertog NE, Uil SM, Kerstjens HA, van den Berg JW. Azithromycin and cough-specific health status in patients with chronic obstructive pulmonary disease and chronic cough: a randomised controlled trial. *Respiratory Research* 2013;**14**(1):125.
 - Berkhof FF, Ten Hertog NE, Uil SM, Kerstjens HA, Van Den Berg JK. Randomized controlled trial of prophylactic azithromycin on cough-specific health status in patients with chronic obstructive pulmonary disease. *American Journal of Respiratory and Critical Care Medicine* 2013;**187**: A2449.
- Berne 2002** *{published data only}*
- Berne JD, Norwood SH, McAuley CE, Vallina VL, Villareal D, Weston J, et al. Erythromycin reduces delayed gastric emptying in critically ill trauma patients: a randomized, controlled trial. *Journal of Trauma* 2002;**53**(3):422–5.
- Black 2001** *{published data only}*
- Allegra L, Blasi F. Chlamydia pneumoniae and bronchial asthma. 16th World Congress of Asthma; 1999 Oct 17-20; Buenos Aires. 1999:186–9.
 - * Black PN, Blasi F, Jenkins CR, Scicchitano R, Mills GD, Rubinfeld AR, et al. Trial of roxithromycin in subjects with asthma and serological evidence of infection with Chlamydia pneumoniae. *American Journal of Respiratory and Critical Care Medicine* 2001;**164**(4):536–41.
- Bonacini 1993** *{published data only}*
- Bonacini M, Quiason S, Reynolds M, Gaddis M, Pemberton B, Smith O. Effect of intravenous erythromycin on postoperative ileus. *American Journal of Gastroenterology* 1993;**88**(2):208–11.
- Botero 2013** *{published data only}*
- * Botero JE, Yepes FL, Ochoa SP, Hincapié JP, Roldan N, Ospina CA, et al. Effects of periodontal non-surgical therapy plus azithromycin on glycemic control in patients with diabetes: a randomized clinical trial. *Journal of Periodontal Research* 2013;**48**(6):706–12.
 - Hincapié JP, Castrillon CA, Yepes FL, Roldan NB, Becerra MA, Moreno SM, et al. Microbiological effects of periodontal therapy plus azithromycin in patients with diabetes: results from a randomized clinical trial. *Acta Odontologica Latinoamericana* 2014;**27**(2):89–95.
- Branden 2004** *{published data only}*
- Branden E, Koyi H, Gnarp J, Gnarp H, Tornling G. Intermittent azithromycin treatment for respiratory symptoms in patients with chronic Chlamydia pneumoniae infection. *Scandinavian Journal of Infectious Diseases* 2004;**36**(11-12):811–6.
- Brickfield 1986** *{published data only}*
- Brickfield FX, Carter WH, Johnson RE. Erythromycin in the treatment of acute bronchitis in a community practice. *Journal of Family Practice* 1986;**23**(2):119–22.

- Brill 2015** *{published data only}*
- Brill S, James P, Cuthbertson L, Cookson W, Moffatt M, Wedzicha J. Haemophilus dominance of the stable COPD microbiome is associated with greater bacterial load and inflammation and is modulated by prophylactic antibiotic therapy. *European Respiratory Journal* 2015;**46**(Suppl 59): OA4746.
 - * Brill SE, Law M, El-Emir E, Allinson JP, James P, Maddox V, et al. Effects of different antibiotic classes on airway bacteria in stable COPD using culture and molecular techniques: a randomised controlled trial. *Thorax* 2015;**70** (10):930–8.
- Brusselle 2013** *{published data only}*
- * Brusselle GG, VanderStichele C, Jordens P, Deman R, Slabbynck H, Ringoet V, et al. Azithromycin for prevention of exacerbations in severe asthma (AZISAST): a multicentre randomised double-blind placebo-controlled trial. *Thorax* 2013;**68**(4):322–9.
 - Lavens M, Brusselle G, Verleden G, De Wever W, Coolen J, Verschakelen J. Air-trapping on HRCT as a marker for patient outcome in severe asthmatics treated with azithromycin. *European Respiratory Journal* 2014;**44**(Suppl 58):P656.
- Bystedt 1980** *{published data only}*
- Bystedt H, Nord CE, Nordenram A. Effect of azidocillin, erythromycin, clindamycin and doxycycline on postoperative complications after surgical removal of impacted mandibular third molars. *International Journal of Oral Surgery* 1980;**9**(3):157–65.
- Cameron 2013** *{published data only}*
- * Cameron EJ, Chaudhuri R, Mair F, McSharry C, Greenlaw N, Weir CJ, et al. Randomised controlled trial of azithromycin in smokers with asthma. *European Respiratory Journal* 2013;**42**(5):1412–5.
 - Cameron EJ, Chaudhuri R, McSharry C, Greenlaw N, Weir CJ, Jolly L, et al. Effects of azithromycin on asthma control, airway inflammation and bacterial colonisation in smokers with asthma: a randomized controlled trial. *American Journal of Respiratory and Critical Care Medicine* 2012;**185**:A3965.
- Carbonell 2006** *{published data only}*
- Carbonell N, Godard V, Serfaty L, Best N, Poupon R. IV erythromycin improves gastric lavage in acute upper gastrointestinal bleeding: a randomized controlled trial. *Journal of Hepatology* 2005;**42**:78.
 - * Carbonell N, Pauwels A, Serfaty L, Boelle PY, Beccquemont L, Poupon R. Erythromycin infusion prior to endoscopy for acute upper gastrointestinal bleeding: a randomized, controlled, double-blind trial. *American Journal of Gastroenterology* 2006;**101**(6):1211–5.
- Cercek 2003** *{published data only}*
- Cercek B, Shah PK, Noc M, Zahger D, Zeymer U, Matetzky S, et al. Effect of short-term treatment with azithromycin on recurrent ischaemic events in patients with acute coronary syndrome in the azithromycin in acute coronary syndrome (AZACS) trial: a randomised controlled trial. *Lancet* 2003; Vol. 361, issue 9360:809–13.

Clement 2006 {published data only}

* Clement A, Tamalet A, Leroux E, Ravilly S, Fauroux B, Jais JP. Long term effects of azithromycin in patients with cystic fibrosis: a double blind, placebo controlled trial. *Thorax* 2006;**61**(10):895–902.
Clement A, Tamalet A, Leroux E, Ravilly S, Jais J. Long term effects and clinical outcome of low-dose azithromycin in young patients with cystic fibrosis: a multicenter, randomized, double-blind, placebo-controlled trial. *Pediatric Pulmonology* 2005;**40**(Suppl 28):285.
Clement A, Tamalet A, Roux E, Ravilly S, Jais JP. Long term effects and clinical outcome of low-dose azithromycin in young patients with cystic fibrosis: a multicenter, randomized, double-blind, placebo-controlled trial. *Journal of Cystic Fibrosis* 2005;**4**(Suppl 1):S68.

Corris 2015 {published data only}

Corris P, Small T, Ryan V, Lordan J, Fisher AJ, Meachery G, et al. A randomised controlled trial of azithromycin therapy in bronchiolitis obliterans syndrome (BOS) post lung transplantation. *American Journal of Respiratory and Critical Care Medicine* 2012;**185**:A5324.
* Corris PA, Ryan VA, Small T, Lordan J, Fisher AJ, Meachery G, et al. A randomised controlled trial of azithromycin therapy in bronchiolitis obliterans syndrome (BOS) post lung transplantation. *Thorax* 2015;**70**(5): 442–50.
Corris PA, Small T, Ryan VA, Lordan J, Fisher AJ, Meachery G, et al. A randomised controlled trial of azithromycin therapy in bronchiolitis obliterans syndrome (BOS) post lung transplantation. *Journal of Heart and Lung Transplantation* 2012;**31**:S67.
Ward C, Johnson G, Ryan V, Small T, Lordan J, Fisher A, et al. BAL neutrophil levels in a randomised controlled trial of azithromycin therapy in bronchiolitis obliterans syndrome post lung transplantation. *European Respiratory Journal* 2012;**40**(Suppl 56):1859.

Currier 2000 {published data only}

Currier JS, Williams PL, Koletar SL, Cohn SE, Murphy RL, Heald AE, et al. Discontinuation of Mycobacterium avium complex prophylaxis in patients with antiretroviral therapy-induced increases in CD4+ cell count. A randomized, double-blind, placebo-controlled trial. *Annals of Internal Medicine* 2000;**133**(7):493–503.

Curry 2004 {published data only}

Curry JL, Lander AD, Stringer MD. A multicenter, randomized, double-blind, placebo-controlled trial of the prokinetic agent erythromycin in the postoperative recovery of infants with gastroschisis. *Journal of Pediatric Surgery* 2004;**39**(4):565–9.

Czarnetzki 2015 {published data only}

Czarnetzki C, Elia N, Frossard JL, Giostra E, Spahr L, Waeber JL, et al. Erythromycin for gastric emptying in patients undergoing general anesthesia for emergency procedures. *Swiss Medical Weekly* 2014;**144**:S5.
* Czarnetzki C, Elia N, Frossard JL, Giostra E, Spahr L, Waeber JL, et al. Erythromycin for gastric emptying in patients undergoing general anesthesia for emergency

surgery: a randomized clinical trial. *JAMA Surgery* 2015; **150**(8):730–7.

Dunlay 1987 {published data only}

Dunlay J, Reinhardt R, Roi LD. A placebo-controlled, double-blind trial of erythromycin in adults with acute bronchitis. *Journal of Family Practice* 1987;**25**(2):137–41.

Ehsani 2013 {published data only}

Ehsani Ardakani MJ, Zare E, Basiri M, Mohaghegh Shalmani H. Erythromycin decreases the time and improves the quality of EGD in patients with acute upper GI bleeding. *Gastroenterology and Hepatology From Bed to Bench* 2013;**6**(4):195–201.

El-Sadr 2000 {published data only}

El-Sadr WM, Burman WJ, Grant LB, Matts JP, Hafner R, Crane L, et al. Discontinuation of prophylaxis for Mycobacterium avium complex disease in HIV-infected patients who have a response to antiretroviral therapy. *New England Journal of Medicine* 2000;**342**(15):1085–92.

Eschenbach 1991 {published data only}

Eschenbach DA, Nugent RP, Rao AV, Cotch MF, Gibbs RS, Lipscomb KA, et al. A randomized placebo-controlled trial of erythromycin for the treatment of Ureaplasma urealyticum to prevent premature delivery. The Vaginal Infections and Prematurity Study Group. *American Journal of Obstetrics and Gynecology* 1991; Vol. 164, issue 3: 734–42.

Fonseca-Aten 2006 {published data only}

Fonseca-Aten M, Okada PJ, Bowlware KL, Chavez-Bueno S, Mejias A, Rios AM, et al. Effect of clarithromycin on cytokines and chemokines in children with an acute exacerbation of recurrent wheezing: a double-blind, randomized, placebo-controlled trial. *Annals of Allergy, Asthma & Immunology* 2006; Vol. 97, issue 4:457–63.

Frossard 2002 {published data only}

Frossard JL, Spahr L, Queneau PE, Giostra E, Burckhardt B, Ory G, et al. Erythromycin intravenous bolus infusion in acute upper gastrointestinal bleeding: a randomized, controlled, double-blind trial. *Gastroenterology* 2002;**123** (1):17–23.

Garcia-Burguillo 1996 {published data only}

Garcia-Burguillo A, Hernandez-Garcia JM, Fuente P. Erythromycin prophylaxis in preterm pregnancies with rupture of the amniotic membranes [Profilaxis con eritromicina en gestaciones pretérmino con rotura prematura de las membranas amnióticas]. *Clinica e Investigacion en Ginecologia y Obstetricia* 1996; Vol. 23, issue 3:96–100.

Gharpure 2001 {published data only}

Gharpure V, Meert KL, Sarnaik AP. Efficacy of erythromycin for postpyloric placement of feeding tubes in critically ill children: a randomized, double-blind, placebo controlled study. *Journal of Parenteral and Enteral Nutrition* 2001; Vol. 25, issue 3:160–5.

Giamarellos-Bourboulis 2008 {published data only}

Giamarellos-Bourboulis EJ. New antibiotic targets: virulence and quorum sensing. *Inflammation Research* 2010; **59**:S156.

* Giamarellos-Bourboulis EJ, Pechere JC, Routsis C, Plachouras D, Kollias S, Raftogiannis M, et al. Effect of clarithromycin in patients with sepsis and ventilator-associated pneumonia. *Clinical Infectious Diseases* 2008; **46** (8):1157–64.

Giamarellos-Bourboulis EJ, Routsis C, Raftogiannis M, Kollias S, Baziaka F, Zervakis D, et al. Effect of clarithromycin on septic patients. *Archives of Hellenic Medicine* 2007; **24**(2):170–7.

Raftogiannis M, Antonopoulou A, Baziaka F, Koutoukas P, Tsaganos T, Pelekanou A, et al. Clarithromycin reverses sepsis-induced immunoparalysis of monocytes. *Critical Care* 2009; **13**(Suppl 4):P25.

Spyridaki A, Raftogiannis M, Antonopoulou A, Tsaganos T, Routsis C, Baziaka F, et al. Effect of clarithromycin in inflammatory markers of patients with ventilator-associated pneumonia and sepsis caused by gram-negative bacteria: results from a randomized clinical study. *Antimicrobial Agents and Chemotherapy* 2012; **56**(7):3819–25.

Tsaganos T, Raftogiannis M, Pratikaki M, Christodoulou S, Kotanidou A, Papadomichelakis E, et al. Clarithromycin leads to long-term survival and cost benefit in ventilator-associated pneumonia and sepsis. *Antimicrobial Agents and Chemotherapy* 2016; **60**(6):3640–6.

Giamarellos-Bourboulis 2014 {published data only}

Giamarellos-Bourboulis E, Lymberopoulou K, Tsangaris I, Antonopoulou A, Marioli A, Leonidou L, et al. Effect of clarithromycin in patients with Gram-negative sepsis: subgroup analysis of a randomized trial. *Critical Care* 2014; **18**(Suppl 1):P242.

* Giamarellos-Bourboulis EJ, Mylona V, Antonopoulou A, Tsangaris I, Koutelidakis I, Marioli A, et al. Effect of clarithromycin in patients with suspected Gram-negative sepsis: results of a randomized controlled trial. *Journal of Antimicrobial Chemotherapy* 2014; **69**(4):1111–8.

Gibson 2017 {published data only}

Gibson PG, Yang IA, Upham JW, Reynolds PN, Hodge S, James AL, et al. Azithromycin reduces exacerbations in adults with persistent symptomatic eosinophilic asthma. *American Journal of Respiratory and Critical Care Medicine* 2017; **195**:A4679.

Gibson PG, Yang IA, Upham JW, Reynolds PN, Hodge S, James AL, et al. Azithromycin reduces exacerbations in adults with persistent symptomatic eosinophilic asthma. *Respirology* 2017; **22**:24.

* Gibson PG, Yang IA, Upham JW, Reynolds PN, Hodge S, James AL, et al. Effect of azithromycin on asthma exacerbations and quality of life in adults with persistent uncontrolled asthma (AMAZES): a randomised, double-blind, placebo-controlled trial. *Lancet* 2017; **390**(10095): 659–68.

Glass 1999 {published data only}

Clark SM. A double blind parallel group, clinical evaluation

of the efficacy and safety of isotretinoin (0.05%) gel, erythromycin (2%) gel, a gel containing isotretinoin (0.05%) and erythromycin (2%) and a gel base (placebo) in the topical treatment of acne vulgaris. *British Journal of Dermatology* 1996; **135**(Suppl 47):28–45.

Clark SM, Cunliffe WJ. Placebo controlled studies of topical isotretinoin/erythromycin gels in acne. *Journal of Investigative Dermatology* 1997; **108**(3):393.

* Glass D, Boorman GC, Stables GI, Cunliffe WJ, Goode K. A placebo-controlled clinical trial to compare a gel containing a combination of isotretinoin (0.05%) and erythromycin (2%) with gels containing isotretinoin (0.05%) or erythromycin (2%) alone in the topical treatment of acne vulgaris. *Dermatology* 1999; **199**(3): 242–7.

Gokmen 2012 {published data only}

Gokmen T, Oguz SS, Bozdog S, Erdevi O, Uras N, Dilmen U. A comparison of erythromycin and ursodeoxycholic acid in preventing liver function abnormalities during parenteral nutrition in VLBW infants. *Early Human Development* 2010; **86**:S83–4.

* Gokmen T, Oguz SS, Bozdog S, Erdevi O, Uras N, Dilmen U. A controlled trial of erythromycin and UDCA in premature infants during parenteral nutrition in minimizing feeding intolerance and liver function abnormalities. *Journal of Perinatology* 2012; **32**(2):123–8.

Grassly 2016 {published data only}

Grassly NC, Praharaj I, Babji S, Kaliappan SP, Giri S, Venugopal S, et al. The effect of azithromycin on the immunogenicity of oral poliovirus vaccine: a double-blind randomised placebo-controlled trial in seronegative Indian infants. *Lancet Infectious Diseases* 2016; **16**(8):905–14.

Grayston 2005 {published data only}

* Grayston JT, Kronmal RA, Jackson LA, Parisi AF, Muhlestein JB, Cohen JD, et al. Azithromycin for the secondary prevention of coronary events. *New England Journal of Medicine* 2005; Vol. 352, issue 16:1637–45. Jackson LA. Description and status of the azithromycin and coronary events study (ACES). *Journal of Infectious Diseases* 2000; **181** S(Suppl 3):S579–81.

Grob 1981 {published data only}

Grob PR, Spencely M, Lambert HP. Prophylactic erythromycin for whooping-cough contacts. *Lancet* 1981; **317**(8223):772–3.

Gupta 1997 {published data only}

Gupta S, Leatham EW, Carrington D, Mendall MA, Kaski JC, Camm AJ. Elevated Chlamydia pneumoniae antibodies, cardiovascular events, and azithromycin in male survivors of myocardial infarction. *Circulation* 1997; **96**(2):404–7.

Gurfinkel 1999 {published data only}

* Gurfinkel E, Bozovich G, Beck E, Testa E, Livellara B, Mautner B. Treatment with the antibiotic roxithromycin in patients with acute non-Q-wave coronary syndromes. The

- final report of the ROXIS study. *European Heart Journal* 1999;**20**(2):121–7.
- Gurfinkel E, Bozovich G, Daroca A, Beck E, Mautner B. Randomised trial of roxithromycin in non-Q-wave coronary syndromes: ROXIS pilot study. ROXIS Study Group. *Lancet* 1997;**350**(9075):404–7.
- Hahn 2006** *[published data only]*
Hahn DL, Plane MB, Mahdi OS, Byrne GI. Secondary outcomes of a pilot randomized trial of azithromycin treatment for asthma. *PLoS Clinical Trials* 2006; Vol. 1, issue 2:e11.
- Hahn 2012** *[published data only]*
Hahn D, Grasmick M, Hetzel S. Pragmatic controlled trial of azithromycin for asthma in adults. *European Respiratory Journal* 2011;**38**(Suppl 55):1877.
* Hahn DL, Grasmick M, Hetzel S, Yale S. Azithromycin for bronchial asthma in adults: an effectiveness trial. *Journal of the American Board of Family Medicine* 2012;**25**(4):442–59.
- Halperin 1999** *[published data only]*
Halperin SA, Bortolussi R, Langley JM, Eastwood BJ, De Serres G. A randomized, placebo-controlled trial of erythromycin estolate chemoprophylaxis for household contacts of children with culture-positive *Bordetella pertussis* infection. *Pediatrics* 1999;**104**(4):e42.
- Haxel 2015** *[published data only]*
Haxel BR, Clemens M, Karaiskaki N, Dippold U, Kettern L, Mann WJ. Controlled trial for long-term low-dose erythromycin after sinus surgery for chronic rhinosinusitis. *Laryngoscope* 2015;**125**(5):1048–55.
- Haye 1998** *[published data only]*
Haye R, Lingaas E, Hoivik HO, Odegard T. Azithromycin versus placebo in acute infectious rhinitis with clinical symptoms but without radiological signs of maxillary sinusitis. *European Journal of Clinical Microbiology & Infectious Diseases* 1998;**17**(5):309–12.
- Heppner 2005** *[published data only]*
Heppner DG, Walsh DS, Uthaimongkol N, Tang DB, Tulyayon S, Permpanich B, et al. Randomized, controlled, double-blind trial of daily oral azithromycin in adults for the prophylaxis of *Plasmodium vivax* malaria in Western Thailand. *American Journal of Tropical Medicine and Hygiene* 2005;**73**(5):842–9.
- Hillis 2004** *[published data only]*
Hillis GS, Pearson C, Dawson P, Stirling D, Ludlam CA, Fox KA, et al. The effects of azithromycin on soluble cell adhesion molecules and markers of inflammation: a randomized double blind placebo controlled study. *European Heart Journal* 2002;**23**:260.
* Hillis GS, Pearson CV, Harding SA, Sutherland S, Ludlam CA, Marioni JC, et al. Effects of a brief course of azithromycin on soluble cell adhesion molecules and markers of inflammation in survivors of an acute coronary syndrome: a double-blind, randomized, placebo-controlled study. *American Heart Journal* 2004;**148**(1):72–9.
- Hodgson 2016** *[published data only]*
Hodgson D, Anderson J, Reynolds C, Osborne J, Meakin G, Bailey H, et al. The effects of azithromycin in treatment-resistant cough: a randomized, double-blind, placebo-controlled trial. *Chest* 2016;**149**(4):1052–60.
- Hooton 1990** *[published data only]*
Hooton TM, Wong ES, Barnes RC, Roberts PL, Stamm WE. Erythromycin for persistent or recurrent nongonococcal urethritis. A randomized, placebo-controlled trial. *Annals of Internal Medicine* 1990;**113**(1):21–6.
- Hyde 2001** *[published data only]*
Hyde TB, Gilbert M, Schwartz SB, Zell ER, Watt JP, Thacker WL, et al. Azithromycin prophylaxis during a hospital outbreak of *Mycoplasma pneumoniae* pneumonia. *Journal of Infectious Diseases* 2001;**183**(6):907–12.
- Ikeoka 2007** *[published data only]*
* Ikeoka DT, Lemos PA, Vieira CZ, Strabelli TV, da Silva EE, Perin MA, et al. Anti-Chlamydia azithromycin therapy for the prevention of coronary re-narrowing after stenting (ACTOR trial): a randomized, double-blinded, controlled trial. *International Journal of Atherosclerosis* 2007;**2**:63–7.
Ikeoka DT, Vieira CZ, Lemos PA, Strabelli TV, da Silva EE, Perin MA, et al. Azithromycin does not prevent six-month myointimal proliferation but attenuates the transient systemic inflammation occurring after coronary stenting. *Clinical Research in Cardiology* 2009;**98**(1):44–51.
- Jablonowski 1997** *[published data only]*
Jablonowski H, Fatkenheuer G, Youle M, Newell T, Lines S, Craft JC. Ancillary benefits of *Mycobacterium avium-intracellulare* complex prophylaxis with clarithromycin in HIV-infected patients. *Drugs* 1997;**54**(Suppl 2):16–22.
- Jackson 1999** *[published data only]*
Jackson LA, Stewart DK, Wang SP, Cooke DB, Cantrell T, Grayston JT. Safety and effect on anti-Chlamydia pneumoniae antibody titres of a 1 month course of daily azithromycin in adults with coronary artery disease. *Journal of Antimicrobial Chemotherapy* 1999;**44**(3):411–4.
- Jespersen 2006** *[published data only]*
Gluud C, Als-Nielsen B, Damgaard M, Fischer Hansen J, Hansen S, Helo OH, et al. Clarithromycin for 2 weeks for stable coronary heart disease: 6-year follow-up of the CLARICOR randomized trial and updated meta-analysis of antibiotics for coronary heart disease. *Cardiology* 2008;**111**(4):280–7.
Hansen S, Als-Nielsen B, Damgaard M, Helo OH, Petersen L, Jespersen CM. Intervention with clarithromycin in patients with stable coronary heart disease: the CLARICOR trial design. *Heart Drug* 2001;**1**(1):14–9.
Hilden J, Lind I, Kolmos HJ, Als-Nielsen B, Damgaard M, Hansen JF, et al. Chlamydia pneumoniae IgG and IgA antibody titers and prognosis in patients with coronary heart disease: results from the CLARICOR trial. *Diagnostic Microbiology and Infectious Disease* 2010;**66**(4):385–92.
Jensen GB, Hilden J, Als-Nielsen B, Damgaard M, Hansen JF, Hansen S, et al. Statin treatment prevents increased

- cardiovascular and all-cause mortality associated with clarithromycin in patients with stable coronary heart disease. *Journal of Cardiovascular Pharmacology* 2010;**55**(2):123–8.
- * Jespersen CM, Als-Nielsen B, Damgaard M, Hansen JF, Hansen S, Helo OH, et al. Randomised placebo controlled multicentre trial to assess short term clarithromycin for patients with stable coronary heart disease: CLARICOR trial. *BMJ* 2006;**332**(7532):22–7.
- Jespersen CM, Kolmos HJ, Frydendall N, Hilden J, Gluud C, Hansen JF. Compliance with and short-term adverse events from clarithromycin versus placebo in patients with stable coronary heart disease: the CLARICOR trial. *Journal of Antimicrobial Chemotherapy* 2009;**64**(2):411–5.
- Lyakishev AA. Randomized placebo-controlled multicentre trial to assess short term clarithromycin for patients with stable coronary heart disease. Results of the CLARICOR study. *Kardiologiya* 2006;**46**:69.
- Winkel P, Hilden J, Fischer Hansen J, Hildebrandt P, Kastrup J, Kolmos HJ, et al. Excess sudden cardiac deaths after short-term clarithromycin administration in the CLARICOR trial: why is this so, and why are statins protective?. *Cardiology* 2011;**118**(1):63–7.
- Winkel P, Hilden J, Fischer Hansen J, Kastrup J, Kolmos HJ, Kjoller E, et al. Clarithromycin for stable coronary heart disease increases all-cause and cardiovascular mortality and cerebrovascular morbidity over 10 years in the CLARICOR randomised, blinded clinical trial. *International Journal of Cardiology* 2015;**182**:459–65.
- Joensen 2008 {published data only}**
- Joensen JB, Juul S, Henneberg E, Thomsen G, Ostergaard L, Lindholt JS. Can long-term antibiotic treatment prevent progression of peripheral arterial occlusive disease? A large, randomized, double-blinded, placebo-controlled trial. *Atherosclerosis* 2008;**196**(2):937–42.
- Johnston 2016 {published data only}**
- Johnston SL, Szigeti M, Cross M, Brightling C, Chaudhuri R, Harrison T, et al. A randomised, double-blind, placebo-controlled study to evaluate the efficacy of oral azithromycin as a supplement to standard care for adult patients with acute exacerbations of asthma (the AZALEA trial). www.ncbi.nlm.nih.gov/books/NBK390972/ (accessed prior to 6 January 2019). DOI: 10.3310/eme03080
- * Johnston SL, Szigeti M, Cross M, Brightling C, Chaudhuri R, Harrison T, et al. Azithromycin for acute exacerbations of asthma: the AZALEA randomized clinical trial. *JAMA Internal Medicine* 2016;**176**(11):1630–7.
- Jun 2014 {published data only}**
- Choi MG, Jun B, Lim CH, Park JM, Kim JS, Kim SW, et al. Premedication of erythromycin improves endoscopic mucosal visualization in patients with subtotal gastrectomy. *Gastrointestinal Endoscopy* 2013;**77**(Suppl 5):AB144.
- * Jun BY, Choi MG, Lee JY, Baeg MK, Moon SJ, Lim CH, et al. Premedication with erythromycin improves endoscopic visualization of the gastric mucosa in patients with subtotal gastrectomy: a prospective, randomized, controlled trial. *Surgical Endoscopy* 2014;**28**(5):1641–7.
- Kaehler 2005 {published data only}**
- Kaehler J, Haar A, Schaps KP, Gaede A, Carstensen M, Schalwat I, et al. A randomized trial in patients undergoing percutaneous coronary angioplasty: roxithromycin does not reduce clinical restenosis but angioplasty increases antibody concentrations against Chlamydia pneumoniae. *American Heart Journal* 2005;**150**(5):987–93.
- Kaiser 2001 {published data only}**
- * Kaiser L, Morabia A, Stalder H, Ricchetti A, Auckenthaler R, Terrier F, et al. Role of nasopharyngeal culture in antibiotic prescription for patients with common cold or acute sinusitis. *European Journal of Clinical Microbiology & Infectious Diseases* 2001;**20**(7):445–51.
- Lacroix JS, Ricchetti A, Lew D, Delhumeau C, Morabia A, Stadler H, et al. Symptoms and clinical and radiological signs predicting the presence of pathogenic bacteria in acute rhinosinusitis. *Acta Oto-Laryngologica* 2002;**122**(2):192–6.
- Kalliafas 1996 {published data only}**
- Kalliafas S, Choban PS, Ziegler D, Drago S, Flancbaum L. Erythromycin facilitates postpyloric placement of nasoduodenal feeding tubes in intensive care unit patients: randomized, double-blinded, placebo-controlled trial. *Journal of Parenteral and Enteral Nutrition* 1996;**20**(6):385–8.
- Karlsson 2009 {published data only}**
- Karlsson L, Gnarpe J, Bergqvist D, Lindback J, Parsson H. The effect of azithromycin and Chlamydia pneumonia infection on expansion of small abdominal aortic aneurysms - a prospective randomized double-blind trial. *Journal of Vascular Surgery* 2009;**50**(1):23–9.
- Kathariya 2014 {published data only}**
- Kathariya R, Pradeep AR, Raghavendra NM, Gaikwad R. Evaluation of subgingivally delivered 0.5% clarithromycin as an adjunct to nonsurgical mechanotherapy in the management of chronic periodontitis: a short-term double blinded randomized control trial. *Journal of Investigative and Clinical Dentistry* 2014;**5**(1):23–31.
- Kaul 2004 {published data only}**
- Fonck K, Kaul R, Kimani J, Keli F, MacDonald KS, Ronald AR, et al. A randomised, placebo-controlled trial of monthly azithromycin prophylaxis to prevent sexually transmitted infections and HIV-1 in Kenyan sex workers: study design and baseline findings. *International Journal of STD & AIDS* 2001;**11**(12):804–11.
- * Kaul R, Kimani J, Nagelkerke NJ, Fonck K, Ngugi EN, Keli F, et al. Monthly antibiotic chemoprophylaxis and incidence of sexually transmitted infections and HIV-1 infection in Kenyan sex workers: a randomized controlled trial. *JAMA* 2004;**291**(21):2555–62.
- Keenan 2018 {published data only}**
- Keenan JD, Bailey RL, West SK, Arzika AM, Hart J, Weaver J, et al. Azithromycin to reduce childhood mortality in sub-Saharan Africa. *New England Journal of Medicine* 2018;**378**(17):1583–92.

Kenyon 2001a {published data only}

Kenyon S, Brocklehurst P, Jones D, Marlow N, Salt A, Taylor D. MRC ORACLE Children Study. Long term outcomes following prescription of antibiotics to pregnant women with either spontaneous preterm labour or preterm rupture of the membranes. *BMC Pregnancy and Childbirth* 2008;**8**:14.

Kenyon S, Pike K, Jones DR, Brocklehurst P, Marlow N, Salt A, et al. Childhood outcomes after prescription of antibiotics to pregnant women with preterm rupture of the membranes: 7-year follow-up of the ORACLE I trial. *Lancet* 2008;**372**(9646):1310–8.

Kenyon S, Taylor DJ, Tarnow-Mordi WO. ORACLE - antibiotics for preterm prelabour rupture of the membranes: short-term and long-term outcomes. *Acta Paediatrica Supplement* 2002;**91**(437):12–5.

* Kenyon SL, Taylor DJ, Tarnow-Mordi W, Oracle Collaborative Group. Broad-spectrum antibiotics for preterm, prelabour rupture of fetal membranes: the ORACLE I randomised trial. ORACLE Collaborative Group. *Lancet* 2001;**357**(9261):979–88.

Kenyon 2001b {published data only}

Kenyon S, Brocklehurst P, Jones D, Marlow N, Salt A, Taylor D. MRC ORACLE Children Study. Long term outcomes following prescription of antibiotics to pregnant women with either spontaneous preterm labour or preterm rupture of the membranes. *BMC Pregnancy and Childbirth* 2008;**8**:14.

Kenyon S, Pike K, Jones DR, Brocklehurst P, Marlow N, Salt A. Childhood outcomes after prescription of antibiotics to pregnant women with spontaneous preterm labour: 7-year follow-up of the ORACLE II trial. *Lancet* 2008;**372**(9646):1319–27.

* Kenyon SL, Taylor DJ, Tarnow-Mordi W. Broad-spectrum antibiotics for spontaneous preterm labour: the ORACLE II randomised trial. *Lancet* 2001;**357**(9261):989–94.

Kim 2004 {published data only}

Kim W, Jeong MH, Hong YJ, Lee SH, Lim SY, Hong SN. A randomized trial for the secondary prevention by azithromycin in Korean patients with acute coronary syndrome after percutaneous coronary intervention. *Korean Circulation Journal* 2004;**34**(8):743–51.

King 1996 {published data only}

King DE, Williams WC, Bishop L, Shechter A. Effectiveness of erythromycin in the treatment of acute bronchitis. *Journal of Family Practice* 1996;**42**(6):601–5.

Klebanoff 1995 {published data only}

Klebanoff MA, Regan JA, Rao AV, Nugent RP, Blackwelder WC, Eschenbach DA, et al. Outcome of the vaginal infections and prematurity study: results of a clinical trial of erythromycin among pregnant women colonized with group B streptococci. *American Journal of Obstetrics and Gynecology* 1995;**172**(5):1540–5.

Kneyber 2008 {published data only}

Kneyber MC, van Woensel JB, Uijtendaal E, Uiterwaal CS, Kimpen JL. Azithromycin does not improve disease course

in hospitalized infants with respiratory syncytial virus (RSV) lower respiratory tract disease: a randomized equivalence trial. *Pediatric Pulmonology* 2008;**43**(2):142–9.

Kostadima 2004 {published data only}

Kostadima E, Tsiodras S, Alexopoulos EI, Kaditis AG, Mavrou I, Georgatou N, et al. Clarithromycin reduces the severity of bronchial hyperresponsiveness in patients with asthma. *European Respiratory Journal* 2004; Vol. 23, issue 5:714–7.

Kraft 2002 {published data only}

Kraft M, Cassell GH, Pak J, Martin RJ. Mycoplasma pneumoniae and Chlamydia pneumoniae in asthma: effect of clarithromycin. *Chest* 2002;**121**(6):1782–8.

Kvien 2004 {published data only}

Kvien TK, Gaston JS, Bardin T, Butrimiene I, Dijkmans BA, Leirisalo-Repo M, et al. Three month treatment of reactive arthritis with azithromycin: a EULAR double blind, placebo controlled study. *Annals of the Rheumatic Diseases* 2004;**63**:1113–9.

Lanza 1998 {published data only}

Lanza FL, Sontag SJ, Ciociola AA, Sykes DL, Heath A, McSorley DJ. Ranitidine bismuth citrate plus clarithromycin: a dual therapy regimen for patients with duodenal ulcer. *Helicobacter* 1998;**3**(3):212–21.

Leowattana 2001 {published data only}

Leowattana W, Bhuripanyo K, Singhaviranon L, Akaniraj S, Mahanonda N, Samranthin M, et al. Roxithromycin in prevention of acute coronary syndrome associated with Chlamydia pneumoniae infection: a randomized placebo controlled trial. *Journal of the Medical Association of Thailand* 2001;**84**(Suppl 3):S669–75.

Lildholdt 2003 {published data only}

Lildholdt T, Doessing H, Lyster M, Outzen KE. The natural history of recurrent acute tonsillitis and a clinical trial of azithromycin for antibiotic prophylaxis. *Clinical Otolaryngology and Allied Sciences* 2003;**28**(4):371–3.

Malhotra-Kumar 2007a {published data only}

Malhotra-Kumar S, Lammens C, Coenen S, Herck K, Goossens H. Effect of azithromycin and clarithromycin therapy on pharyngeal carriage of macrolide-resistant streptococci in healthy volunteers: a randomised, double-blind, placebo-controlled study. *Lancet* 2007; Vol. 369, issue 9560:482–90.

Malhotra-Kumar 2007b {published data only}

Malhotra-Kumar S, Lammens C, Coenen S, Herck K, Goossens H. Effect of azithromycin and clarithromycin therapy on pharyngeal carriage of macrolide-resistant streptococci in healthy volunteers: a randomised, double-blind, placebo-controlled study. *Lancet* 2007; Vol. 369, issue 9560:482–90.

Mandal 1984 {published data only}

Mandal BK, Ellis ME, Dunbar EM, Whale K. Double-blind placebo-controlled trial of erythromycin in the treatment of clinical campylobacter infection. *Journal of Antimicrobial Chemotherapy* 1984;**13**(6):619–23.

Mandhane 2017 {published data only}

Mandhane PJ, Paredes Zambrano de Silbernagel P, Aung YN, Williamson J, Lee BE, Spier S, et al. Treatment of preschool children presenting to the emergency department with wheeze with azithromycin: a placebo-controlled randomized trial. *PLOS ONE* 2017;**12**(8):e0182411.

Martande 2015 {published data only}

Martande SS, Pradeep AR, Kumari M, Priyanka N, Singh SP, Naik SB, et al. Clinical and microbiological efficacy of systemic roxithromycin as an adjunct to non-surgical periodontal therapy in treatment of chronic periodontitis. A randomized, double-blinded, placebo-controlled clinical trial. *American Journal of Dentistry* 2015;**28**(3):137–42.

Martande 2016 {published data only}

Martande SS, Pradeep AR, Singh SP, Kumari M, Naik SB, Suke DK, et al. Clinical and microbiological effects of systemic azithromycin in adjunct to nonsurgical periodontal therapy in treatment of *Aggregatibacter actinomycetemcomitans* associated periodontitis: a randomized placebo-controlled clinical trial. *Journal of Investigative and Clinical Dentistry* 2016;**7**(1):72–80.

Martin 1997 {published data only}

Martin DH, Eschenbach DA, Cotch MF, Nugent RP, Rao AV, Klebanoff MA. Double-blind placebo-controlled treatment trial of *Chlamydia trachomatis* endocervical infections in pregnant women. *Infectious Diseases in Obstetrics and Gynecology* 1997; Vol. 5, issue 1:10–7.

Mathai 2007 {published data only}

Mathai SS, Bawa KS, Bhandari A. Effect of erythromycin on gastric emptying time of low birth weight babies. *Medical Journal, Armed Forces India* 2007;**63**(3):226–8.

McCallum 2013 {published data only}

McCallum G, Morris PS, Chatfield MD, MacLennan C, White A, Versteegh L, et al. A single dose of azithromycin did not improve clinical outcomes in children \leq 18 months hospitalized with acute bronchiolitis: a doubleblind, placebo-controlled randomized trial. *Respirology* 2013;**18**: 75.

McCallum G, Versteegh L, MacLennan C, Wilson C, Pizzutto S, Morris PS, et al. Randomized controlled trial to reduce morbidity of bronchiolitis in young children admitted to Royal Darwin Hospital in the NT. *Respirology* 2011;**16**:71.

McCallum GB, Morris PS, Chatfield M, MacLennan C, White A, Versteegh L, et al. A single dose of azithromycin did not improve clinical outcomes in children \leq 18 months hospitalized with acute bronchiolitis: a doubleblind, placebo-controlled randomized trial. *Pediatric Respiratory Reviews* 2012;**13**:S47.

* McCallum GB, Morris PS, Chatfield MD, MacLennan C, White AV, Sloots TP, et al. A single dose of azithromycin does not improve clinical outcomes of children hospitalised with bronchiolitis: a randomised, placebo-controlled trial. *PLOS ONE* 2013;**8**(9):e74316.

McCallum 2015 {published data only}

Chang AB, Grimwood K, White AV, MacLennan C, Sloots TP, Sive A, et al. Randomized placebo-controlled trial on azithromycin to reduce the morbidity of bronchiolitis in Indigenous Australian infants: rationale and protocol. *Trials* 2011;**12**:94.

McCallum G, Morris P, Grimwood K, MacLennan C, White A, Sloots T, et al. Improving the management of indigenous children hospitalised with bronchiolitis: a multicenter RCT. *Respirology* 2015;**20**:30.

* McCallum GB, Morris PS, Grimwood K, MacLennan C, White AV, Chatfield MD, et al. Three-weekly doses of azithromycin for indigenous infants hospitalized with bronchiolitis: a multicentre, randomized, placebo-controlled trial. *Frontiers in Pediatrics* 2015;**3**:32.

McCallum GB, Morris PS, Grimwood K, Sloots TP, White AV, MacLennan C, et al. Does 3 weeks of azithromycin improve clinical outcomes of indigenous children hospitalised with bronchiolitis: a placebo-controlled randomised trial. *Pediatric Pulmonology* 2014;**49**:S85–6.

McCormack 1987 {published data only}

McCormack WM, George H, Donner A, Kodgis LF, Alpert S, Lowe EW, et al. Hepatotoxicity of erythromycin estolate during pregnancy. *Antimicrobial Agents and Chemotherapy* 1977;**12**(5):630–5.

* McCormack WM, Rosner B, Lee YH, Munoz A, Charles D, Kass EH. Effect on birth weight of erythromycin treatment of pregnant women. *Obstetrics and Gynecology* 1987;**69**(2):202–7.

McDonald 1985 {published data only}

McDonald CJ, Tierney WM, Hui SL, French ML, Leland DS, Jones RB. A controlled trial of erythromycin in adults with nonstreptococcal pharyngitis. *Journal of Infectious Diseases* 1985;**152**(2):1093–4.

McGregor 1986 {published data only}

McGregor JA, French JI, Reller LB, Todd JK, Makowski EL. Adjunctive erythromycin treatment for idiopathic preterm labor: results of a randomized, double-blinded, placebo-controlled trial. *American Journal of Obstetrics and Gynecology* 1986;**154**(1):98–103.

McGregor 1990 {published data only}

McGregor JA, French JI, Richter R, Vuchetich M, Bachus V, Franco-Buff A. Prospective, double-blinded, randomized, placebo-controlled trial of short-course erythromycin (E) base in women at high risk for preterm birth. Society for Gynecologic Investigation. 1988.

* McGregor JA, French JI, Richter R, Vuchetich M, Bachus V, Seo K, et al. Cervicovaginal microflora and pregnancy outcome: results of a double-blind, placebo-controlled trial of erythromycin treatment. *American Journal of Obstetrics and Gynecology* 1990;**163**(5):1580–91.

McGregor 1991 {published data only}

McGregor JA, French JI. Double-blind, randomized, placebo controlled, prospective evaluation of the efficacy of short course erythromycin in prolonging gestation among women with preterm rupture of membranes. 9th Annual

- Meeting of the Society of Perinatal Obstetricians; 1989 Feb 1-4; New Orleans (LA). 1989.
- * McGregor JA, French JI, Seo K. Antimicrobial therapy in preterm premature rupture of membranes: results of a prospective, double-blind, placebo-controlled trial of erythromycin. *American Journal of Obstetrics and Gynecology* 1991;**165**(3):632–40.
- Memis 2002** {published data only}
Memis D, Turan A, Karamanlioglu B, Guler T, Yurdakoc A, Pamukcu Z, et al. Effect of preoperative oral use of erythromycin and nizatidine on gastric pH and volume. *Anaesthesia and Intensive Care* 2002;**30**(4):428–32.
- Mercer 1992** {published data only}
Mercer BM, Moretti ML, Prevost RR, Sibai BM. Erythromycin therapy in preterm premature rupture of the membranes: a prospective, randomized trial of 220 patients. *American Journal of Obstetrics and Gynecology* 1992;**166**(3):794–802.
- Moller 1990** {published data only}
Moller P, Dingsor G. Otitis media with effusion: can erythromycin reduce the need for ventilating tubes?. *Journal of Laryngology and Otology* 1990;**104**(3):200–2.
- Narchi 1993** {published data only}
Narchi P, Benhamou D, Elhaddoury M, Locatelli C, Fernandez H. Interactions of pre-operative erythromycin administration with general anaesthesia. *Canadian Journal of Anaesthesia* 1993;**40**(5):444–7.
- Neumann 2001** {published data only}
Costa CP, Neumann FJ, Kastrati A, Stallforth I, Schmid M, Joghtai N, et al. Role of IgG-seropositivity to Chlamydia pneumoniae in early thrombotic events after coronary stent placement. *Atherosclerosis* 2003;**166**(1):171–6.
* Neumann F, Kastrati A, Miethke T, Pogatsa-Murray G, Mehilli J, Valina C, et al. Treatment of Chlamydia pneumoniae infection with roxithromycin and effect on neointima proliferation after coronary stent placement (ISAR-3): a randomised, double-blind, placebo-controlled trial. *Lancet* 2001; Vol. 357, issue 9274:2085–9.
- Ng 2007** {published data only}
* Ng PC, Lee CH, Wong SP, Lam HS, Liu FY, So KW, et al. High-dose oral erythromycin decreased the incidence of parenteral nutrition-associated cholestasis in preterm infants. *Gastroenterology* 2007;**132**(5):1726–39.
Ng PC, So KW, Fung KS, Lee CH, Fok TF, Wong E, et al. Randomised controlled study of oral erythromycin for treatment of gastrointestinal dysmotility in preterm infants. *Archives of Disease in Childhood. Fetal and Neonatal Edition* 2001;**84**(3):F177–82.
- Nuntnarumit 2006** {published data only}
Nuntnarumit P, Kiatchoosakun P, Tantiprapa W, Boonkasidecha S. Efficacy of oral erythromycin for treatment of feeding intolerance in preterm infants. *Journal of Pediatrics* 2006; Vol. 148, issue 5:600–5.
- O'Connor 2003** {published data only}
Dunne MW. Rationale and design of a secondary prevention trial of antibiotic use in patients after myocardial infarction: the WIZARD (weekly intervention with zithromax [azithromycin] for atherosclerosis and its related disorders) trial. *Journal of Infectious Diseases* 2000;**181**(Suppl 3):S572–8.
* O'Connor CM, Dunne MW, Pfeffer MA, Muhlestein JB, Yao L, Gupta S, et al. Azithromycin for the secondary prevention of coronary heart disease events: the WIZARD Study: a randomized controlled trial. *JAMA* 2003;**290**(11):1459–66.
- Oei 2001** {published data only}
Oei J, Lui K. A placebo-controlled trial of low-dose erythromycin to promote feed tolerance in preterm infants. *Acta Paediatrica* 2001;**90**(8):904–8.
- Ogrendik 2007** {published data only}
Ogrendik M. Effects of clarithromycin in patients with active rheumatoid arthritis. *Current Medical Research and Opinion* 2007;**23**(3):515–22.
- Ogrendik 2011** {published data only}
Ogrendik M, Karagoz N. Treatment of rheumatoid arthritis with roxithromycin: a randomized trial. *Postgraduate Medicine* 2011;**123**(5):220–7.
- Oldfield 1998** {published data only}
Oldfield EC, Fessel WJ, Dunne MW, Dickinson G, Wallace MR, Byrne W, et al. Once weekly azithromycin therapy for prevention of Mycobacterium avium complex infection in patients with AIDS: a randomized, double-blind, placebo-controlled multicenter trial. *Clinical Infectious Diseases* 1998;**26**(3):611–9.
- Ozdemir 2011** {published data only}
Ozdemir R, Erdevi O, Dizdar EA, Oguz SS, Uras N, Karabulut E, et al. Efficacy of clarithromycin treatment in the prevention of chronic lung disease in preterm infants with birthweight < 1,250 g and Ureaplasma urealyticum colonization. *Neonatology* 2011;**99**(4):368–9.
* Ozdemir R, Erdevi O, Dizdar EA, Oguz SS, Uras N, Saygan S, et al. Clarithromycin in preventing bronchopulmonary dysplasia in Ureaplasma urealyticum-positive preterm infants. *Pediatrics* 2011;**128**:e1496–501.
- Paknejad 2010** {published data only}
Paknejad M, Khorsand A, Veisi N, Moslemi N, Kharazifard MJ. Azithromycin as an adjunct approach in non-surgical treatment of chronic periodontitis. *Journal of Islamic Dental Association of Iran* 2010;**22**(2):100–7.
- Pandhi 2014** {published data only}
Pandhi D, Singal A, Verma P, Sharma R. The efficacy of azithromycin in pityriasis rosea: a randomized, double-blind, placebo-controlled trial. *Indian Journal of Dermatology, Venereology and Leprology* 2014;**80**(1):36–40.
- Parchure 2002** {published data only}
Parchure N, Zouridakis EG, Kaski JC. Effect of azithromycin treatment on endothelial function in patients with coronary artery disease and evidence of Chlamydia pneumoniae infection. *Circulation* 2002;**105**(11):1298–303.

Patole 2000 {published data only}

* Patole SK, Almonte R, Kadalraja R, Tuladhar R, Muller R, Whitehall JS. Can prophylactic oral erythromycin reduce time to full enteral feeds in preterm neonates?. *International Journal of Clinical Practice* 2000; Vol. 54, issue 8:504–8. Patole SK, Kadalraja R, Tuladhar R, Almonte R, Muller R, Whitehall JS. Benefits of a standardised feeding regimen during a clinical trial in preterm neonates. *International Journal of Clinical Practice* 2000;54:429–31.

Paul 1998 {published data only}

Paul VK, Singh M, Buckshee K. Erythromycin treatment of pregnant women to reduce the incidence of low birth weight and preterm deliveries. *International Journal of Gynecology & Obstetrics* 1998;62(1):87–8.

Petersen 1997 {published data only}

Petersen K, Phillips RS, Soukup J, Komaroff AL, Aronson M. The effect of erythromycin on resolution of symptoms among adults with pharyngitis not caused by group A streptococcus. *Journal of General Internal Medicine* 1997;12(2):95–101.

Peterson 1996 {published data only}

Peterson WL, Ciociola AA, Sykes DL, McSorley DJ, Webb DD, Adams L, et al. Ranitidine bismuth citrate plus clarithromycin is effective for healing duodenal ulcers, eradicating H-pylori and reducing ulcer recurrence. *Alimentary Pharmacology and Therapeutics* 1996;10(3): 251–61.

Pierce 1996 {published data only}

Craft JC, Notario GF, Grosset JH, Heifets LB. Clarithromycin resistance and susceptibility patterns of Mycobacterium avium strains isolated during prophylaxis for disseminated infection in patients with AIDS. *Clinical Infectious Diseases* 1998;27(4):807–12.
* Pierce M, Crampton S, Henry D, Heifets L, LaMarca A, Montecalvo M, et al. A randomized trial of clarithromycin as prophylaxis against disseminated Mycobacterium avium complex infection in patients with advanced acquired immunodeficiency syndrome. *New England Journal of Medicine* 1996;335(6):384–91.

Pinto 2012 {published data only}

D'Azevedo Silveira V, Roza CA, Luisi F, Pitrez PM, Tetelbom S, Pinto LA. Azithromycin therapy in infants with bronchiolitis reduces recurrent wheezing 3 months after hospitalization: a randomized, placebo-controlled trial. *Pediatric Pulmonology* 2016;51(Suppl 42):S9.
Pinto LA, Jones MH, Pitrez PM, Stein RT. Azithromycin administered at the time of severe bronchiolitis has a protective effect on subsequent wheezing in infants. *Pediatric Pulmonology* 2018;52:S165–6.
Pinto LA, Pitrez PM, Luisi F, Coutinho S, Mello PP, Gerhardt M, et al. Azithromycin does not reduce length of hospitalization in infants with acute bronchiolitis: a randomized controlled trial. *American Journal of Respiratory and Critical Care Medicine* 2012;185:A5489.
* Pinto LA, Pitrez PM, Luisi F, de Mello PP, Gerhardt M, Ferlini R, et al. Azithromycin therapy in hospitalized infants

with acute bronchiolitis is not associated with better clinical outcomes: a randomized, double-blinded, and placebo-controlled clinical trial. *Journal of Pediatrics* 2012;161(6): 1104–8.

Pradeep 2011 {published data only}

Pradeep AR, Kathariya R. Clarithromycin, as an adjunct to non surgical periodontal therapy for chronic periodontitis: a double blinded, placebo controlled, randomized clinical trial. *Archives of Oral Biology* 2011;56(10):1112–9.

Pradeep 2013 {published data only}

Pradeep AR, Bajaj P, Agarwal E, Rao NS, Naik SB, Kalra N, et al. Local drug delivery of 0.5% azithromycin in the treatment of chronic periodontitis among smokers. *Australian Dental Journal* 2013;58(1):34–40.

Rajaei 2006 {published data only}

Rajaei M, Sultani M, Zare S. A randomized controlled trial of adjunctive erythromycin in women with idiopathic preterm labor. *Journal of Maternal-Fetal & Neonatal Medicine* 2006;19(1):17–20.

Reignier 2002 {published data only}

Reignier J, Bensaid S, Perrin-Gachadoat D, Burdin M, Boiteau R, Tenaillon A. Erythromycin and early enteral nutrition in mechanically ventilated patients. *Critical Care Medicine* 2002;30(6):1237–41.

Robins-Browne 1983 {published data only}

Robins-Browne RM, Coovadia HM, Bodasing MN, Mackenjee MK. Treatment of acute nonspecific gastroenteritis of infants and young children with erythromycin. *American Journal of Tropical Medicine and Hygiene* 1983;32(4):886–90.

Roca 2016a {published data only}

Burr SE, Camara B, Oluwalana C, Bojang E, Bottomley C, Bojang A. Does azithromycin given to women in labour decrease ocular bacterial infection in neonates? A double-blind, randomized trial. *BMC Infectious Diseases* 2017;17(1):799.
Oluwalana C, Camara B, Bottomley C, Goodier S, Bojang A, Kampmann B, et al. Azithromycin in labor lowers clinical infections in mothers and newborns: a double-blind trial. *Pediatrics* 2017;139(2):e20162281.
* Roca A, Oluwalana C, Bojang A, Camara B, Kampmann B, Bailey R, et al. Oral azithromycin given during labour decreases bacterial carriage in the mothers and their offspring: a double-blind randomized trial. *Clinical Microbiology and Infection* 2016;22(6):565.e1–9.
Roca A, Oluwalana C, Camara B, Bojang A, Burr S, Davis TM, et al. Prevention of bacterial infections in the newborn by pre-delivery administration of azithromycin: study protocol of a randomized efficacy trial. *BMC Pregnancy and Childbirth* 2015;15:302.

Roy 1998 {published data only}

Roy SK, Islam A, Ali R, Islam KE, Khan RA, Ara SH, et al. A randomized clinical trial to compare the efficacy of erythromycin, ampicillin and tetracycline for the treatment of cholera in children. *Transactions of the Royal Society of Tropical Medicine and Hygiene* 1998;92(4):460–2.

Rozman 1984 {published data only}

Rozman TA, Klovekorn G, Kompa H. Double-blind group comparison of topical meclocycline, erythromycin and placebo in the treatment of papulo-pustulosa acne [Doppelblinder gruppenvergleich von topischem meclocyclin, erythromycin und placebo in der behandlung der akne papulo-pustulosa]. *Zeitschrift für Hautkrankheiten* 1984;**59**(23):1623–34.

Sadreddini 2009 {published data only}

Sadreddini S, Noshad H, Molaeefard M, Moloudi R, Ardalan MR, Ghojzadeh M. A double blind, randomized, placebo controlled study to evaluate the efficacy of erythromycin in patients with knee effusion due to osteoarthritis. *International Journal of Rheumatic Diseases* 2009;**12**(1):44–51.

Saiman 2003 {published data only}

Saiman L, Marshall BC, Mayer-Hamblett N, Burns JL, Quittner AL, Cibene DA, et al. Azithromycin in patients with cystic fibrosis chronically infected with *Pseudomonas aeruginosa*: a randomized controlled trial. *JAMA* 2003;**290**(13):1749–56.

Saiman 2010 {published data only}

Anstead M, Saiman L, Mayer-Hamblett N, Lands LC, Kloster M, Goss CH, et al. Pulmonary exacerbations in CF patients with early lung disease. *Journal of Cystic Fibrosis* 2014;**13**(1):74–9.
 Anstead M, Saiman L, Mayer-Hamblett N, Lands LC, Kloster M, Goss CH, et al. Pulmonary exacerbations in patients 6-18 years old with CF and mild lung disease uninfected with *Pseudomonas aeruginosa*. *Pediatric Pulmonology* 2010;**45**:377–8.
 Green N, Burns JL, Mayer-Hamblett N, Kloster M, Lands LC, Anstead M, et al. Lack of association of small-colony-variant *Staphylococcus aureus* strains with long-term use of azithromycin in patients with cystic fibrosis. *Journal of Clinical Microbiology* 2011;**49**(7):2772–3.
 * Saiman L, Anstead M, Mayer-Hamblett N, Lands LC, Kloster M, Hocevar-Trnka J, et al. Effect of azithromycin on pulmonary function in patients with cystic fibrosis uninfected with *Pseudomonas aeruginosa*: a randomized controlled trial. *JAMA* 2010;**303**(17):1707–15.

Sampaio 2011 {published data only}

Sampaio E, Rocha M, Figueiredo LC, Faveri M, Duarte PM, Gomes Lira EA, et al. Clinical and microbiological effects of azithromycin in the treatment of generalized chronic periodontitis: a randomized placebo-controlled clinical trial. *Journal of Clinical Periodontology* 2011;**38**(9): 838–46.

Sander 2002 {published data only}

Sander D, Winbeck K, Klingelhofer J, Etgen T, Conrad B. Progression of early carotid atherosclerosis is only temporarily reduced after antibiotic treatment of *Chlamydia pneumoniae* seropositivity. *Circulation* 2004;**109**(8): 1010–5.
 * Sander D, Winbeck K, Klingelhofer J, Etgen T, Conrad B. Reduced progression of early carotid atherosclerosis

after antibiotic treatment and *Chlamydia pneumoniae* seropositivity. *Circulation* 2002;**106**(19):2428–33.

Schalen 1993 {published data only}

Schalen L, Eliasson I, Fex S, Kamme C, Schalen C. Acute laryngitis in adults: results of erythromycin treatment. *Acta Oto-Laryngologica Supplementum* 1992;**492**:55–7.
 * Schalen L, Eliasson I, Kamme C, Schalen C. Erythromycin in acute laryngitis in adults. *Annals of Otolaryngology & Laryngology* 1993;**102**(3):209–14.

Schwameis 2017 {published data only}

Schwameis M, Kündig T, Huber G, von Bidder L, Meinel L, Weisser R, et al. Topical azithromycin for the prevention of Lyme borreliosis: a randomised, placebo-controlled, phase 3 efficacy trial. *Lancet Infectious Diseases* 2017;**17**(3):322–9.

Seemungal 2008 {published data only}

Seemungal TA, Wilkinson TM, Hurst JR, Perera WR, Sapsford RJ, Wedzicha JA. Long-term erythromycin therapy is associated with decreased chronic obstructive pulmonary disease exacerbations. *American Journal of Respiratory and Critical Care Medicine* 2008;**178**(11):1139–47.

Serisier 2013 {published data only}

Chen A, Martin M, Lourie R, Burr L, Hasnain S, Bowler S, et al. Clinical benefits of long-term, low-dose erythromycin in bronchiectasis are not due to modulation of sputum mucin content. *Respirology* 2014;**19**(Suppl 2):88.
 Leong L, Choo J, Seresier D, Rogers G. Long-term erythromycin therapy affects microbiota composition and antibiotic resistance gene prevalence in the oropharynx of bronchiectasis patients. *Respirology* 2015;**20**:29.
 Rogers GB, Bruce KD, Martin ML, Burr LD, Serisier DJ. The effect of long-term macrolide treatment on respiratory microbiota composition in non-cystic fibrosis bronchiectasis: an analysis from the randomised, double-blind, placebo-controlled BLESS trial. *Lancet Respiratory Medicine* 2014;**2**(12):988–96.
 Serisier DJ, Bowler SD, McGuckin M, Chen A, Lourie R, Martin ML. The bronchiectasis and low-dose erythromycin study (BLESS). *American Journal of Respiratory and Critical Care Medicine* 2012;**185**:A6862.
 * Serisier DJ, Martin ML, McGuckin MA, Lourie R, Chen AC, Brain B, et al. Effect of long-term, low-dose erythromycin on pulmonary exacerbations among patients with non-cystic fibrosis bronchiectasis: the BLESS randomized controlled trial. *JAMA* 2013;**309**(12):1260–7.

Shafuddin 2015 {published data only}

Shafuddin E, Mills GD, Holmes MD, Poole PJ, Mullins PR, Black PN. A double-blind, randomised, placebo-controlled study of roxithromycin and doxycycline combination, roxithromycin alone, or matching placebo for 12 weeks in adults with frequent exacerbations of chronic obstructive pulmonary disease. *Journal of Negative Results in Biomedicine* 2015;**14**:15.

Shanson 1985 {published data only}

Shanson DC, Akash S, Harris M, Tadayon M. Erythromycin stearate, 1.5 g, for the oral prophylaxis of streptococcal bacteraemia in patients undergoing dental

- extraction: efficacy and tolerance. *Journal of Antimicrobial Chemotherapy* 1985;**15**(1):83–90.
- Simpson 2008** *{published data only}*
Simpson JL, Powell H, Boyle MJ, Scott RJ, Gibson PG. Anti-inflammatory effects of clarithromycin in refractory non-eosinophilic asthma. *Respirology* 2007;**12**:A11.
* Simpson JL, Powell H, Boyle MJ, Scott RJ, Gibson PG. Clarithromycin targets neutrophilic airway inflammation in refractory asthma. *American Journal of Respiratory and Critical Care Medicine* 2008;**177**(2):148–55.
- Sinisalo 2002** *{published data only}*
Paju S, Pussinen PJ, Sinisalo J, Mattila K, Dogan B, Ahlberg J, et al. Clarithromycin reduces recurrent cardiovascular events in subjects without periodontitis. *Atherosclerosis* 2006;**188**(2):412–9.
* Sinisalo J, Mattila K, Valtonen V, Anttonen O, Juvonen J, Melin J, et al. Effect of 3 months of antimicrobial treatment with clarithromycin in acute non-q-wave coronary syndrome. *Circulation* 2002;**105**(13):1555–60.
- Sirinavin 2003** *{published data only}*
Sirinavin S, Thavornnonth J, Sakchainanont B, Bangtrakulnonth A, Chongthawonsatid S, Junumporn S. Norfloxacin and azithromycin for treatment of nontyphoidal Salmonella carriers. *Clinical Infectious Diseases* 2003;**37**(5): 685–91.
- Smith 2000** *{published data only}*
Smith AJ, Nissan A, Lanouette NM, Shi W, Guillem JG, Wong WD, et al. Prokinetic effect of erythromycin after colorectal surgery: randomized, placebo-controlled, double-blind study. *Diseases of the Colon and Rectum* 2000;**43**(3): 333–7.
- Smith 2002** *{published data only}*
Sefton AM, Maskell JP, Beighton D, Whaley A, Shain H, Foyle D, et al. Azithromycin in the treatment of periodontal disease - effect on microbial flora. *Journal of Clinical Periodontology* 1996;**23**(11):998–1003.
* Smith SR, Foyle DM, Daniels J, Joyston-Bechal S, Smales FC, Sefton A, et al. A double-blind placebo-controlled trial of azithromycin as an adjunct to non-surgical treatment of periodontitis in adults: clinical results. *Journal of Clinical Periodontology* 2002;**29**(1):54–61.
- Sorensen 1992** *{published data only}*
Sorensen JL, Thrane I, Hoff G, Dirach J, Damsgaard MT. A double-blind randomized study of the effect of erythromycin in preventing pelvic inflammatory disease after first trimester abortion. *British Journal of Obstetrics and Gynaecology* 1992;**99**(5):434–8.
- Taylor 1999** *{published data only}*
Taylor WR, Richie TL, Fryauff DJ, Ohrt C, Picarima H, Tang D, et al. Tolerability of azithromycin as malaria prophylaxis in adults in northeast Papua, Indonesia. *Antimicrobial Agents and Chemotherapy* 2003;**47**(7): 2199–203.
* Taylor WR, Richie TL, Fryauff DJ, Picarima H, Ohrt C, Tang D, et al. Malaria prophylaxis using azithromycin: a double-blind, placebo-controlled trial in Irian Jaya, Indonesia. *Clinical Infectious Diseases* 1999;**28**(1):74–81.
- Tita 2016** *{published data only}*
Boggess K, Tita A, Jauk V, Saade G, Longo S, Clark E, et al. Clinical risk factors for post-cesarean surgical site infection despite pre-incision azithromycin-based extended spectrum antibiotic prophylaxis. *American Journal of Obstetrics and Gynecology* 2016;**214**(1):S118–9.
Boggess K, Tita A, Jauk V, Saade G, Longo S, Clark E, et al. Risk factors for postcesarean maternal infection in a trial of extended-spectrum antibiotic prophylaxis. *Obstetrics and Gynecology* 2017;**129**(3):481–5.
Clark E. Neonatal outcomes in term and preterm infants following adjunctive azithromycin antibiotic prophylaxis for non-elective cesarean delivery. *American Journal of Obstetrics and Gynecology* 2017;**216**(1):S195.
Pasko DN, Tita AT. Does the effect of adjunctive azithromycin on cesarean infection vary with cefazolin dose? . *American Journal of Obstetrics and Gynecology* 2018;**218**(1):S522.
Saade G. Incidence and risk factors for hospital readmission after unscheduled cesarean. *American Journal of Obstetrics and Gynecology* 2017;**216**(1):S416–7.
Tita A. Impact of azithromycin-based extended spectrum antibiotic prophylaxis on non-infectious cesarean wound complications. *American Journal of Obstetrics and Gynecology* 2017;**216**(1):S116.
Tita A, Szychowski J, Boggess K, Saade G, Longo S, Clark E, et al. Azithromycin-based extended spectrum antibiotic prophylaxis for non-elective cesarean delivery: a pragmatic multicenter placebo-controlled double-blind RCT. *American Journal of Obstetrics and Gynecology* 2016;**214**(1):S3.
* Tita A, Szychowski JM, Boggess K, Saade G, Longo S, Clark E, et al. Adjunctive azithromycin prophylaxis for cesarean delivery. *New England Journal of Medicine* 2016;**375**(13):1231–41.
Tita A, Waites K, Jauk V, Biggio J, Sutton A, Szychowski J, et al. RCT of azithromycin-based extended-spectrum antibiotic prophylaxis for cesarean delivery: role of placental colonization with ureaplasma or mycoplasma. *American Journal of Obstetrics and Gynecology* 2016;**214**(1):S70–1.
- Uzun 2014** *{published data only}*
Djamin RS, Uzun S, Ermens AM, Kertens R, Hoogsteden HC, Aerts JG, et al. Which predictors in COPD patients with the frequent exacerbator phenotype predict the treatment response to maintenance therapy with azithromycin?. *European Respiratory Journal* 2016;**48**(Suppl 60):PA3713.
Uzun S, Djamin RS, Aerts JG, Van Der Eerden MM. Patients with COPD GOLD C & D: the effect of long-term treatment with azithromycin on exacerbation risk assessed by the GOLD framework. *American Journal of Respiratory and Critical Care Medicine* 2014;**189**:A5967.
Uzun S, Djamin RS, Kluytmans J, Van't Veer NE, Ermens AA, Pelle AJ, et al. Influence of macrolide maintenance therapy and bacterial colonisation on exacerbation frequency

- and progression of COPD (COLUMBUS): study protocol for a randomised controlled trial. *Trials* 2012;**13**:82.
- * Uzun S, Djamin RS, Kluytmans JA, Mulder PG, Van't Veer NE, Ermens AA, et al. Azithromycin maintenance treatment in patients with frequent exacerbations of chronic obstructive pulmonary disease (COLUMBUS): a randomised, double-blind, placebo-controlled trial. *Lancet Respiratory Medicine* 2014;**2**(5):361–8.
- Uzun S, Djamin RS, Mulder PG, Kluytmans JA, Van't Veer NE, Pelle AJ, et al. Effect of azithromycin maintenance treatment in patients with frequent exacerbations of COPD (COLUMBUS): a randomized, double-blind, placebo-controlled trial. *American Journal of Respiratory and Critical Care Medicine* 2014;**189**:A2884.
- Vainas 2005 {published data only}**
- Vainas T, Kitslaar PJ. The effect of antibiotics on atherosclerosis. Results of a randomized study in patients with peripheral arterial disease [Beïnvloeding van atherosclerose door antibiotica]. *Hart Bulletin* 2005;**36**(5): 131–3.
- * Vainas T, Stassen FR, Schurink GW, Tordoir JH, Welten RJ, van den Akker LH, et al. Secondary Prevention of Atherosclerosis through Chlamydia pneumoniae Eradication (SPACE Trial): a randomised clinical trial in patients with peripheral arterial disease. *European Journal of Vascular and Endovascular Surgery* 2005;**29**(4):403–11.
- Valery 2013 {published data only}**
- Hare KM, Grimwood K, Chang AB, Chatfield MD, Valery PC, Leach AJ, et al. Nasopharyngeal carriage and macrolide resistance in Indigenous children with bronchiectasis randomized to long-term azithromycin or placebo. *European Journal of Clinical Microbiology & Infectious Diseases* 2015;**34**(11):2275–85.
- Singleton R, Morris P, Leach A, Roseby R, White A. Multicentre bronchiectasis study: a collaboration and international study of bronchiectasis in indigenous children. *Respirology* 2007;**12**(Suppl 4):A192.
- * Valery PC, Morris PS, Byrnes CA, Grimwood K, Torzillo PJ, Bauert PA, et al. Long-term azithromycin for Indigenous children with non-cystic-fibrosis bronchiectasis or chronic suppurative lung disease (Bronchiectasis Intervention Study): a multicentre, double-blind, randomised controlled trial. *Lancet Respiratory Medicine* 2013;**1**(8):610–20.
- Valery PC, Morris PS, Grimwood K, Torzillo PJ, Byrnes CA, Masters IB, et al. Azithromycin for Indigenous children with bronchiectasis: study protocol for a multi-centre randomized controlled trial. *BMC Pediatrics* 2012;**12**:122.
- Vammen 2001 {published data only}**
- Hogh A, Vammen S, Ostergaard L, Joensen JB, Henneberg EW, Lindholt JS. Intermittent roxithromycin for preventing progression of small abdominal aortic aneurysms: long-term results of a small clinical trial. *Vascular and Endovascular Surgery* 2009;**43**(5):452–6.
- * Vammen S, Lindholt JS, Ostergaard L, Fasting H, Henneberg EW. Randomized double-blind controlled trial of roxithromycin for prevention of abdominal aortic aneurysm expansion. *British Journal of Surgery* 2001;**88**(8): 1066–72.
- Vammen S, Lindholt JS, Ostergaard LJ, Fasting H, Henneberg EW. Reduction of the expansion rate of small abdominal aortic aneurysms with roxithromycin. Results from a randomized controlled trial [Hæmning af små abdominale aortaaneurismers ekspansion med roxithromycin. Resultater fra et randomiseret klinisk forsøg]. *Ugeskrift for Læger* 2002;**164**:5916–9.
- Van Delden 2012 {published data only}**
- Köhler T, Perron GG, Buckling A, Delden C. Quorum sensing inhibition selects for virulence and cooperation in *Pseudomonas aeruginosa*. *PLoS Pathogens* 2010;**6**(5): e1000883.
- * Van Delden C, Kohler T, Brunner-Ferber F, Francois B, Carlet J, Pechere JC. Azithromycin to prevent *Pseudomonas aeruginosa* ventilator-associated pneumonia by inhibition of quorum sensing: a randomized controlled trial. *Intensive Care Medicine* 2012;**38**(7):1118–25.
- Van den Broek 2009 {published data only}**
- Van den Broek NR, White SA, Goodall M, Ntonya C, Kayira E, Kafulafula G, et al. The APLe study: a randomized, community-based, placebo-controlled trial of azithromycin for the prevention of preterm birth, with meta-analysis. *PLoS Medicine* 2009;**6**(12):e1000191.
- Veskitkul 2017 {published data only}**
- Veskitkul J, Wongkaewpothong P, Thaweethamchareon T, Ungkanont K, Visitsunthorn N, Pacharn P, et al. Recurrent acute rhinosinusitis prevention by azithromycin in children with nonallergic rhinitis. *Journal of Allergy and Clinical Immunology: In Practice* 2017;**5**(6):1632–8.
- Videler 2011 {published data only}**
- Videler WJ, Badia L, Harvey RJ, Gane S, Georgalas C, van der Meulen FW, et al. Lack of efficacy of long-term, low-dose azithromycin in chronic rhinosinusitis: a randomized controlled trial. *Allergy* 2011;**66**(11):1457–68.
- Vos 2011 {published data only}**
- Ruttens D, Verleden SE, Vandermeulen E, Bellon H, Vanaudenaerde BM, Somers J, et al. Prophylactic azithromycin therapy after lung transplantation: post hoc analysis of a randomized controlled trial. *American Journal of Transplantation* 2016;**16**(1):254–61.
- Vos R, Van Herck A, Vanaudenaerde BM, Verleden SE, Van Raemdonck DE, Frick A, et al. A prospective, randomized, placebo-controlled trial of pre-transplant and prompt post-transplant treatment with azithromycin to improve early allograft function and outcome after lung transplantation (NCT01915082). *Journal of Heart and Lung Transplantation* 2018;**37**(4):S88.
- Vos R, Vanaudenaerde BM, De Vleeschauwer SI, Schoonis A, Van Raemdonck DE, Dupont LJ, et al. Randomized, double-blind, placebo-controlled trial of azithromycin in lung transplantation: first interim results. *Journal of Heart and Lung Transplantation* 2009;**28**(2):S119.
- Vos R, Vanaudenaerde BM, Schoonis A, Van Raemdonck DE, Dupont LJ, Verleden GM. Azithromycin for

- bronchiolitis obliterans syndrome after lung transplantation. *Journal of Heart and Lung Transplantation* 2010;**29**(2):S94.
- * Vos R, Vanaudenaerde BM, Verleden SE, De Vleeschauwer SI, Willems-Widyastuti A, Van Raemdonck DE, et al. A randomised controlled trial of azithromycin to prevent chronic rejection after lung transplantation. *European Respiratory Journal* 2011;**37**(1):164–72.
- Vos R, Vanaudenaerde BM, Verleden SE, Dupont LJ, Van Raemdonck DE, Verleden GM. Evaluation of FVC and FEV1 in both cohorts previously included in a randomized controlled trial of azithromycin to prevent bronchiolitis obliterans syndrome after lung transplantation. *Journal of Heart and Lung Transplantation* 2012;**31**:S123.
- Wallwork 2006 {published data only}**
- Wallwork B, Coman W, Mackay-Sim A, Greiff L, Cervin A. A double-blind, randomized, placebo-controlled trial of macrolide in the treatment of chronic rhinosinusitis. *Laryngoscope* 2006;**116**(2):189–93.
- Walsh 1998 {published data only}**
- Walsh T, Grimes D, Freziers R, Nelson A, Bernstein L, Coulson A, et al. Randomised controlled trial of prophylactic antibiotics before insertion of intrauterine devices. IUD study group. *Lancet* 1998;**351**(9108):1005–8.
- Wang 2012 {published data only}**
- Wang Y, Zhang SL, Qu Y. Effect of clarithromycin on non-eosinophilic refractory asthma [克拉霉素治疗非嗜酸粒细胞型难治性哮喘的疗效分析]. *Journal of Clinical Pulmonary Medicine* 2012;**17**:1948–51.
- Wiesli 2002 {published data only}**
- Krayenbuehl PA, Wiesli P, Maly FE, Vetter W, Schulthess G. Progression of peripheral arterial occlusive disease is associated with Chlamydia pneumoniae seropositivity and can be inhibited by antibiotic treatment. *Atherosclerosis* 2005;**179**(1):103–10.
- * Wiesli P, Czerwenka W, Meniconi A, Maly FE, Hoffmann U, Vetter W, et al. Roxithromycin treatment prevents progression of peripheral arterial occlusive disease in Chlamydia pneumoniae seropositive men: a randomized, double-blind, placebo-controlled trial. *Circulation* 2002;**105**(22):2646–52.
- Wilson 1977 {published data only}**
- Wilson SZ, Martin RR, Putman M. In vivo effects of josamycin, erythromycin, and placebo therapy on nasal carriage of Staphylococcus aureus. *Antimicrobial Agents and Chemotherapy* 1977;**11**(3):407–10.
- Wilson 1979 {published data only}**
- Wilson SZ, Martin RR, Putman M, Greenberg SB, Wallace RJ, Jemsek JG. Quantitative nasal cultures from carriers of Staphylococcus aureus: effects of oral therapy with erythromycin, rosamycin, and placebo. *Antimicrobial Agents and Chemotherapy* 1979;**15**(3):379–83.
- Winkler 1988 {published data only}**
- Winkler M, Baumann L, Ruckhaberle KE, Schiller EM. Erythromycin therapy for subclinical intrauterine infections in threatened preterm delivery - a preliminary report. *Journal of Perinatal Medicine* 1988;**16**(3):253–6.
- Wolter 2002 {published data only}**
- Bowler SD, Masel PJ, Bell SC, Seeney SL, Wolter JM, McCormack JG. A prospective, randomised trial of long term azithromycin (AZM) versus placebo in cystic fibrosis: impact on clinical, laboratory and quality of life (QOL) outcomes. Fourteenth Annual North American Cystic Fibrosis Conference; 2000 Nov 9-12; Baltimore (MD). Wiley-Liss, Div John Wiley & Sons, 2000.
- * Wolter J, Seeney S, Bell S, Bowler S, Masel P, McCormack J. Effect of long term treatment with azithromycin on disease parameters in cystic fibrosis: a randomised trial. *Thorax* 2002;**57**(3):212–6.
- Wong 2012 {published data only}**
- Jayaram L, Wong CA, Karalus N, Eaton T, Tong C, Hockey H, et al. Azithromycin decreases exacerbations in noncystic fibrosis bronchiectasis. *Respirology* 2012;**17**(Suppl 1):35.
- * Wong C, Jayaram L, Karalus N, Eaton T, Tong C, Hockey H, et al. Azithromycin for prevention of exacerbations in non-cystic fibrosis bronchiectasis (EMBRACE): a randomised, double-blind, placebo-controlled trial. *Lancet* 2012;**380**(9842):660–7.
- Wong CA, Jayaram L, Karalus N, Eaton T, Tong C, Hockey H, et al. Azithromycin decreases exacerbations in non-cystic fibrosis bronchiectasis. *American Journal of Respiratory and Critical Care Medicine* 2012;**185**:A3657.
- Yang 2013 {published data only}**
- Yang SS, Pan XJ, Wang HG, Zhao GQ. A randomized, double-blind and placebo-controlled clinical trial of topical administration of 1% azithromycin eye drops for acute bacterial conjunctivitis. *Zhonghua Shiyian Yanke Zazhi [Chinese Journal of Experimental Ophthalmology]* 2013;**31**(2):182–5.
- Yeo 1993 {published data only}**
- Yeo CJ, Barry MK, Sauter PK, Sostre S, Lillemo KD, Pitt HA, et al. Erythromycin accelerates gastric emptying after pancreaticoduodenectomy: a prospective, randomized, placebo-controlled trial. *Annals of Surgery* 1993;**218**(3):229–38.
- Zahn 2003 {published data only}**
- Burkhardt U, Zahn R, Hoffer U, Siegler KE, Frilling B, Weber M, et al. Antibody levels against Chlamydia pneumoniae and outcome of roxithromycin therapy in patients with acute myocardial infarction. Results from a sub-study of the randomised Antibiotic Therapy in Acute Myocardial Infarction (ANTIBIO) trial [Antikörper gegen Chlamydia pneumoniae und roxithromycin therapie bei patienten mit einem akuten myokardinfarkt – ergebnisse einer studie der randomisierten antibiotischen therapie beim akuten myokardinfarkt (ANTIBIO) studie]. *Zeitschrift Fur Kardiologie* 2004;**93**(9):671–8.
- * Zahn R, Schneider S, Frilling B, Seidl K, Tebbe U, Weber M, et al. Antibiotic therapy after acute myocardial infarction: a prospective randomized study. *Circulation* 2003;**107**(9):1253–9.

References to studies excluded from this review

Aboud 2009 {published data only}

Aboud S, Msamanga G, Read JS, Wang L, Mfalila C, Sharma U, et al. Effect of prenatal and perinatal antibiotics on maternal health in Malawi, Tanzania, and Zambia. *International Journal of Gynecology & Obstetrics* 2009;**107**(3):202–7.

Ballard 2007 {published data only}

Ballard HO, Anstead MI, Shook LA. Azithromycin in the extremely low birth weight infant for the prevention of bronchopulmonary dysplasia: a pilot study. *Respiratory Research* 2007;**8**:41.

Batieha 2002 {published data only}

Batieha A, Yahia G, Mahafzeh T, Omari M, Momani A, Dabbas M. No advantage of treating acute respiratory tract infections with azithromycin in a placebo-controlled study. *Scandinavian Journal of Infectious Diseases* 2002;**34**(4):243–7.

Doan 2017 {published data only}

Doan T, Arzika AM, Ray KJ, Cotter SY, Kim J, Maliki R, et al. Gut microbial diversity in antibiotic-naïve children after systemic antibiotic exposure: a randomized controlled trial. *Clinical Infectious Diseases* 2017;**64**(9):1147–53.

Ferahbas 2004 {published data only}

Ferahbas A, Utas S, Aykol D, Borlu M, Uksal U. Clinical evaluation of roxithromycin: a double-blind, placebo-controlled and crossover trial in patients with acne vulgaris. *Journal of Dermatology* 2004;**31**(1):6–9.

Figueiredo-Mello 2018 {published data only}

Figueiredo-Mello C, Naucler P, Negra MD, Levin AS. Ceftriaxone versus ceftriaxone plus a macrolide for community-acquired pneumonia in hospitalized patients with HIV/AIDS: a randomized controlled trial. *Clinical Microbiology and Infection* 2018;**24**(2):171–4.

Gong 2014 {published data only}

Gong Y, Lu J, Ding X, Yu Y. Effect of adjunctive roxithromycin therapy on interleukin-1 β , transforming growth factor- β 1 and vascular endothelial growth factor in gingival crevicular fluid of cyclosporine A-treated patients with gingival overgrowth. *Journal of Periodontal Research* 2014;**49**(4):448–57.

Makkar 2016 {published data only}

Makkar J, Gauli B, Jain K, Jain D, Batra YK. Comparison of erythromycin versus metoclopramide for gastric feeding intolerance in patients with traumatic brain injury: a randomized double-blind study. *Saudi Journal of Anaesthesia* 2016;**10**(3):308–13.

Nielsen 2016 {published data only}

Nielsen HL, Kirk KF, Bodilsen J, Ejlersen T, Nielsen H. Azithromycin vs. placebo for the clinical outcome in *Campylobacter concisus* diarrhoea in adults: a randomised, double-blinded, placebo-controlled clinical trial. *PLOS ONE* 2016;**11**(11):e0166395.

Parker 2017 {published data only}

Parker EP, Praharaj I, John J, Kaliappan SP, Kampmann B, Kang G, et al. Changes in the intestinal microbiota following the administration of azithromycin in a randomised placebo-controlled trial among infants in south India. *Scientific Reports* 2017;**7**:9.

Pazoki-Toroudi 2010 {published data only}

Pazoki-Toroudi H, Nassiri-Kashani M, Tabatabaie H, Ajami M, Habibey R, Shizarpour M, et al. Combination of azelaic acid 5% and erythromycin 2% in the treatment of acne vulgaris. *Journal of Dermatological Treatment* 2010;**21**(3):212–6.

Rasi 2008 {published data only}

Rasi A, Tajziehchi L, Savabi-Nasab S. Oral erythromycin is ineffective in the treatment of pityriasis rosea. *Journal of Drugs in Dermatology* 2008; Vol. 7, issue 1:35–8.

Sharma 2000 {published data only}

Sharma PK, Yadav TP, Gautam RK, Taneja N, Satyanarayana L. Erythromycin in pityriasis rosea: a double-blind, placebo-controlled clinical trial. *Journal of the American Academy of Dermatology* 2000;**42**(2 Pt 1):241–4.

Stokholm 2016 {published data only}

Stokholm J, Chawes BL, Vissing NH, Bjarnadóttir E, Pedersen TM, Vinding RK, et al. Azithromycin for episodes with asthma-like symptoms in young children aged 1–3 years: a randomised, double-blind, placebo-controlled trial. *Lancet Respiratory Medicine* 2016;**4**(1):19–26.

Weber 1993 {published data only}

Weber K, Thurmayr R, Meisinger A. A topical erythromycin preparation and oral tetracycline for the treatment of perioral dermatitis: a placebo-controlled trial. *Journal of Dermatological Treatment* 1993; Vol. 4:57–9.

Yamamoto 1992 {published data only}

Yamamoto M. Therapeutic effects of erythromycin on diffuse panbronchiolitis. A multicenter, double blind placebo-controlled trial. *Sarcoidosis* 1992;**9**:633–6.

Zhang 2006 {published data only}

Zhang H, Kandel RP, Atakari HK, Dean D. Impact of oral azithromycin on recurrence of trachomatous trichiasis in Nepal over 1 year. *British Journal of Ophthalmology* 2006;**90**(8):943–8.

References to studies awaiting assessment

ACTRN12617000531314 {unpublished data only}

ACTRN12617000531314. Clinical and microbiological evaluation of nonsurgical treatment of chronic periodontitis with systemically administered azithromycin [Clinical and microbiological evaluation of one-stage full mouth disinfection in conjunction with systemically administered azithromycin: a randomised controlled clinical trial in patients with moderate to advanced chronic periodontitis]. anzctr.org.au/Trial/Registration/TrialReview.aspx?ACTRN=12617000531314 (first received 13 March 2017).

ChiCTR-INR-17013272 {unpublished data only}

ChiCTR-INR-17013272. Adjunctive azithromycin prophylaxis for preventing cesarean scar defect [The

- infectious etiology of the cesarean scar defect and the prevention effect of the application of azithromycin in caesarean section]. www.chictr.org.cn/showproj.aspx?proj=22739 (first received 7 November 2017).
- ChiCTR-IOR-16008820 {unpublished data only}**
ChiCTR-IOR-16008820. Effect of low-dose erythromycin on the treatment of COPD [Effect of low-dose erythromycin on the treatment of COPD]. www.chictr.org.cn/showproj.aspx?proj=14443 (first received 11 July 2016).
- CTRI/2017/07/009017 {unpublished data only}**
CTRI/2017/07/009017. Improved diarrhoea management for children with high risk of mortality [Antibiotics for Children with Severe Diarrhoea (ABCD) Trial]. www.ctri.nic.in/Clinicaltrials/pmaindet2.php?trialid=15841 (first received 7 July 2017).
- Dicko 2016 {published data only}**
Dicko A, Ouedraogo JB, Zongo I, Sagara I, Cairns M, Kuepfer I, et al. A trial of seasonal malaria chemoprevention plus azithromycin in African children. *American Journal of Tropical Medicine and Hygiene* 2016;**95**(5):480–1.
- EUCTR2011-004351-39-IT {unpublished data only}**
EUCTR2011-004351-39-IT. Phase II, randomized, double arm, multi-center study evaluating the efficacy and safety of azithromycin for the long term prophylactic treatment of COPD in primary antibody deficiency patients with clinical and spirometrically confirmed COPD suffering from repeated acute exacerbations [Phase II, randomized, double arm, multi-center study evaluating the efficacy and safety of azithromycin for the long term prophylactic treatment of COPD in primary antibody deficiency patients with clinical and spirometrically confirmed COPD suffering from repeated acute exacerbations]. www.clinicaltrialsregister.eu/ctr-search/trial/2011-004351-39/IT (first received 13 March 2012).
- EUCTR2012-002792-34-GB {unpublished data only}**
EUCTR2012-002792-34-GB. The characterisation of bronchiectasis over 2 years with a trial of a low dose antibiotic in the second year with the aim of identifying characteristics that mean people show the most improvement whilst on the drug [Phenotyping bronchiectasis based on aetiology, exacerbation characteristics and response to erythromycin]. www.clinicaltrialsregister.eu/ctr-search/trial/2012-002792-34/GB (first received 13 March 2014).
- EUCTR2015-004306-42-SI {unpublished data only}**
EUCTR2015-004306-42-SI. Comparison of the efficacy of treatment of chronic periodontitis with scaling and root-planning alone or in combination with azithromycin - a prospective, double blind, randomised clinical trial [Comparison of the efficacy of treatment of chronic periodontitis with scaling and root-planning alone or in combination with azithromycin - a prospective, double blind, randomised clinical trial]. www.clinicaltrialsregister.eu/ctr-search/trial/2015-004306-42/SI (first received 17 December 2015).
- Gregersen 2017 {published data only}**
Gregersen H, Abildgaard N, Hieu Do T, Kristensen IB, Frølund UC, Andersen NF, et al. A randomized placebo-controlled phase II study of clarithromycin or placebo combined with VCD induction therapy prior to high-dose melphalan with stem cell support in patients with newly diagnosed multiple myeloma. *Blood* 2017;**130**(Suppl 1): 3129.
- IRCT2015052322383N1 {unpublished data only}**
IRCT2015052322383N1. Clinical trial azithromycin versus doxycycline chemoprophylaxis in leptospirosis in farmers [A randomized double blind placebo-controlled trial: comparison of azithromycin with doxycycline prophylaxis against leptospirosis in human in an endemic area]. www.en.irct.ir/trial/19314 (first received 7 July 2016).
- KCT0002373 {unpublished data only}**
KCT0002373. The efficacy and safety of azithromycin in preventing bronchopulmonary dysplasia in Ureaplasma-positive preterm infants [The efficacy and safety of azithromycin in preventing bronchopulmonary dysplasia in Ureaplasma-positive preterm infants: prospective, randomized, double-blind, placebo-controlled study]. cris.nih.go.kr/cris/en/search/search_result_st01.jsp?seq=10848 (first received 7 July 2017).
- Milito 2017 {published data only}**
Milito C, Pulvirenti F, Tabolli S, Carello R, Quinti I. Antibiotic prophylaxis in primary antibody deficiency patients: study design. *Journal of Clinical Immunology* 2017;**37**:240–1.
Milito C, Pulvirenti F, Tabolli S, Carrabba M, Fabio G, Pietrogrande M, et al. Antibiotic prophylaxis in primary antibody deficiency patients: study design. *Allergy: European Journal of Allergy and Clinical Immunology* 2017;**72**:251–2.
- NCT01270074 {unpublished data only}**
NCT01270074. Prevention of bronchiectasis in infants with cystic fibrosis [A Phase 3 multi-centre randomised placebo-controlled study of azithromycin in the primary prevention of radiologically-defined bronchiectasis in infants with cystic fibrosis]. clinicaltrials.gov/ct2/show/record/NCT01270074 (first received 23 December 2010).
- NCT01778634 {unpublished data only}**
NCT01778634. Trial of intravenous azithromycin to eradicate Ureaplasma respiratory tract infection in preterm infants [A Phase IIb randomized, placebo-controlled, double-blind trial of azithromycin to eradicate Ureaplasma respiratory tract infection in preterm infants]. clinicaltrials.gov/ct2/show/study/NCT01778634 (first received 22 January 2013).
- NCT02003911 {unpublished data only}**
NCT02003911. Azithromycin for children hospitalized with asthma [A double-blind, randomized, placebo-controlled trial of azithromycin in children hospitalized with acute asthma exacerbations]. clinicaltrials.gov/ct2/show/NCT02003911 (first received 21 November 2013).

NCT02307825 {unpublished data only}

NCT02307825. Azithromycin for patients with chronic rhinosinusitis failing medical and surgical therapy [Azithromycin as add-on therapy in patients failing medical and surgical treatment for chronic rhinosinusitis: a double-blind, randomized, placebo-controlled trial]. clinicaltrials.gov/ct2/show/record/NCT02307825 (first received 11 November 2014).

NCT02336516 {unpublished data only}

NCT02336516. Azithromycin in post diarrheal haemolytic and uremic syndrome [Azithromycin in post diarrheal haemolytic and uremic syndrome]. clinicaltrials.gov/ct2/show/record/NCT02336516 (first received 8 January 2015).

NCT02677701 {unpublished data only}

NCT02677701. Testing the effect of adding chronic oral azithromycin to inhaled tobramycin in people with CF [TEACH trial: testing the effect of adding chronic azithromycin to inhaled tobramycin. A randomized, placebo-controlled, double-blinded trial of azithromycin 500mg thrice weekly in combination with inhaled tobramycin]. clinicaltrials.gov/ct2/show/record/NCT02677701 (first received 29 January 2016).

NCT02756403 {unpublished data only}

NCT02756403. A randomized controlled trial of three antibiotic regimens for first trimester abortions [A randomized controlled trial of three prophylactic antibiotic regimens for first trimester surgical abortion]. clinicaltrials.gov/ct2/show/record/NCT02756403 (first received 20 March 2016).

NCT02911935 {unpublished data only}

NCT02911935. Azithromycin to prevent wheezing following severe RSV bronchiolitis-II [Azithromycin to prevent wheezing following severe RSV bronchiolitis-II]. clinicaltrials.gov/ct2/show/record/NCT02911935 (first received 18 September 2016).

NCT02960503 {unpublished data only}

NCT02960503. Macrolide therapy to improve forced expiratory volume in 1 second in adults with sickle cell disease [Macrolide therapy to improve forced expiratory volume in 1 second in adults with sickle cell disease: a feasibility trial]. clinicaltrials.gov/ct2/show/record/NCT02960503 (first received 2 November 2016).

NCT03130114 {unpublished data only}

NCT03130114. Antibiotics for children with severe diarrhoea [Antibiotics for children with severe diarrhoea]. clinicaltrials.gov/ct2/show/record/NCT03130114 (first received 23 April 2017).

NCT03233880 {unpublished data only}

NCT03233880. Impact of antichlamydial treatment on the rate of preeclampsia [Impact of antichlamydial treatment on the rate of preeclampsia among Egyptian primigravidae: a randomized controlled trial]. clinicaltrials.gov/ct2/show/record/NCT03233880 (first received 23 July 2017).

NCT03248297 {unpublished data only}

NCT03248297. Antibiotic prophylaxis for high-risk laboring women in low income countries [Azithromycin with or without amoxicillin to prevent peripartum infection and sepsis in laboring high-risk women: 3-arm RCT]. clinicaltrials.gov/ct2/show/record/NCT03248297 (first received 25 July 2017).

NCT03341273 {unpublished data only}

NCT03341273. A randomized double-blinded, placebo-controlled trial of antibiotic therapy in patients with lower respiratory tract infection (LRTI) and a procalcitonin level [Targeted reduction of antibiotics using procalcitonin in a multi-center, randomized, double-blinded, placebo-controlled non-inferiority study of azithromycin treatment in outpatient adults with suspect lower respiratory tract infection (LRTI) and a procalcitonin (PCT) level of $< / = 0.25$ ng/mL (TRAP-LRTI)]. clinicaltrials.gov/ct2/show/record/NCT03341273 (first received 9 November 2017).

NCT03345992 {unpublished data only}

NCT03345992. Benefit of clarithromycin in patients with severe infections through modulation of the immune system [A double-blind, randomized, placebo-controlled clinical study of the efficacy of intravenous clarithromycin as adjunctive treatment in patients with sepsis and respiratory and multiple organ dysfunction syndrome]. clinicaltrials.gov/ct2/show/record/NCT03345992 (first received 9 November 2017).

Ramsey 2017 {published data only}

Ramsey BW, Retsch-Bogart GZ, Kloster M, Buckingham R, Hamblett NM. Efficacy and safety of azithromycin for treatment of early pseudomonas in cystic fibrosis: the optimize trial. *Pediatric Pulmonology* 2017;**52**:380–1.

RBR-9pqqpb {unpublished data only}

RBR-9pqqpb. Azithromycin in the treatment of chronic sinusitis: clinical and biopsy evaluation in a controlled study [Azithromycin in the treatment of eosinophilic nasosinusoidal polypose: clinical and histomorphological analysis in a randomized masked study with placebo]. ensaiosclinicos.gov.br/rg/RBR-9pqqpb (first received 11 September 2017).

References to ongoing studies**Chang 2012 {published data only}**

Chang AB, Grimwood K, Robertson CF, Wilson AC, Asperen PP, O'Grady KA, et al. Antibiotics for bronchiectasis exacerbations in children: rationale and study protocol for a randomised placebo-controlled trial. *Trials* 2012;**13**:156.

Gonzalez-Martinez 2017 {published data only}

Gonzalez-Martinez C, Kranzer K, McHugh G, Corbett EL, Mujuru H, Nicol MP, et al. Azithromycin versus placebo for the treatment of HIV-associated chronic lung disease in children and adolescents (BREATHE trial): study protocol for a randomised controlled trial. *Trials* 2017;**18**(1):622.

Kobbernagel 2016 {published data only}

Kobbernagel HE, Buchvald FF, Haarman EG, Casaulta C, Collins AA, Hogg C, et al. Study protocol, rationale and recruitment in a European multi-centre randomized controlled trial to determine the efficacy and safety of azithromycin maintenance therapy for 6 months in primary ciliary dyskinesia. *BMC Pulmonary Medicine* 2016;**16**:104.

Mosquera 2016 {published data only}

Mosquera RA, Gomez-Rubio AM, Harris T, Yadav A, McBeth K, Gonzales T, et al. Anti-inflammatory effect of pro macrolides on children with chronic lung disease: a protocol for a double-blinded randomised controlled trial. *BMJ Open* 2016;**6**:e012060.

Pavlinac 2017 {published data only}

Pavlinac PB, Singa BO, John-Stewart GC, Richardson BA, Brander RL, McGrath CJ, et al. Azithromycin to prevent post-discharge morbidity and mortality in Kenyan children: a protocol for a randomised, double-blind, placebo-controlled trial (the Toto Bora trial). *BMJ Open* 2017;**7**:e019170.

Vermeersch 2016 {published data only}

Vermeersch K, Gabrovska M, Deslypere G, Demedts IK, Slabbynck H, Aumann J, et al. The Belgian trial with azithromycin for acute COPD exacerbations requiring hospitalization: an investigator-initiated study protocol for a multicenter, randomized, double-blind, placebo-controlled trial. *International Journal of Chronic Obstructive Pulmonary Disease* 2016;**11**:687–96.

Additional references**Aabenhus 2016**

Aabenhus R, Siersma V, Hansen MP, Bjerrum L. Antibiotic prescribing in Danish general practice 2004–13. *Journal of Antimicrobial Chemotherapy* 2016;**71**(8):2286–94.

Abu-Gharbieh 2004

Abu-Gharbieh E, Vasina V, Poluzzi E, De Ponti F. Antibacterial macrolides: a drug class with a complex pharmacological profile. *Pharmacological Research* 2004;**50**(3):211–22.

Ahmed 2016 [pers comm]

Ahmed N. One patient from group B (clarithromycin group) complained of heartburn at follow up after one week [personal communication]. Email to: MP Hansen 12 March 2016.

Albert 2014

Albert RK, Schuller JL. Macrolide antibiotics and the risk of cardiac arrhythmias. *American Journal of Respiratory and Critical Care Medicine* 2014;**189**(10):1173–80.

Allen 2018

Allen EN, Chandler CIR, Mandimika N, Leisegang C, Barnes K. Eliciting adverse effects data from participants in clinical trials. *Cochrane Database of Systematic Reviews* 2018, Issue 1. DOI: 10.1002/14651858.MR000039.pub2

Aronson 2013

Aronson JK. Distinguishing hazards and harms, adverse drug effects and adverse drug reactions: implications

for drug development, clinical trials, pharmacovigilance, biomarkers, and monitoring. *Drug Safety* 2013;**36**(3):147–53.

Atkins 2004

Atkins D, Best D, Briss PA, Eccles M, Falck-Ytter Y, Flottorp S, et al. GRADE Working Group. Grading quality of evidence and strength of recommendations. *BMJ* 2004;**328**(7454):1490.

Bell 2014

Bell BG, Schellevis F, Stobberingh E, Goossens H, Pringle M. A systematic review and meta-analysis of the effects of antibiotic consumption on antibiotic resistance. *BMC Infectious Diseases* 2014;**14**:13.

Braun 1976

Braun P. Hepatotoxicity of erythromycin. *Journal of Infectious Diseases* 1969;**119**(3):300–6.

Brill 2016 [pers comm]

Brill S. Report on number of participants with resistant bacteria and the number of resistant isolates, however still awaiting reply on what type of resistant bacteria they report on (macrolide-resistant or 'others') [personal communication]. Email to: Hansen MP 21 June 2016.

Chandey 2012

Chandey M, Multani AS. A comparative study of efficacy and safety of azithromycin and ofloxacin in uncomplicated typhoid fever: a randomised, open labelled study. *Journal of Clinical and Diagnostic Research* 2012;**6**(10):1736–9.

Chen 2014

Chen YF, Hemming K, Chilton PJ, Gupta KK, Altman DG, Lilford RJ. Scientific hypotheses can be tested by comparing the effects of one treatment over many diseases in a systematic review. *Journal of Clinical Epidemiology* 2014;**67**(12):1309–19.

Dalal 2017

Dalal A, Eskin-Schwartz M, Mimoui D, Ray S, Days W, Hodak E, et al. Interventions for the prevention of recurrent erysipelas and cellulitis. *Cochrane Database of Systematic Reviews* 2017, Issue 6. DOI: 10.1002/14651858.CD009758.pub2

DANMAP 2016

The Danish Integrated Antimicrobial Resistance Monitoring and Research Programme (DANMAP). DANMAP 2016 - Use of antimicrobial agents and occurrence of antimicrobial resistance in bacteria from food animals, food and humans in Denmark. www.danmap.org (accessed 17 April 2017).

Dawson 2013

Dawson AL, Dellavalle RP. Acne vulgaris. *BMJ* 2013;**346**:f2634.

Dinos 2017

Dinos GP. The macrolide antibiotic renaissance. *British Journal of Pharmacology* 2017;**174**(18):2967–83.

Dougherty 2012

Dougherty TJ, Pucci MJ (editors). *Antibiotic Discovery and Development*. Vol. 1, New York: Springer, 2012.

ECDC 2017a

European Centre for Disease Prevention and Control. Summary of the latest data on antibiotic consumption in EU: 2017. www.ecdc.europa.eu/en/publications-data/summary-latest-data-antibiotic-consumption-eu-2017 (accessed 20 April 2018).

ECDC 2017b

EFSA (European Food Safety Authority) and ECDC (European Centre for Disease Prevention and Control). The European Union summary report on antimicrobial resistance in zoonotic and indicator bacteria from humans, animals and food in 2015. *EFSA Journal* 2017;**15**(2):4694.

Edwards 2000

Edwards IR, Aronson JK. Adverse drug reactions: definitions, diagnosis, and management. *Lancet* 2000;**356**(9237):1255–9.

EndNote 2016 [Computer program]

Thomson Reuters. EndNote. Version X8. Thomson Reuters, 2016.

Enweluzo 2013

Enweluzo C, Aziz F. Gastroparesis: a review of current and emerging treatment options. *Clinical and Experimental Gastroenterology* 2013;**6**:161–5.

Evans 2011

Evans JR, Solomon AW. Antibiotics for trachoma. *Cochrane Database of Systematic Reviews* 2011, Issue 3. DOI: 10.1002/14651858.CD001860.pub3

Ford 2016

Ford AC, Gurusamy KS, Delaney B, Forman D, Moayyedi P. Eradication therapy for peptic ulcer disease in *Helicobacter pylori*-positive people. *Cochrane Database of Systematic Reviews* 2016, Issue 4. DOI: 10.1002/14651858.CD003840.pub5

Ginsburg 1976

Ginsburg CM, Eichenwald HF. Erythromycin: a review of its uses in pediatric practice. *Journal of Pediatrics* 1976;**89**(6):872–84.

Golder 2016

Golder S, Loke YK, Wright K, Norman G. Reporting of adverse events in published and unpublished studies of health care interventions: a systematic review. *PLOS Medicine* 2016;**13**(9):e1002127.

GRADEpro GDT 2015 [Computer program]

McMaster University (developed by Evidence Prime). GRADEpro GDT. Version accessed 10 January 2019. Hamilton (ON): McMaster University (developed by Evidence Prime), 2015.

Grassly 2017 [pers comm]

Grassly N. A list of observed adverse events provided [personal communication]. Email to: Hansen MP 30 October 2017.

Hansen 2018a

Hansen MP, Scott AM, McCullough A, Thorning S, Aronson JK, Beller EM, et al. Adverse events by System Organ Classes: threshold $\geq 5\%$. Supplementary data set

A. research.bond.edu.au/en/datasets/adverse-events-in-patients-taking-macrolide-antibiotics-versus-pl (accessed 12 December 2018). DOI: 10.26139/5c10510a28064

Hansen 2018b

Hansen MP, Scott AM, McCullough A, Thorning S, Aronson JK, Beller EM, et al. Adverse events by System Organ Classes < 5%. Supplementary data set B. research.bond.edu.au/en/datasets/adverse-events-in-patients-taking-macrolide-antibiotics-versus-pl-2 (accessed 12 December 2018). DOI: 10.26139/5c10748decd2e

Head 2016

Head K, Chong LY, Piroomchai P, Hopkins C, Philpott C, Schilder A, et al. Systemic antibiotics for chronic rhinosinusitis without nasal polyps in adults. *Cochrane Database of Systematic Reviews* 2016, Issue 4. DOI: 10.1002/14651858.CD008233.pub3

Hicks 2013

Hicks LA, Taylor TH, Hunkler RJ. U.S. outpatient antibiotic prescribing, 2010. *New England Journal of Medicine* 2013;**368**(15):1461–2.

Higgins 2011

Higgins JP, Green S, editor(s). Cochrane Handbook for Systematic Reviews of Interventions Version 5.1.0 (updated March 2011). The Cochrane Collaboration, 2011. Available from handbook.cochrane.org. Wiley–Blackwell.

Hnin 2015

Hnin K, Nguyen C, Carson-Chahhoud KV, Evans DJ, Greenstone M, Smith BJ. Prolonged antibiotics for non-cystic fibrosis bronchiectasis in children and adults. *Cochrane Database of Systematic Reviews* 2015, Issue 8. DOI: 10.1002/14651858.CD001392.pub3

Hodkinson 2013

Hodkinson A, Kirkham JJ, Tudur-Smith C, Gamble C. Reporting of harms data in RCTs: a systematic review of empirical assessments against the CONSORT harms extension. *BMJ Open* 2013;**3**:e003436.

ICH 2003

International Conference on Harmonisation. ICH harmonised tripartite guideline post-approval safety data management: definitions and standards for expedited reporting. www.ich.org/fileadmin/Public/Web_Site/ICH_Products/Guidelines/Efficacy/E2D/Step4/E2D_Guideline.pdf (accessed 16 April 2018).

Kathariya 2016 [pers comm]

Kathariya R. Only one patient in the control group reported unpalatable taste. The other two were from the test group. (One single patient reported both unpalatable taste and gastric intolerance and another reported only of unpalatable taste) [personal communication]. Email to: Hansen MP 28 April 2016.

Kew 2015

Kew KM, Undela K, Kotorsi I, Ferrara G. Macrolides for chronic asthma. *Cochrane Database of Systematic Reviews* 2015, Issue 9. DOI: 10.1002/14651858.CD002997.pub4

Laopaiboon 2015

Laopaiboon M, Panpanich R, Swa Mya K. Azithromycin for acute lower respiratory tract infections. *Cochrane Database of Systematic Reviews* 2015, Issue 3. DOI: 10.1002/14651858.CD001954.pub4

Leibovici 2003

Leibovici L, Soares-Weiser K, Paul M, Goldberg E, Herxheimer A, Garner P. Considering resistance in systematic reviews of antibiotic treatment. *Journal of Antimicrobial Chemotherapy* 2003;**52**(4):564–71.

Leibovici 2016

Leibovici L, Paul M, Garner P, Sinclair DJ, Afshari A, Pace NL, et al. Addressing resistance to antibiotics in systematic reviews of antibiotic interventions. *Journal of Antimicrobial Chemotherapy* 2016;**71**(9):2367–9.

Lin 2015

Lin X, Lu J, Yang M, Dong BR, Wu HM. Macrolides for diffuse panbronchiolitis. *Cochrane Database of Systematic Reviews* 2015, Issue 1. DOI: 10.1002/14651858.CD007716.pub4

MedDRA 2018

International Council for Harmonisation of Technical Requirements for Pharmaceuticals for Human Use. Medical Dictionary for Regulatory Activities (MedDRA). www.meddra.org (accessed 19 March 2018).

Moher 2009

Moher D, Liberati A, Tetzlaff J, Altman DG. The PRISMA Group. Preferred reporting items for systematic reviews and meta-analyses: The PRISMA Statement. *BMJ* 2009;**339**: 2535.

Ni 2015

Ni W, Shao X, Cai X, Wei C, Cui J, Wang R, et al. Prophylactic use of macrolide antibiotics for the prevention of chronic obstructive pulmonary disease exacerbation: a meta-analysis. *PLOS ONE* 2015;**10**(3):e0121257.

O'Neill 2014

O'Neill J. Review on antimicrobial resistance: tackling a crisis for the health and wealth of nations. www.amr-review.org/Publications.html (accessed 18 April 2018).

Owens 2006

Owens RC Jr, Nolin TD. Antimicrobial-associated QT interval prolongation: points of interest. *Clinical Infectious Diseases* 2006;**43**(12):1603–11.

Powell 2018 [pers comm]

Powell H. Provide clarifying information about adverse events and macrolide-resistant bacteria [personal communication]. Email to: Hansen MP 20 August 2018.

Ray 2012

Ray WA, Murray KT, Hall K, Arbogast PG, Stein CM. Azithromycin and the risk of cardiovascular death. *New England Journal of Medicine* 2012;**366**(20):1881–90.

Review Manager 2014 [Computer program]

Nordic Cochrane Centre, The Cochrane Collaboration. Review Manager 5 (RevMan 5). Version 5.3. Copenhagen:

Nordic Cochrane Centre, The Cochrane Collaboration, 2014.

Roca 2016b [pers comm]

Roca A. The urticarial rash was considered related to the intervention. It was in the azithromycin arm [personal communication]. Email to: Hansen MP 23 May 2016.

Sadarangani 2015

Sadarangani SP, Estes LL, Steckelberg JM. Non-anti-infective effects of antimicrobials and their clinical applications: a review. *Mayo Clinic Proceedings* 2015;**90**(1): 109–27.

Savaris 2017

Savaris RF, Fuhrich DG, Duarte RV, Franik S, Ross J. Antibiotic therapy for pelvic inflammatory disease. *Cochrane Database of Systematic Reviews* 2017, Issue 4. DOI: 10.1002/14651858.CD010285.pub2

Shi 2014

Shi ZL, Peng H, Hu XW, Hu JG. Effectiveness and safety of macrolides in bronchiectasis patients: a meta-analysis and systematic review. *Pulmonary Pharmacology & Therapeutics* 2014;**28**(2):171–8.

Southern 2012

Southern KW, Barker PM, Solis-Moya A, Patel L. Macrolide antibiotics for cystic fibrosis. *Cochrane Database of Systematic Reviews* 2012, Issue 11. DOI: 10.1002/14651858.CD002203.pub4

Spagnolo 2013

Spagnolo P, Fabbri LM, Bush A. Long-term macrolide treatment for chronic respiratory disease. *European Respiratory Journal* 2013;**42**(1):239–51.

Svanström 2013

Svanström H, Pasternak B, Hviid A. Use of azithromycin and death from cardiovascular causes. *New England Journal of Medicine* 2013;**368**(18):1704–12.

Svanström 2014

Svanström H, Pasternak B, Hviid A. Use of clarithromycin and roxithromycin and risk of cardiac death: cohort study. *BMJ* 2014;**349**:g4930.

Tacconelli 2016

Tacconelli E, Cataldo MA, Paul M, Leibovici L, Kluytmans J, Schroder W, et al. STROBE-AMS: recommendations to optimise reporting of epidemiological studies on antimicrobial resistance and informing improvement in antimicrobial stewardship. *BMJ Open* 2016;**6**(2):e010134.

Thomsen 2016 [pers comm]

Thomsen N. A list of adverse events enclosed [personal communication]. Email to: Hansen MP 8 March 2016.

Uthman 2013

Uthman MM, Uthman OA, Yahaya I. Interventions for the prevention of mycobacterium avium complex in adults and children with HIV. *Cochrane Database of Systematic Reviews* 2013, Issue 4. DOI: 10.1002/14651858.CD007191.pub2

van Driel 2016

van Driel ML, De Sutter AI, Habraken H, Thorning S, Christiaens T. Different antibiotic treatments for

group A streptococcal pharyngitis. *Cochrane Database of Systematic Reviews* 2016, Issue 9. DOI: 10.1002/14651858.CD004406.pub4

Vandenbroucke 2004

Vandenbroucke JP. When are observational studies as credible as randomised trials?. *Lancet* 2004;**363**(9422): 1728–31.

WHO 2018

World Health Organization (WHO). Antibiotic resistance. www.who.int/mediacentre/factsheets/fs194/en/ (accessed 19 April 2018).

Winkel 2017 [pers comm]

Winkel P. Per December 2009 there was 866 deaths in the clarithromycin group and 815 deaths in the placebo group in the CLARICOR study [personal communication]. Email to: Hansen MP 5 August 2017.

Wong 2017

Wong AY, Chan EW, Anand S, Worsley AJ, Wong IC. Managing cardiovascular risk of macrolides: systematic review and meta-analysis. *Drug Safety* 2017;**40**(8):663–77.

Zarin 2016

Zarin DA, Tse T, Williams RJ, Carr S. Trial reporting in ClinicalTrials.gov - the final rule. *New England Journal of Medicine* 2016;**375**(20):1998–2004.

Zorzela 2014

Zorzela L, Golder S, Liu Y, Pilkington K, Hartling L, Joffe A, et al. Quality of reporting in systematic reviews of adverse events: systematic review. *BMJ* 2014;**348**:f7668.

Zuckerman 2009

Zuckerman JM, Qamar F, Bono BR. Macrolides, ketolides, and glycyclines: azithromycin, clarithromycin, telithromycin, tigecycline. *Infectious Disease Clinics of North America* 2009;**23**(4):997–1026.

References to other published versions of this review

Hansen 2015

Hansen M, Thorning S, Aronson JK, Beller EM, Glasziou PP, Hoffmann TC, et al. Adverse events in patients taking macrolide antibiotics versus placebo for any indication. *Cochrane Database of Systematic Reviews* 2015, Issue 8. DOI: 10.1002/14651858.CD011825

* Indicates the major publication for the study

CHARACTERISTICS OF STUDIES

Characteristics of included studies [ordered by study ID]

Agarwal 2012

Methods	Design: randomised, placebo-controlled, parallel-group trial	
Participants	Number assigned: 61 adults (macrolide n = 31, placebo n = 30) Age in years (range): 30 to 50 Setting: dental care	
Interventions	Indication: chronic periodontitis Type of macrolide: clarithromycin Route: topical Dose per day: 0.5% gel x 1 Duration of treatment: 1 day Total treatment dose: N/A	
Outcomes	Adverse events stated as an outcome in trial registration/protocol/paper: no Ascertainment of adverse events: unclear Adverse events: states that no adverse events were observed or reported Antimicrobial resistance: not reported Death: not reported	
Funding sources	None reported.	
Notes	Concomitant medication: unclear	
<i>Risk of bias</i>		
Bias	Authors' judgement	Support for judgement
Random sequence generation (selection bias)	Low risk	Computer-generated randomisation
Allocation concealment (selection bias)	Unclear risk	Allocation not described.
Blinding of participants and personnel (performance bias) All outcomes	Low risk	Identical-appearing placebo used.
Blinding of outcome assessment (detection bias) All outcomes	Low risk	Blinding of both participant and examiner/clinicians
Incomplete outcome data (attrition bias) All outcomes	Low risk	Low dropout, similar across groups

Agarwal 2012 (Continued)

Selective reporting (reporting bias)	Unclear risk	Adverse events not stated as an outcome, unclear ascertainment. However, report on adverse events
Other bias	Low risk	None were identified.

Agarwal 2017

Methods	Design: randomised, placebo-controlled, parallel-group trial	
Participants	Number assigned: 63 adults (macrolide n = 31, placebo n = 32) Age in years (range): 30 to 50 Setting: dental care	
Interventions	Indication: chronic periodontitis in people with type 2 diabetes mellitus Type of macrolide: azithromycin Route: topical Dose per day: 0.2 mL of 0.5% gel Duration of treatment: 1 day Total treatment dose: N/A	
Outcomes	Adverse events stated as an outcome in trial registration/protocol/paper: unclear Ascertainment of adverse events: participants asked Adverse event: authors state that no adverse events were observed or reported Antimicrobial resistance: not reported Death: not reported	
Funding sources	None reported. Authors thank supplying companies.	
Notes	Concomitant medication: unclear	
<i>Risk of bias</i>		
Bias	Authors' judgement	Support for judgement
Random sequence generation (selection bias)	Low risk	Computer-generated randomisation
Allocation concealment (selection bias)	Unclear risk	Allocation not described.
Blinding of participants and personnel (performance bias) All outcomes	Unclear risk	Unclear if matching placebo
Blinding of outcome assessment (detection bias) All outcomes	Low risk	Blinding of both participant and examiner

Agarwal 2017 (Continued)

Incomplete outcome data (attrition bias) All outcomes	Low risk	Low dropout, similar across groups
Selective reporting (reporting bias)	Low risk	Adverse events not stated as an outcome. However, clear ascertainment and report on (no) adverse events
Other bias	Low risk	None were identified.

Ahmed 2014

Methods	Design: randomised, placebo-controlled, parallel-group trial	
Participants	Number assigned: 60 children and adults (macrolide n = 30, placebo n = 30) Age in years (mean ± SD): macrolide: 23.13 ± 10.34, placebo: 21.67 ± 7.42 Setting: secondary care	
Interventions	Indication: pityriasis rosea Type of macrolide: clarithromycin Route: per oral Dose per day: 250 mg (child)/500 mg (adult) x 2 Duration of treatment: 7 days Total treatment dose: 7000 mg (maximum)	
Outcomes	Adverse events stated as an outcome in trial registration/protocol/paper: no Ascertainment of adverse events: unclear Adverse event: incomplete reporting, author contacted Antimicrobial resistance: not reported Death: not reported	
Funding sources	None stated.	
Notes	Concomitant medication: unclear	

Risk of bias

Bias	Authors' judgement	Support for judgement
Random sequence generation (selection bias)	High risk	Randomisation was done by lottery method.
Allocation concealment (selection bias)	Unclear risk	Allocation not described in detail.
Blinding of participants and personnel (performance bias) All outcomes	Low risk	Identical-appearing placebo

Ahmed 2014 (Continued)

Blinding of outcome assessment (detection bias) All outcomes	Low risk	Blinding of both participant and examiner/clinicians
Incomplete outcome data (attrition bias) All outcomes	Low risk	No dropouts
Selective reporting (reporting bias)	High risk	Adverse events not stated as an outcome, unclear ascertainment and incomplete reporting of adverse events
Other bias	Low risk	None were identified.

Akhyani 2003

Methods	Design: randomised, placebo-controlled, parallel-group trial	
Participants	Number assigned: 46 children and adults (macrolide n = 23, placebo n = 23) Age in years (mean (range)): 21.5 (11 to 36) Setting: secondary care	
Interventions	Indication: pityriasis rosea Type of macrolide: erythromycin Route: per oral Dose per day: 1000 mg Duration of treatment: 7 days Total treatment dose: 7000 mg	
Outcomes	Adverse events stated as an outcome in trial registration/protocol/paper: no Ascertainment of adverse events: unclear Adverse events: incomplete reporting, however no contact details for author Antimicrobial resistance: not reported Death: not reported	
Funding sources	None reported.	
Notes	Concomitant medication: unclear	
<i>Risk of bias</i>		
Bias	Authors' judgement	Support for judgement
Random sequence generation (selection bias)	Unclear risk	Sequence generation not described.
Allocation concealment (selection bias)	Unclear risk	Allocation not described.

Akhyani 2003 (Continued)

Blinding of participants and personnel (performance bias) All outcomes	Unclear risk	Unclear if matching placebo
Blinding of outcome assessment (detection bias) All outcomes	Low risk	No outcomes reported.
Incomplete outcome data (attrition bias) All outcomes	Low risk	No dropouts
Selective reporting (reporting bias)	High risk	Adverse events not stated as an outcome, unclear ascertainment and incomplete reporting of adverse events
Other bias	Low risk	None were identified.

Albert 2011

Albert 2011		
Methods	Design: randomised, placebo-controlled, parallel-group trial	
Participants	Number assigned: 1142 adults and elderly (macrolide n = 570, placebo n = 572) Age in years (mean ± SD): macrolide: 65 ± 9, placebo: 66 ± 8 Setting: secondary care	
Interventions	Indication: prevention of an exacerbation in people with chronic obstructive pulmonary disease Type of macrolide: azithromycin Route: per oral Dose per day: 250 mg Duration of treatment: 1 year Total treatment dose: 91,250 mg	
Outcomes	Adverse events stated as an outcome in trial registration/protocol/paper: yes Adverse events ascertainment: participants asked and clinical examination/laboratory tests Adverse events: data reported Antimicrobial resistance: data reported Death: data reported	
Funding sources	Funded by the National Institutes of Health. Several authors are on pharmaceutical boards	
Notes	Concomitant medication: yes	
Risk of bias		
Bias	Authors' judgement	Support for judgement

Albert 2011 (Continued)

Random sequence generation (selection bias)	Low risk	Computer-generated randomisation
Allocation concealment (selection bias)	Low risk	Central allocation
Blinding of participants and personnel (performance bias) All outcomes	Low risk	Identical-appearing placebo
Blinding of outcome assessment (detection bias) All outcomes	Low risk	Blinding of both participant and examiner/clinician
Incomplete outcome data (attrition bias) All outcomes	Low risk	Low dropout, similar across groups
Selective reporting (reporting bias)	Low risk	Adverse events stated as an outcome in the protocol, and participants were asked about adverse events/were examined
Other bias	Low risk	None were identified.

Alger 1991

Methods	Design: randomised, placebo-controlled, 3-armed trial
Participants	Number assigned: 84 children and adults (macrolide n = 40, placebo n = 44) Age in years (mean \pm SD): macrolide: 21.7 \pm 4.2, placebo: 21.3 \pm 4.0 Setting: secondary care
Interventions	Indication: antenatal <i>Chlamydia trachomatis</i> infection Type of macrolide: erythromycin base Route: per oral Dose per day: 1332 mg Duration of treatment: 14 days Total treatment dose: 18,648 mg
Outcomes	Adverse events stated as an outcome in trial registration/protocol/paper: no Adverse events ascertainment: unclear Adverse events: data reported Antimicrobial resistance: not reported Death: not reported
Funding sources	Study supported by a grant from the Upjohn Company. Role of funding source unclear
Notes	Concomitant medication: unclear
Risk of bias	

Alger 1991 (Continued)

Bias	Authors' judgement	Support for judgement
Random sequence generation (selection bias)	Unclear risk	Sequence generation not described.
Allocation concealment (selection bias)	Unclear risk	Unclear if the placebo group was generated from another trial
Blinding of participants and personnel (performance bias) All outcomes	Unclear risk	Unclear if identical-appearing placebo
Blinding of outcome assessment (detection bias) All outcomes	Unclear risk	Unclear if participants and clinicians were blinded
Incomplete outcome data (attrition bias) All outcomes	Low risk	Low dropout
Selective reporting (reporting bias)	Low risk	Adverse events not stated as an outcome and unclear ascertainment. However, adverse events reported
Other bias	Low risk	None were identified.

Altenburg 2013

Methods	Design: randomised, placebo-controlled, parallel-group trial
Participants	Number assigned: 89 adults and elderly (macrolide n = 45, placebo n = 44) Age in years (mean \pm SD): macrolide: 59.9 \pm 12.3, placebo: 64.6 \pm 9.1 Setting: secondary care
Interventions	Indication: prevention of pulmonary exacerbations in people with non-cystic fibrosis bronchiectasis Type of macrolide: azithromycin Route: per oral Dose per day: 250 mg Duration of treatment: 12 months Total treatment dose: 91,250 mg
Outcomes	Adverse events stated as an outcome in trial registration/protocol/paper: yes Adverse events ascertainment: participant diary and clinical examination/laboratory tests Adverse events: data reported Antimicrobial resistance: data reported Death: not reported

Altenburg 2013 (Continued)

Funding sources	A research grant from the Foreest Medical School was used for paying salaries. The study was supported by an unrestricted grant from GlaxoSmithKline. Azithromycin tablets were supplied by Teva Netherlands	
Notes	Concomitant medication: yes	
Risk of bias		
Bias	Authors' judgement	Support for judgement
Random sequence generation (selection bias)	Low risk	Centralised computer-generated randomisation
Allocation concealment (selection bias)	Low risk	Numbers on the boxes matched a treatment allocation, in accordance with a computer-generated allocation sequence that was kept in a safe place in the pharmacy
Blinding of participants and personnel (performance bias) All outcomes	Low risk	Identical-appearing placebo
Blinding of outcome assessment (detection bias) All outcomes	Low risk	Blinding of both participant and examiner/clinician
Incomplete outcome data (attrition bias) All outcomes	Low risk	Low dropout, similar across groups
Selective reporting (reporting bias)	Low risk	Adverse events stated as an outcome, standardised ascertainment, adverse events reported
Other bias	Low risk	None were identified.

Altraif 2011

Methods	Design: randomised, placebo-controlled, parallel-group trial
Participants	Number assigned: 102 adults and elderly (macrolide n = 53, placebo n = 49) Age in years (mean \pm SD): macrolide: 62.3 \pm 9.8, placebo: 62.7 \pm 14.7 Setting: secondary care
Interventions	Indication: variceal bleeding in people with liver cirrhosis Type of macrolide: erythromycin lactobionate Route: intravenous Dose per day: 125 mg Duration of treatment: 1 day

Altraif 2011 (Continued)

	Total treatment dose: 125 mg	
Outcomes	Adverse events stated as an outcome in trial registration/protocol/paper: yes Adverse events ascertainment: unclear Adverse events: states that no adverse events were observed or reported Antimicrobial resistance: not reported Death: not reported	
Funding sources	None stated.	
Notes	Concomitant medication: yes	
Risk of bias		
Bias	Authors' judgement	Support for judgement
Random sequence generation (selection bias)	Low risk	Computer-generated randomisation
Allocation concealment (selection bias)	Low risk	Central allocation
Blinding of participants and personnel (performance bias) All outcomes	Low risk	Identical-appearing placebo
Blinding of outcome assessment (detection bias) All outcomes	Low risk	Blinding of both participant and endoscopist/clinician
Incomplete outcome data (attrition bias) All outcomes	Low risk	Low dropout, similar across groups
Selective reporting (reporting bias)	Unclear risk	Adverse events stated as an outcome. However, unclear ascertainment and states that no adverse events were observed
Other bias	Low risk	None were identified.

Aly 2007

Methods	Design: randomised, placebo-controlled, parallel-group trial
Participants	Number assigned: 60 children (macrolide n = 30, placebo n = 30) Age in days (median (range)): macrolide: 2.0 (2.0 to 24.0), placebo: 2.0 (2.0 to 10.0) Setting: secondary care
Interventions	Indication: feeding intolerance in preterm infants Type of macrolide: erythromycin ethylsuccinate

	Route: per oral Dose per day: 3 mg/kg Duration of treatment: the study medicine was to stop once the primary endpoint was achieved Total treatment dose: N/A	
Outcomes	Adverse events stated as an outcome in trial registration/protocol/paper: no Adverse events ascertainment: unclear Adverse events: data reported Antimicrobial resistance: not reported Death: data reported	
Funding sources	None reported.	
Notes	Concomitant medication: yes	
<i>Risk of bias</i>		
Bias	Authors' judgement	Support for judgement
Random sequence generation (selection bias)	Low risk	Block randomisation
Allocation concealment (selection bias)	Low risk	Allocation concealed by cards provided in consecutively numbered, opaque, sealed envelopes
Blinding of participants and personnel (performance bias) All outcomes	Low risk	Both active drug and placebo were mixed thoroughly into the milk feeds by designated staff not involved in the clinical management of the infants
Blinding of outcome assessment (detection bias) All outcomes	Low risk	Parents and staff blinded.
Incomplete outcome data (attrition bias) All outcomes	Low risk	Low dropout, similar across groups
Selective reporting (reporting bias)	Unclear risk	Adverse events not stated as an outcome and unclear ascertainment. Adverse events/ complications reported
Other bias	Low risk	None were identified.

Methods	Design: randomised, placebo-controlled, parallel-group trial	
Participants	Number assigned: 66 children and adults (macrolide n = 22, placebo n = 44) Age in years (mean ± SD (range)): macrolide: 34.9 ± 9.2 (18 to 57), placebo: 39.1 ± 10.7 (15 to 62) Setting: secondary care	
Interventions	Indication: chronic rhinosinusitis Type of macrolide: azithromycin Route: per oral Dose per day: 250 mg Duration of treatment: 84 days Total treatment dose: 21,000 mg	
Outcomes	Adverse events stated as an outcome in trial registration/protocol/paper: no Adverse events ascertainment: unclear Adverse events: incomplete reporting, author contacted Antimicrobial resistance: not reported Death: not reported	
Funding sources	None reported.	
Notes	Concomitant medication: yes	
<i>Risk of bias</i>		
Bias	Authors' judgement	Support for judgement
Random sequence generation (selection bias)	Unclear risk	Sequence generation not described in detail.
Allocation concealment (selection bias)	Low risk	Central allocation
Blinding of participants and personnel (performance bias) All outcomes	Unclear risk	Placebo not described.
Blinding of outcome assessment (detection bias) All outcomes	Low risk	Participants, investigators, and individuals analysing data were blinded
Incomplete outcome data (attrition bias) All outcomes	Low risk	Low dropout, similar across groups. Reasons for dropout given
Selective reporting (reporting bias)	High risk	Adverse events not stated as an outcome, unclear ascertainment, incomplete reporting of adverse events

Other bias	Unclear risk	2:1 randomisation design
------------	--------------	--------------------------

Amer 2006

Methods	Design: randomised, placebo-controlled, parallel-group trial
Participants	Number assigned: 49 children (macrolide n = 25, placebo n = 24) Age in years (mean): macrolide: 8.0, placebo: 8.4 Setting: secondary care
Interventions	Indication: pityriasis rosea Type of macrolide: azithromycin Route: per oral Dose per day: 500 mg (maximum) Duration of treatment: 5 days Total treatment dose: 2500 mg (maximum)
Outcomes	Adverse events stated as an outcome in trial registration/protocol/paper: unclear Adverse events ascertainment: participant asked Adverse events: data reported Antimicrobial resistance: not reported Death: not reported
Funding sources	Study supported by a grant from Pfizer Inc.
Notes	Concomitant medication: unclear

Risk of bias

Bias	Authors' judgement	Support for judgement
Random sequence generation (selection bias)	Unclear risk	Sequence generation not described in detail.
Allocation concealment (selection bias)	Unclear risk	Allocation not described.
Blinding of participants and personnel (performance bias) All outcomes	Low risk	Identical-appearing placebo
Blinding of outcome assessment (detection bias) All outcomes	Low risk	Blinding of both participants and clinicians
Incomplete outcome data (attrition bias) All outcomes	Low risk	No dropout

Amer 2006 (Continued)

Selective reporting (reporting bias)	Low risk	Adverse events not clearly stated as an outcome. However, standardised ascertainment of adverse events at each follow-up visit and adverse events reported
Other bias	Low risk	None were identified.

Amland 1995

Methods	Design: randomised, placebo-controlled, parallel-group trial	
Participants	Number assigned: 339 children, adults, and elderly (macrolide n = 171, placebo n = 168) Age in years mean (range): male: macrolide: 30 (7 to 85), placebo: 28 (6 to 84); female: macrolide 33 (6 to 84), placebo: 33 (7 to 82) Setting: secondary care	
Interventions	Indication: prevention of postoperative wound infections Type of macrolide: azithromycin Route: per oral Dose per day: 1000 mg (maximum) Duration of treatment: 1 day Total treatment dose: 1000 mg (maximum)	
Outcomes	Adverse events stated as an outcome in trial registration/protocol/paper: no Adverse events ascertainment: unclear Adverse events: data reported Antimicrobial resistance: not reported Death: not reported	
Funding sources	None stated. Reports that the study was supported by Pfizer, who provided the study medication	
Notes	Concomitant medication: yes	

Risk of bias

Bias	Authors' judgement	Support for judgement
Random sequence generation (selection bias)	Low risk	Randomisation was performed in blocks of 10 using a computer-generated chart
Allocation concealment (selection bias)	Low risk	Central allocation
Blinding of participants and personnel (performance bias) All outcomes	Unclear risk	Placebo not described.

Amland 1995 (Continued)

Blinding of outcome assessment (detection bias) All outcomes	Unclear risk	Unclear if participants and clinicians were blinded to treatment groups
Incomplete outcome data (attrition bias) All outcomes	Low risk	Low dropout, similar across groups
Selective reporting (reporting bias)	Unclear risk	Adverse events not stated as an outcome, unclear ascertainment. However, adverse events reported
Other bias	Low risk	None were identified.

Andere 2017

Abstract 2017

Methods	Design: randomised, placebo-controlled, parallel-group trial	
Participants	Number assigned: 40 adults (macrolide n = 20, placebo n = 20) Age in years (mean (range)): 32.2 (22 to 35) Setting: dental care	
Interventions	Indication: generalised aggressive periodontitis Type of macrolide: clarithromycin Route: per oral Dose per day: 1000 mg Duration of treatment: 3 days Total treatment dose: 3000 mg	
Outcomes	Adverse events stated as an outcome in trial registration/protocol/paper: unclear Ascertainment of adverse events: participant diary Adverse event: data reported Antimicrobial resistance: not reported Death: not reported	
Funding sources	Funded by Research Funding Agency from Sao Paulo State and National Council for Science and Technological Development	
Notes	Concomitant medication: unclear	
<i>Risk of bias</i>		
Bias	Authors' judgement	Support for judgement
Random sequence generation (selection bias)	Low risk	Computer-generated randomisation
Allocation concealment (selection bias)	Low risk	Central allocation

Andere 2017 (Continued)

Blinding of participants and personnel (performance bias) All outcomes	Low risk	Identical-appearing placebo used.
Blinding of outcome assessment (detection bias) All outcomes	Low risk	Blinding of both participant and examiner/clinicians
Incomplete outcome data (attrition bias) All outcomes	Low risk	No dropout
Selective reporting (reporting bias)	Low risk	Adverse events not stated as an outcome. However, clear ascertainment and adverse events reported
Other bias	Low risk	None were identified.

Andersen 1998

Methods	Design: randomised, placebo-controlled, 4-armed trial
Participants	Number assigned: 177 adults (macrolide (daily dose) n = 59, macrolide (weekly dose) n = 58, placebo n = 60) Age in years (range): 18 to 55 Setting: 2 villages in western Kenya
Interventions	Indication: malaria prophylaxis Type of macrolide: azithromycin Route: per oral Dose per day/week: arm 1: 250 mg/day; arm 2: 1000 mg/week Duration of treatment: 10 weeks Total treatment dose: arm 1: 17,500 mg; arm 2: 10,000 mg
Outcomes	Adverse events stated as an outcome in trial registration/protocol/paper: yes Adverse events ascertainment: participants asked + clinical examination/lab tests Adverse events: data reported. Adverse events are reported as “number of events” and not as “patients with events” Antimicrobial resistance: not reported Death: not reported
Funding sources	Kenya Medical Research Institute through the US Army Medical Material Development Activity and Pfizer Central Research. Pfizer provided the study drugs and placebo
Notes	Concomitant medication: yes Note: a 4th group of people were treated with doxycyclin.
Risk of bias	

Andersen 1998 (Continued)

Bias	Authors' judgement	Support for judgement
Random sequence generation (selection bias)	Low risk	Block randomisation
Allocation concealment (selection bias)	Unclear risk	Allocation not described.
Blinding of participants and personnel (performance bias) All outcomes	Low risk	Separate placebos were used for different treatment groups to preserve the blinding
Blinding of outcome assessment (detection bias) All outcomes	Low risk	Blinding of participants and staff
Incomplete outcome data (attrition bias) All outcomes	Low risk	Low dropout, similar across groups
Selective reporting (reporting bias)	Low risk	Adverse events stated as an outcome and were assessed by a daily symptom questionnaire. Adverse events reported
Other bias	Low risk	None were identified.

Anderson 1999

Methods	Design: randomised, placebo-controlled, parallel-group trial
Participants	Number assigned: 302 adults and elderly (macrolide n = 150, placebo n = 152) Age in years (mean \pm SD): macrolide: 64 \pm 10, placebo: 63 \pm 11 Setting: secondary care
Interventions	Indication: secondary prevention in people with coronary artery disease and seropositivity to <i>Chlamydia pneumoniae</i> Type of macrolide: azithromycin Route: per oral Dose: 500 mg/day for 3 days, then 500 mg/week for 3 months Duration of treatment: 93 days Total treatment dose: 7500 mg
Outcomes	Adverse events stated as an outcome in trial registration/protocol/paper: yes Adverse events ascertainment: unclear Adverse event: data reported Antimicrobial resistance: not reported Death: data reported
Funding sources	Study supported in part by a grant from the Deseret Foundation, LDS Hospital, Salt Lake City, Utah. Azithromycin and placebo purchased from pharmacies

Anderson 1999 (Continued)

Notes	Concomitant medication: unclear	
Risk of bias		
Bias	Authors' judgement	Support for judgement
Random sequence generation (selection bias)	Low risk	Block randomisation (alternating blocks of 4 and 6)
Allocation concealment (selection bias)	Low risk	Central allocation
Blinding of participants and personnel (performance bias) All outcomes	Low risk	Identical-appearing placebo
Blinding of outcome assessment (detection bias) All outcomes	Low risk	Blinding of participants and clinicians
Incomplete outcome data (attrition bias) All outcomes	Low risk	Low dropout, similar across groups
Selective reporting (reporting bias)	Low risk	Adverse events stated as an outcome. Unclear ascertainment, but adverse events reported
Other bias	Low risk	None were identified.

Andreumont 1981

Methods	Design: randomised, placebo-controlled, parallel-group trial
Participants	Number assigned: 48 adults (macrolide n = 24, placebo n = 24) Age in years: N/A Setting: healthy US residents travelling to Mexico to attend a professional meeting
Interventions	Indication: prevention of traveller's diarrhoea Type of macrolide: erythromycin base Route: per oral Dose per day: 1000 mg Duration of treatment: mean days of treatment 6 (range 4 to 13 days) Total treatment dose: 6000 mg (mean)
Outcomes	Adverse events stated as an outcome in trial registration/protocol/paper: no Adverse events ascertainment: unclear Adverse events: states that no adverse events were reported Antimicrobial resistance: not reported Death: not reported

Andreumont 1981 (Continued)

Funding sources	Study supported by a “contrat de recherche clinique” from Institut Gustave Roussy and a grant from Roussel-Uclaf Laboratories	
Notes	Concomitant medication: unclear Note: gastrointestinal symptoms were reported as the primary outcome in this study and not reported/regarded as an adverse event	
<i>Risk of bias</i>		
Bias	Authors’ judgement	Support for judgement
Random sequence generation (selection bias)	Low risk	Computer-generated randomisation
Allocation concealment (selection bias)	Unclear risk	Allocation not described.
Blinding of participants and personnel (performance bias) All outcomes	Low risk	Identical-appearing placebo
Blinding of outcome assessment (detection bias) All outcomes	Low risk	Blinding of participants and clinicians
Incomplete outcome data (attrition bias) All outcomes	Low risk	No dropout
Selective reporting (reporting bias)	Unclear risk	Adverse events not stated as an outcome and unclear ascertainment. However, states that no adverse events were reported
Other bias	Low risk	None were identified.

Anthony 2014

Methods	Design: randomised, placebo-controlled, parallel-group trial
Participants	Number assigned: 78 adults and elderly (macrolide n = 39, placebo n = 39) Age in years (mean ± SD): azithromycin: 65.94 ± 11.77, placebo: 59.75 ± 15.03 Setting: secondary care
Interventions	Indication: bronchiectasis Type of macrolide: azithromycin Route: per oral Dose: 1000 mg/week Duration of treatment: 12 weeks Total treatment dose: 12,000 mg

Anthony 2014 (Continued)

Outcomes	Adverse events stated as an outcome in trial registration/protocol/paper: unclear Adverse events ascertainment: participants asked + clinical examination/lab tests Adverse events: data reported Antimicrobial resistance: not reported Death: data reported	
Funding sources	Study supported by a grant approved by the Ministry of Health of Malaysia. Study medication was manufactured and provided by Pfizer Inc	
Notes	Concomitant medication: unclear	
<i>Risk of bias</i>		
Bias	Authors' judgement	Support for judgement
Random sequence generation (selection bias)	Low risk	Computer-generated randomisation
Allocation concealment (selection bias)	Low risk	Central allocation
Blinding of participants and personnel (performance bias) All outcomes	Low risk	Identical-appearing placebo
Blinding of outcome assessment (detection bias) All outcomes	Low risk	Blinding of participants and clinicians
Incomplete outcome data (attrition bias) All outcomes	Low risk	Low dropout in both groups
Selective reporting (reporting bias)	Low risk	Adverse events not clearly stated as an outcome. However, standardised ascertainment at each follow-up visit and adverse events reported
Other bias	Low risk	None were identified.

Avci 2013

Methods	Design: randomised, placebo-controlled, parallel-group trial
Participants	Number assigned: 60 adults and elderly (macrolide n = 30, placebo n = 30) Age in years (mean age \pm SD (range)): 50.68 \pm 12.92 (18 to 78) Setting: secondary care

Interventions	Indication: erythrasma Type of macrolide: erythromycin Route: per oral Dose per day: 1000 mg Duration of treatment: 14 days Total treatment dose: 14,000 mg	
Outcomes	Adverse events stated as an outcome in trial registration/protocol/paper: unclear Adverse events ascertainment: participants asked Adverse events: data reported Antimicrobial resistance: not reported Death: not reported	
Funding sources	None reported. Authors thank supplying companies.	
Notes	Concomitant medication: no	
<i>Risk of bias</i>		
Bias	Authors' judgement	Support for judgement
Random sequence generation (selection bias)	Unclear risk	Sequence generation not described in detail.
Allocation concealment (selection bias)	Unclear risk	Allocation not described.
Blinding of participants and personnel (performance bias) All outcomes	Unclear risk	Unclear if identical-appearing placebo
Blinding of outcome assessment (detection bias) All outcomes	Unclear risk	Unclear if participants and clinicians were blinded
Incomplete outcome data (attrition bias) All outcomes	Low risk	No dropout
Selective reporting (reporting bias)	Low risk	Adverse events not clearly stated as an outcome. However, standardised ascertainment of adverse events at each follow-up visit and adverse events reported
Other bias	Low risk	None were identified.

Methods	Design: randomised, placebo-controlled, parallel-group trial
Participants	Number assigned: 607 children (macrolide n = 307, placebo n = 300) Age in months (mean ± SD): 41.5 ± 16.5 Setting: 9 US academic medical centres in the National Heart, Lung, and Blood Institute's AsthmaNet network
Interventions	Indication: recurrent severe lower respiratory tract illness Type of macrolide: azithromycin Route: per oral Dose per day: 12 mg/kg Duration of treatment: 5 days (per treatment course) Total treatment dose: N/A
Outcomes	Adverse events stated as an outcome in trial registration/protocol/paper: yes Adverse events ascertainment: spontaneously reporting + clinical examination Adverse events: data reported Antimicrobial resistance: data reported Death: not reported
Funding sources	Study supported by the National Heart, Lung, and Blood Institute as part of AsthmaNet. Several authors have received personal fees and grants from various pharmaceutical companies
Notes	Concomitant medication: yes Note: during the 78-week follow-up included children could use the study treatment during a maximum of 4 treated respiratory tract infection episodes

Risk of bias

Bias	Authors' judgement	Support for judgement
Random sequence generation (selection bias)	Low risk	Central computer-generated randomisation
Allocation concealment (selection bias)	Low risk	Central allocation
Blinding of participants and personnel (performance bias) All outcomes	Low risk	Identical-appearing placebo
Blinding of outcome assessment (detection bias) All outcomes	Low risk	Placebo-controlled, double-blind trial
Incomplete outcome data (attrition bias) All outcomes	Unclear risk	17% and 18% withdrew for reasons other than "early termination" or were lost to follow-up, respectively. Reasons not given

Bacharier 2015 (Continued)

Selective reporting (reporting bias)	Low risk	Adverse events stated as an outcome, standardised ascertainment, and adverse events reported
Other bias	Low risk	None were identified.

Bajaj 2012

Methods	Design: randomised, placebo-controlled, parallel-group trial	
Participants	Number assigned: 63 adults (macrolide n = 32, placebo n = 31) Age in years (range): 30 to 50 Setting: dental care	
Interventions	Indication: chronic periodontitis in people with type 2 diabetes mellitus Type of macrolide: clarithromycin Route: topical Dose per day: 0.5% gel once Duration of treatment: 1 day Total treatment dose: N/A	
Outcomes	Adverse events stated as an outcome in trial registration/protocol/paper: no Adverse events ascertainment: unclear Adverse events: states that no adverse events were observed or reported Antimicrobial resistance: not reported Death: not reported	
Funding sources	None stated. Authors thank Micro Labs, India, and Purac Biomaterials, the Netherlands, for providing active drug and placebo	
Notes	Concomitant medication: unclear	

Risk of bias

Bias	Authors' judgement	Support for judgement
Random sequence generation (selection bias)	Low risk	Computer-generated randomisation
Allocation concealment (selection bias)	Unclear risk	Allocation not described in detail.
Blinding of participants and personnel (performance bias) All outcomes	Low risk	Placebo gel used.
Blinding of outcome assessment (detection bias) All outcomes	Low risk	Blinding of both the participant and the clinician, who provided treatment

Bajaj 2012 (Continued)

Incomplete outcome data (attrition bias) All outcomes	Low risk	Low dropout, similar across groups
Selective reporting (reporting bias)	Unclear risk	Adverse events not stated as an outcome, unclear ascertainment. Authors state that no adverse events were reported
Other bias	Low risk	None were identified.

Bala 2008

Methods	Design: randomised, placebo-controlled, parallel-group trial	
Participants	Number assigned: 40 adults (macrolide n = 20, placebo n = 20) Age in years (mean ± SD): macrolide: 28 ± 10.2, placebo: 35 ± 10.4 Setting: secondary care	
Interventions	Indication: gastric fluid pH and volume during surgery Type of macrolide: erythromycin Route: per oral Dose per day: 250 mg Duration of treatment: 1 day Total treatment dose: 250 mg	
Outcomes	Adverse events stated as an outcome in trial registration/protocol/paper: no Adverse events ascertainment: unclear Adverse events: authors state that “no adverse effects could be attributed to the test drugs” Antimicrobial resistance: not reported Death: not reported	
Funding sources	Institutional funding	
Notes	Concomitant medication: yes	

Risk of bias

Bias	Authors' judgement	Support for judgement
Random sequence generation (selection bias)	Low risk	Central randomisation
Allocation concealment (selection bias)	Low risk	Allocation by statistician off-site
Blinding of participants and personnel (performance bias) All outcomes	Low risk	Identical-appearing placebo

Bala 2008 (Continued)

Blinding of outcome assessment (detection bias) All outcomes	Low risk	Blinding of both participant and clinicians
Incomplete outcome data (attrition bias) All outcomes	Low risk	No dropout
Selective reporting (reporting bias)	Unclear risk	Adverse events not stated as an outcome and unclear ascertainment. Authors report that no adverse events were observed
Other bias	Low risk	None were identified.

Ballard 2011

Samad 2014

Methods	Design: randomised, placebo-controlled, parallel-group trial	
Participants	Number assigned: 220 children (macrolide n = 111, placebo n = 109) Age in weeks (mean ± SD): macrolide: 25.7 ± 1.5, placebo: 26 ± 1.6 Setting: secondary care	
Interventions	Indication: prevention of bronchopulmonary dysplasia in preterm infants Type of macrolide: azithromycin Route: intravenous (study drugs were initially administered intravenously, but switched to enteral route once the infant reached full enteral feeds) Dose per day: 10 mg/kg for 7 days, followed by 5 mg/kg for 5 weeks Duration of treatment: 42 days Total treatment dose: N/A	
Outcomes	Adverse events stated as an outcome in trial registration/protocol/paper: unclear Adverse events ascertainment: clinical examination Adverse events: data reported Antimicrobial resistance: not reported Death: data reported	
Funding sources	None reported.	
Notes	Concomitant medication: yes	
Risk of bias		
Bias	Authors' judgement	Support for judgement
Random sequence generation (selection bias)	Low risk	Block randomisation
Allocation concealment (selection bias)	Low risk	Central allocation

Ballard 2011 (Continued)

Blinding of participants and personnel (performance bias) All outcomes	Low risk	Identical-appearing placebo
Blinding of outcome assessment (detection bias) All outcomes	Low risk	Blinding of caretakers and staff
Incomplete outcome data (attrition bias) All outcomes	Low risk	Low dropout, reasons given
Selective reporting (reporting bias)	Unclear risk	Adverse events not clearly stated as an outcome. Audiometry and lab tests performed, however not complete reporting of adverse events
Other bias	Low risk	None were identified.

Banerjee 2004

Methods	Design: randomised, placebo-controlled, parallel-group trial	
Participants	Number assigned: 67 adults and elderly (macrolide n = 31, placebo n = 36) Age in years (mean ± SE): macrolide: 65.1 ± 1.4, placebo: 68.1 ± 1.2 Setting: secondary care	
Interventions	Indication: chronic obstructive pulmonary disease Type of macrolide: clarithromycin Route: per oral Dose per day: 500 mg Duration of treatment: 90 days Total treatment dose: 45,000 mg	
Outcomes	Adverse events stated as an outcome in trial registration/protocol/paper: unclear Adverse events ascertainment: participants asked + sputum Adverse events: incomplete reporting, author contacted Antimicrobial resistance: not reported Death: not reported	
Funding sources	Funded by a research grant from Abbott Laboratories Ltd, Maidenhead, UK	
Notes	Concomitant medication: yes	
<i>Risk of bias</i>		
Bias	Authors' judgement	Support for judgement

Banerjee 2004 (Continued)

Random sequence generation (selection bias)	Low risk	Block randomisation
Allocation concealment (selection bias)	Low risk	Central allocation
Blinding of participants and personnel (performance bias) All outcomes	Low risk	Identical-appearing placebo
Blinding of outcome assessment (detection bias) All outcomes	Low risk	Blinding of participants and clinicians
Incomplete outcome data (attrition bias) All outcomes	Low risk	Low dropout, similar across groups
Selective reporting (reporting bias)	Unclear risk	Adverse events not clearly stated as an outcome. Participants were contacted and asked about adverse events regularly, however no reporting of adverse events in published paper
Other bias	Low risk	None were identified.

Barkhordar 2018

Methods	Design: randomised, placebo-controlled, parallel-group trial
Participants	Number assigned: 96 adults (macrolide n = 48, placebo n = 48) Age in years (mean \pm SD (range)): macrolide: 35.5 \pm 12.0 (16 to 62), placebo: 36.1 \pm 11.5 (18 to 62) Setting: secondary care
Interventions	Indication: prevention of graft versus host disease in people with acute leukaemia Type of macrolide: azithromycin Route: per oral Dose per day: 500 mg Duration of treatment: 18 days Total treatment dose: 9000 mg
Outcomes	Adverse events stated as an outcome in trial registration/protocol/paper: no (mortality stated as outcome) Ascertainment of adverse events: unclear Adverse event: not reported. States that "the medication was well tolerated by all patients" Antimicrobial resistance: not reported Death: data reported
Funding sources	None reported.

Barkhordar 2018 (Continued)

Notes	Concomitant medication: yes	
<i>Risk of bias</i>		
Bias	Authors' judgement	Support for judgement
Random sequence generation (selection bias)	Unclear risk	Sequence generation not described in detail.
Allocation concealment (selection bias)	Unclear risk	Allocation not described.
Blinding of participants and personnel (performance bias) All outcomes	Low risk	Identical-appearing placebo
Blinding of outcome assessment (detection bias) All outcomes	Low risk	Blinding of participants, nursing staff, outcome assessor, and attending physician
Incomplete outcome data (attrition bias) All outcomes	Low risk	Low dropout, similar across groups, reasons given
Selective reporting (reporting bias)	High risk	Adverse events not stated as an outcome, unclear ascertainment and incomplete reporting of adverse events
Other bias	Low risk	None were identified.

Beigelman 2015

Methods	Design: randomised, placebo-controlled, parallel-group trial
Participants	Number assigned: 40 children (macrolide n = 20, placebo n = 20) Age in years (mean ± SD): 3.8 ± 2.9 Setting: secondary care
Interventions	Indication: respiratory syncytial virus bronchiolitis Type of macrolide: azithromycin Route: per oral Dose per day: 10 mg/kg once daily for 7 days, followed by 5 mg/kg once daily for an additional 7 days Duration of treatment: 14 days Total treatment dose: N/A
Outcomes	Adverse events stated as an outcome in trial registration/protocol/paper: yes Adverse events ascertainment: contacting participants' families 3 times a week during the treatment period Adverse events: data reported

Beigelman 2015 (Continued)

	Antimicrobial resistance: not reported Death: not reported	
Funding sources	Study supported by Washington University Institute of Clinical and Translational Sciences grant from the National Center for Advancing Translational Sciences and the Children's Discovery Institute of Washington University and St Louis Children's Hospital. Supported in part by CTSA grant and Siteman Comprehensive Cancer Center and NCI Cancer Center support grant	
Notes	Concomitant medication: yes	
<i>Risk of bias</i>		
Bias	Authors' judgement	Support for judgement
Random sequence generation (selection bias)	Low risk	Computer-generated randomisation
Allocation concealment (selection bias)	Low risk	Central allocation
Blinding of participants and personnel (performance bias) All outcomes	Low risk	Identical-appearing placebo
Blinding of outcome assessment (detection bias) All outcomes	Low risk	Blinding of all participants, their families, investigators, and study staff
Incomplete outcome data (attrition bias) All outcomes	Low risk	1 child lost to follow-up
Selective reporting (reporting bias)	Low risk	Adverse events stated as an outcome, standardised ascertainment and adverse events reported
Other bias	Low risk	None were identified.

Berg 2005

Methods	Design: randomised, placebo-controlled, parallel-group trial
Participants	Number assigned: 473 adults and elderly (macrolide n = 238, placebo n = 235) Age in years (mean \pm SD): macrolide: 64.9 \pm 8.7, placebo: 63.8 \pm 10.8 Setting: secondary care
Interventions	Indication: coronary artery disease Type of macrolide: clarithromycin Route: per oral

Berg 2005 (Continued)

	Dose per day: 500 mg Duration of treatment: 16 days (mean) Total treatment dose: 8000 mg	
Outcomes	Adverse events stated as an outcome in trial registration/protocol/paper: no Adverse events ascertainment: unclear Adverse events: not reported Antimicrobial resistance: data reported Death: data reported	
Funding sources	Unrestricted grant from Abbott Pharmaceuticals	
Notes	Concomitant medication: yes	
<i>Risk of bias</i>		
Bias	Authors' judgement	Support for judgement
Random sequence generation (selection bias)	Low risk	Computer-generated randomisation
Allocation concealment (selection bias)	Unclear risk	Allocation not described in detail.
Blinding of participants and personnel (performance bias) All outcomes	Low risk	Identical-appearing placebo
Blinding of outcome assessment (detection bias) All outcomes	Low risk	Blinding of participants and research physician
Incomplete outcome data (attrition bias) All outcomes	Low risk	Low dropout
Selective reporting (reporting bias)	High risk	Adverse events not stated as an outcome, unclear ascertainment and no reporting of adverse events
Other bias	Low risk	None were identified.

Bergeron 2017

Methods	Design: randomised, placebo-controlled, parallel-group trial
Participants	Number assigned: 480 adults and elderly (macrolide n = 243, placebo n = 237, excluded n = 15) Age in years: median (IQR): macrolide: 57.5 (45.0 to 63.6), placebo: 55.6 (40.3 to 63.2)

	Setting: secondary care	
Interventions	Indication: improvement of airflow decline-free survival after allogenic haematopoietic stem cell transplant Type of macrolide: azithromycin Route: per oral Dose: 250 mg 3 times per week Duration of treatment: 730 days Total treatment dose: 78,000 mg	
Outcomes	Adverse events stated as an outcome in trial registration/protocol/paper: yes Ascertainment of adverse events: participants asked + clinical examination Adverse event: data reported. Adverse events are reported as “number of events” and not as “patients with events” Antimicrobial resistance: not reported Death: data reported	
Funding sources	Supported by the French Ministry of Health, SFGM-TC Capucine association, and SOS Oxygene	
Notes	Concomitant medication: unclear	
<i>Risk of bias</i>		
Bias	Authors’ judgement	Support for judgement
Random sequence generation (selection bias)	Low risk	Central computer-generated randomisation
Allocation concealment (selection bias)	Low risk	Central allocation
Blinding of participants and personnel (performance bias) All outcomes	Low risk	Identical-appearing placebo
Blinding of outcome assessment (detection bias) All outcomes	Low risk	Blinding of participants and clinicians
Incomplete outcome data (attrition bias) All outcomes	Low risk	Adverse events reported for all allocated participants (safety population)
Selective reporting (reporting bias)	Unclear risk	Adverse events stated as an outcome, clear ascertainment. However, only serious adverse events are reported on
Other bias	Low risk	None were identified.

Berkhof 2013

Methods	Design: randomised, placebo-controlled, parallel-group trial	
Participants	Number assigned: 84 adults and elderly (macrolide n = 42, placebo n = 42) Age in years (mean ± SD): macrolide: 67 ± 9, placebo: 68 ± 10 Setting: secondary care	
Interventions	Indication: chronic obstructive pulmonary disease Type of macrolide: azithromycin Route: per oral Dose: 750 mg/week Duration of treatment: 12 weeks Total treatment dose: 9000 mg	
Outcomes	Adverse events stated as an outcome in trial registration/protocol/paper: yes Adverse events ascertainment: participant asked + lab tests Adverse events: data reported Antimicrobial resistance: data reported Death: not reported	
Funding sources	None stated. However, the authors thank Stichting Astma Bestrijding for financial support and Teva Pharma for providing the azithromycin tablets	
Notes	Concomitant medication: yes	
<i>Risk of bias</i>		
Bias	Authors' judgement	Support for judgement
Random sequence generation (selection bias)	Low risk	Computer-generated block randomisation
Allocation concealment (selection bias)	Low risk	Central allocation
Blinding of participants and personnel (performance bias) All outcomes	Low risk	Identical-appearing placebo
Blinding of outcome assessment (detection bias) All outcomes	Low risk	Blinding of investigators, research nurses, and participants
Incomplete outcome data (attrition bias) All outcomes	Low risk	Low dropout. Higher dropout in azithromycin group because of adverse events, however they are reported
Selective reporting (reporting bias)	Low risk	Adverse events stated as an outcome, standardised ascertainment and adverse events reported

Other bias	Low risk	None were identified.
------------	----------	-----------------------

Berne 2002

Methods	Design: randomised, placebo-controlled, parallel-group trial
Participants	Number assigned: 68 adults (macrolide n = 32, placebo n = 36) Age in years (mean): macrolide: 40.0, placebo: 34.1 Setting: secondary care
Interventions	Indication: gastric emptying in critically trauma participants Type of macrolide: erythromycin lactobionate Route: intravenous Dose per day: 1000 mg Duration of treatment: 2 days Total treatment dose: 2000 mg (maximum)
Outcomes	Adverse events stated as an outcome in trial registration/protocol/paper: no Adverse events ascertainment: unclear Adverse events: incomplete reporting, however no contact details for author Antimicrobial resistance: not reported. Report on 1 participant developing a penicillin-resistant <i>Streptococcus pneumoniae</i> pneumonia Death: data reported
Funding sources	None reported.
Notes	Concomitant medication: yes

Risk of bias

Bias	Authors' judgement	Support for judgement
Random sequence generation (selection bias)	Unclear risk	Sequence generation not described in detail.
Allocation concealment (selection bias)	Unclear risk	Allocation not described.
Blinding of participants and personnel (performance bias) All outcomes	Low risk	Identical-appearing placebo
Blinding of outcome assessment (detection bias) All outcomes	Low risk	Blinding of staff and participants
Incomplete outcome data (attrition bias) All outcomes	Low risk	No dropout

Berne 2002 (Continued)

Selective reporting (reporting bias)	High risk	Adverse events not stated as an outcome, unclear ascertainment and incomplete reporting of adverse events
Other bias	Low risk	None were identified.

Black 2001

Methods	Design: randomised, placebo-controlled, parallel-group trial	
Participants	Number assigned: 232 adults (macrolide n = 105, placebo n = 114, excluded n = 13) Age in years (mean ± SD): macrolide: 40 ± 11.6, placebo: 42 ± 11.9 Setting: secondary care	
Interventions	Indication: asthma participants infected with <i>Chlamydia pneumoniae</i> Type of macrolide: roxithromycin Route: per oral Dose per day: 300 mg Duration of treatment: 42 days Total treatment dose: 12,600 mg	
Outcomes	Adverse events stated as an outcome in trial registration/protocol/paper: no Adverse events ascertainment: unclear Adverse events: data reported Antimicrobial resistance: not reported Death: not reported	
Funding sources	Study supported by Aventis Pharma.	
Notes	Concomitant medication: yes	
<i>Risk of bias</i>		
Bias	Authors' judgement	Support for judgement
Random sequence generation (selection bias)	Unclear risk	Sequence generation not described in detail.
Allocation concealment (selection bias)	Unclear risk	Allocation not described.
Blinding of participants and personnel (performance bias) All outcomes	Low risk	Identical-appearing placebo
Blinding of outcome assessment (detection bias) All outcomes	Low risk	Blinding of both participant and examiner/clinician

Black 2001 (Continued)

Incomplete outcome data (attrition bias) All outcomes	Low risk	Low dropout
Selective reporting (reporting bias)	Unclear risk	Adverse events not stated as an outcome and unclear ascertainment. Adverse events reported
Other bias	Low risk	None were identified.

Bonacini 1993

Methods	Design: randomised, placebo-controlled, parallel-group trial	
Participants	Number assigned: 80 adults and elderly (macrolide n = 41, placebo n = 36, excluded n = 3) Age in years (median (range)): macrolide: 42 (18 to 80), placebo: 40 (18 to 81) Setting: secondary care	
Interventions	Indication: postoperative ileus Type of macrolide: erythromycin lactobionate Route: intravenous Dose per day: 750 mg Duration of treatment: 3 days Total treatment dose: 2250 mg	
Outcomes	Adverse events stated as an outcome in trial registration/protocol/paper: no Adverse events ascertainment: unclear Adverse events: data reported Antimicrobial resistance: not reported Death: not reported	
Funding sources	None reported.	
Notes	Concomitant medication: yes	

Risk of bias

Bias	Authors' judgement	Support for judgement
Random sequence generation (selection bias)	Unclear risk	Sequence generation not described in detail.
Allocation concealment (selection bias)	Low risk	Central allocation
Blinding of participants and personnel (performance bias) All outcomes	Low risk	Identical-appearing placebo

Bonacini 1993 (Continued)

Blinding of outcome assessment (detection bias) All outcomes	Low risk	Participants and clinicians blinded.
Incomplete outcome data (attrition bias) All outcomes	Low risk	Low dropout. However, 3 assigned participants (4%) were excluded from analysis based on unclear reasons
Selective reporting (reporting bias)	Unclear risk	Adverse events not stated as an outcome and unclear ascertainment. Adverse events reported
Other bias	Low risk	None were identified.

Botero 2013

Methods	Design: randomised, placebo-controlled, parallel-group trial	
Participants	Number assigned: 70 adults and elderly (macrolide n = 33, placebo n = 37) Age in years (mean ± SD): macrolide: 55.9 ± 12.6, placebo: 58.2 ± 11.1 Setting: dental care	
Interventions	Indication: periodontitis in people with diabetes mellitus Type of macrolide: azithromycin Route: per oral Dose per day: 500 mg Duration of treatment: 3 days Total treatment dose: 1500 mg	
Outcomes	Adverse events stated as an outcome in trial registration/protocol/paper: unclear Adverse events ascertainment: spontaneously reporting (participants were instructed to report any side effects) Adverse events: data reported Antimicrobial resistance: not reported Death: not reported	
Funding sources	Partially supported by a grant from Colgate-Palmolive and the Universidad de Antioquia. Authors thank supplying companies	
Notes	Concomitant medication: yes	

Risk of bias

Bias	Authors' judgement	Support for judgement
Random sequence generation (selection bias)	Low risk	Computer-generated randomisation

Botero 2013 (Continued)

Allocation concealment (selection bias)	Low risk	Opaque, sealed, and coded envelopes used for allocation.
Blinding of participants and personnel (performance bias) All outcomes	Low risk	Identical-appearing placebo
Blinding of outcome assessment (detection bias) All outcomes	Low risk	Blinding of participants and clinicians
Incomplete outcome data (attrition bias) All outcomes	Low risk	Low dropout, similar across groups
Selective reporting (reporting bias)	Low risk	Adverse events not clearly stated as an outcome. However, standardised ascertainment and adverse events reported
Other bias	Low risk	None were identified.

Branden 2004

Methods	Design: randomised, placebo-controlled, parallel-group trial
Participants	Number assigned: 103 adults and elderly (macrolide n = 51, placebo n = 52) Age in years (mean \pm SD): macrolide: 61.1 \pm 10.5, placebo: 59.8 \pm 13.4 Setting: secondary care
Interventions	Indication: chronic <i>Chlamydia pneumoniae</i> -infected participants with longstanding airway and/or pharyngeal symptoms Type of macrolide: azithromycin Route: per oral Dose per day: 500 mg Duration of treatment: 15 days in total (5 days treatment, repeated 3 times with 23-day intervals) Total treatment dose: 7500 mg
Outcomes	Adverse events stated as an outcome in trial registration/protocol/paper: unclear Adverse events ascertainment: participants asked + lab tests Reporting of adverse events: yes Antimicrobial resistance: not reported Death: not reported
Funding sources	Study supported by Karolinska Institutet, Stockholm, Sweden and the Swedish Heart and Lung Foundation. Pfizer AB, Sweden supplied the study medication
Notes	Concomitant medication: yes

<i>Risk of bias</i>		
Bias	Authors' judgement	Support for judgement
Random sequence generation (selection bias)	Low risk	Block randomisation
Allocation concealment (selection bias)	Low risk	Central allocation
Blinding of participants and personnel (performance bias) All outcomes	Low risk	Identical-appearing placebo
Blinding of outcome assessment (detection bias) All outcomes	Low risk	Blinding of participants and clinicians
Incomplete outcome data (attrition bias) All outcomes	Low risk	Low dropout. Adverse events leading to discontinuation reported
Selective reporting (reporting bias)	Low risk	Adverse events not clearly stated as an outcome, standardised ascertainment of adverse events at follow-up visits. Adverse events clearly presented in a table
Other bias	Low risk	None were identified.

Brickfield 1986

Methods	Design: randomised, placebo-controlled, parallel-group trial
Participants	Number assigned: 52 adults (macrolide n = 27, placebo n = 25) Age in years (mean): macrolide: 32.0, placebo: 32.5 Setting: primary care
Interventions	Indication: acute bronchitis Type of macrolide: erythromycin base Route: per oral Dose per day: 999 mg Duration of treatment: 7 days Total treatment dose: 6993 mg
Outcomes	Adverse events stated as an outcome in trial registration/protocol/paper: no Adverse events ascertainment: unclear Adverse events: incomplete reporting. However, no contact details for author Antimicrobial resistance: not reported Death: not reported

Brickfield 1986 (Continued)

Funding sources	Study supported by a grant from the American Academy of Family Physicians. Authors acknowledge supplying companies	
Notes	Concomitant medication: unclear	
<i>Risk of bias</i>		
Bias	Authors' judgement	Support for judgement
Random sequence generation (selection bias)	Low risk	Independent company generated numbered, sealed bottles containing tablets of placebo or erythromycin
Allocation concealment (selection bias)	Low risk	Participants received a numbered, sealed bottle with tablets
Blinding of participants and personnel (performance bias) All outcomes	Unclear risk	Placebo not described.
Blinding of outcome assessment (detection bias) All outcomes	Unclear risk	Unclear if participants and clinicians were blinded
Incomplete outcome data (attrition bias) All outcomes	Low risk	1 participant withdrew from each group, no reasons given.
Selective reporting (reporting bias)	High risk	Adverse events not stated as an outcome, unclear ascertainment and incomplete reporting of adverse events
Other bias	Low risk	None were identified.

Brill 2015

Methods	Design: randomised, placebo-controlled, parallel-group trial
Participants	Number assigned: 49 adults and elderly (macrolide n = 25, placebo n = 24) Age in years (mean ± SD): macrolide: 67.9 ± 8.6, placebo: 68.7 ± 9.8 Setting: participants were recruited from both primary and secondary care
Interventions	Indication: chronic obstructive pulmonary disease Type of macrolide: azithromycin Route: per oral Dose: 250 mg 3 times a week Duration of treatment: 13 weeks Total treatment dose: 9750 mg

Outcomes	Adverse events stated as an outcome in trial registration/protocol/paper: yes Adverse events ascertainment: participant asked + swabs Adverse events: incomplete reporting, author contacted Antimicrobial resistance: incomplete reporting, author contacted Death: not reported	
Funding sources	Study supported by the National Institute for Health Research (NIHR) under the Programme Grants for Applied Research programme and the NIHR Royal Brompton Respiratory Biomedical Research Unit. Many of the authors have received honoraria, consulting, and board membership fees from pharmaceutical companies. Authors state that the study presents independent research	
Notes	Concomitant medication: yes	
<i>Risk of bias</i>		
Bias	Authors' judgement	Support for judgement
Random sequence generation (selection bias)	Low risk	Computer-generated randomisation
Allocation concealment (selection bias)	Unclear risk	Allocation not described.
Blinding of participants and personnel (performance bias) All outcomes	High risk	Azithromycin was taken 3 times per week, while placebo was given as 1 tablet per day
Blinding of outcome assessment (detection bias) All outcomes	Low risk	Outcome assessors probably not blinded. However, only report on AMR data, which is an objective outcome and not influenced by blinding
Incomplete outcome data (attrition bias) All outcomes	Low risk	Low dropout, reasons given
Selective reporting (reporting bias)	High risk	Adverse events stated as an outcome and standardised ascertainment. However, incomplete reporting of adverse events including data on antimicrobial resistance
Other bias	Low risk	None were identified.

Methods	Design: randomised, placebo-controlled, parallel-group trial	
Participants	Number assigned: 109 adults and elderly (macrolide n = 55, placebo n = 54) Age in years median (range): macrolide: 53 (19 to 76), placebo: 53 (20 to 74) Setting: secondary care	
Interventions	Indication: severe asthma Type of macrolide: azithromycin Route: per oral Dose: 250 mg per day for 5 days, then 250 mg 3 times/week for 25 weeks Duration of treatment: 26 weeks Total treatment dose: 20,000 mg	
Outcomes	Adverse events stated as an outcome in trial registration/protocol/paper: yes Adverse events ascertainment: unclear Adverse events: data reported. Adverse events are reported as “number of events” and not as “patients with events” Antimicrobial resistance: data reported Death: not reported	
Funding sources	The study was funded by the Agency for Innovation by Science and Technology, Flanders, Belgium	
Notes	Concomitant medication: yes	
<i>Risk of bias</i>		
Bias	Authors’ judgement	Support for judgement
Random sequence generation (selection bias)	Low risk	Used a central, web-based tool
Allocation concealment (selection bias)	Low risk	Central allocation
Blinding of participants and personnel (performance bias) All outcomes	Low risk	Placebo not described in detail. However, both active treatment and placebo were formulated at the same pharmacy
Blinding of outcome assessment (detection bias) All outcomes	Low risk	Double-blinded trial and presumably matching placebo used
Incomplete outcome data (attrition bias) All outcomes	Low risk	Low dropout. Adverse events resulting in discontinuation are reported
Selective reporting (reporting bias)	Low risk	Adverse events stated as an outcome, unclear ascertainment. Adverse events reported

Other bias	Low risk	None were identified.
------------	----------	-----------------------

Bystedt 1980

Methods	Design: randomised, placebo-controlled, 7-armed trial
Participants	Number assigned: 40 children, adults, and elderly (macrolide n = 20, placebo n = 20) Age in years (mean (range)): 29 (17 to 79) Setting: secondary care
Interventions	Indication: impacted mandibular 3rd molars Type of macrolide: erythromycin stearate Route: per oral Dose per day: 500 mg at day 1, then 250 mg x 4 for 7 days Duration of treatment: 8 days Total treatment dose: 7500 mg
Outcomes	Adverse events stated as an outcome in trial registration/protocol/paper: unclear Adverse events ascertainment: participants asked Adverse events: incomplete reporting. However, no contact details for author Antimicrobial resistance: not reported Death: not reported
Funding sources	None reported.
Notes	Concomitant medication: yes

Risk of bias

Bias	Authors' judgement	Support for judgement
Random sequence generation (selection bias)	Unclear risk	Unclear sequence generation
Allocation concealment (selection bias)	Unclear risk	Allocation not described.
Blinding of participants and personnel (performance bias) All outcomes	Unclear risk	Unclear if identical-appearing placebo
Blinding of outcome assessment (detection bias) All outcomes	Unclear risk	Unclear if participants and staff were blinded
Incomplete outcome data (attrition bias) All outcomes	Unclear risk	Dropouts not reported.

Bystedt 1980 (Continued)

Selective reporting (reporting bias)	High risk	Adverse events not clearly stated as an outcome, standardised ascertainment, adverse events not reported
Other bias	Low risk	None were identified.

Cameron 2013

Methods	Design: randomised, placebo-controlled, parallel-group trial	
Participants	Number assigned: 77 adults (macrolide n = 39, placebo n = 38) Age in years (mean \pm SD): macrolide: 46.4 \pm 8.8, placebo: 42.8 \pm 9.4 Setting: unclear	
Interventions	Indication: smokers with chronic asthma Type of macrolide: azithromycin Route: per oral Dose per day: 250 mg Duration of treatment: 84 days Total treatment dose: 21,000 mg	
Outcomes	Adverse events stated as an outcome in trial registration/protocol/paper: no Adverse events ascertainment: unclear Adverse events: incomplete reporting, author contacted Antimicrobial resistance: not reported Death: not reported	
Funding sources	Study funded by the Medical Research Council UK and supported financially by NHS Research Scotland (NRS), through the Scottish Primary Care Research Network Authors purchased study medication with an educational grant from AstraZeneca. Some authors were on advisory boards, received consultancy fee or grants for institutions from pharmaceutical companies	
Notes	Concomitant medication: yes	

Risk of bias

Bias	Authors' judgement	Support for judgement
Random sequence generation (selection bias)	Unclear risk	Sequence generation not described.
Allocation concealment (selection bias)	Unclear risk	Allocation not described.
Blinding of participants and personnel (performance bias) All outcomes	Unclear risk	Unclear if identical-appearing placebo

Cameron 2013 (Continued)

Blinding of outcome assessment (detection bias) All outcomes	Unclear risk	Unclear if participants and clinicians were blinded
Incomplete outcome data (attrition bias) All outcomes	Low risk	Low dropout
Selective reporting (reporting bias)	High risk	Adverse events not stated as an outcome, unclear ascertainment, and incomplete reporting of adverse events. However, information on adverse events was clearly presented upon contacting authors
Other bias	Low risk	None were identified.

Carbonell 2006

Methods	Design: randomised, placebo-controlled, parallel-group trial	
Participants	Number assigned: 100 adults and elderly (macrolide n = 50, placebo n = 50) Age in years (mean ± SD): macrolide: 59.3 ± 14.6, placebo: 57.0 ± 13.4 Setting: secondary care	
Interventions	Indication: endoscopy for acute upper gastrointestinal bleeding Type of macrolide: erythromycin Route: intravenous Dose per day: 250 mg Duration of treatment: 1 day Total treatment dose: 250 mg	
Outcomes	Adverse events stated as an outcome in trial registration/protocol/paper: yes Adverse events ascertainment: participants asked + clinical examination Adverse events: states that no adverse events were observed Antimicrobial resistance: not reported Death: not reported	
Funding sources	Supported by Assistance Publique Hopitanx de Paris, France. Erythromycin produced by Abbott France	
Notes	Concomitant medication: unclear	
<i>Risk of bias</i>		
Bias	Authors' judgement	Support for judgement
Random sequence generation (selection bias)	Low risk	Computer-generated randomisation

Carbonell 2006 (Continued)

Allocation concealment (selection bias)	Low risk	Central allocation
Blinding of participants and personnel (performance bias) All outcomes	Low risk	Active treatment or placebo was mixed with saline before infusion and administered intravenously
Blinding of outcome assessment (detection bias) All outcomes	Low risk	Blinded participants and staff
Incomplete outcome data (attrition bias) All outcomes	Low risk	No dropout, except 1 participant randomised to erythromycin who was withdrawn before treatment as he had advanced hepatocellular carcinoma
Selective reporting (reporting bias)	Low risk	Adverse events stated as an outcome, standardised ascertainment, and adverse events reported
Other bias	Low risk	None were identified.

Cercek 2003

Methods	Design: randomised, placebo-controlled, parallel-group trial
Participants	Number assigned: 1439 adults and elderly (macrolide n = 716, placebo n = 723) Age in years (mean \pm SE): macrolide: 65.2 \pm 0.5, placebo: 64.7 \pm 0.5 Setting: secondary care
Interventions	Indication: unstable angina or acute myocardial infarction Type of macrolide: azithromycin Route: per oral Dose per day: 500 mg day 1 followed by 250 mg/day for 4 days Duration of treatment: 5 days Total treatment dose: 1500 mg
Outcomes	Adverse events stated as an outcome in trial registration/protocol/paper: unclear Adverse events ascertainment: laboratory tests Reporting of adverse events: data reported Antimicrobial resistance: not reported Death: data reported
Funding sources	Funded by The Heart Foundation at Cedars-Sinai (formerly the Steven S Cohen Heart Fund) and institutional funds of the participating centres
Notes	Concomitant medication: yes

Cercek 2003 (Continued)

<i>Risk of bias</i>		
Bias	Authors' judgement	Support for judgement
Random sequence generation (selection bias)	Low risk	Stratified randomisation
Allocation concealment (selection bias)	Low risk	Sealed, tamper-evident envelopes used.
Blinding of participants and personnel (performance bias) All outcomes	Low risk	Active drugs and matched placebo delivered in identical bottles
Blinding of outcome assessment (detection bias) All outcomes	Low risk	Blinded evaluators and participants
Incomplete outcome data (attrition bias) All outcomes	Low risk	Low dropout, reasons given
Selective reporting (reporting bias)	Unclear risk	Adverse events not clearly stated as an outcome. Standardised ascertainment, except for liver function tests. Adverse events reported
Other bias	Low risk	None were identified.

Clement 2006

Methods	Design: randomised, placebo-controlled, parallel-group trial
Participants	Number assigned: 82 children (macrolide n = 40, placebo n = 42) Age in years (mean ± SD): macrolide: 10.9 ± 3.5, placebo: 11.1 ± 3.2 Setting: secondary care
Interventions	Indication: cystic fibrosis Type of macrolide: azithromycin Route: per oral Dose: 250 mg if < 40 kg or 500 mg if ≥ 40 kg, 3 days/week Duration of treatment: 1 year Total treatment dose: 78,000 mg (maximum)
Outcomes	Adverse events stated as an outcome in trial registration/protocol/paper: unclear Adverse events ascertainment: participants asked + clinical examination/lab tests Reporting of adverse events: yes Antimicrobial resistance: data reported Death: not reported

Clement 2006 (Continued)

Funding sources	Study supported by the Cystic Fibrosis Association Vaincre la Mucoviscidose, Paris, France	
Notes	Concomitant medication: yes	
Risk of bias		
Bias	Authors' judgement	Support for judgement
Random sequence generation (selection bias)	Low risk	Central computer-generated randomisation
Allocation concealment (selection bias)	Low risk	Central allocation
Blinding of participants and personnel (performance bias) All outcomes	Low risk	Identical-appearing placebo
Blinding of outcome assessment (detection bias) All outcomes	Low risk	Participants and study investigators blinded.
Incomplete outcome data (attrition bias) All outcomes	Low risk	Low dropout, similar across groups
Selective reporting (reporting bias)	Unclear risk	Adverse events not clearly stated as an outcome. Standardised ascertainment and adverse events presented clearly. However, liver function measured but not reported
Other bias	Low risk	None were identified.

Corris 2015

Methods	Design: randomised, placebo-controlled, parallel-group trial
Participants	Number assigned: 48 adults (macrolide n = 25, placebo n = 23) Age in years (median (IQR)): macrolide: 51.0 (35 to 56), placebo: 51.0 (44 to 59) Setting: secondary care
Interventions	Indication: bronchiolitis obliterans syndrome post-lung transplantation Type of macrolide: azithromycin Route: per oral Dose: 250 mg on alternate days Duration of treatment: 84 days Total treatment dose: 10,500 mg

Outcomes	Adverse events stated as an outcome in trial registration/protocol/paper: no Adverse events ascertainment: unclear Adverse events: incomplete reporting, author contacted Antimicrobial resistance: data reported Death: no deaths during the study period	
Funding sources	Study funded by a Medical Research Council project grant and a British Lung Foundation Trevor Clay Award	
Notes	Concomitant medication: yes	
<i>Risk of bias</i>		
Bias	Authors' judgement	Support for judgement
Random sequence generation (selection bias)	Low risk	Randomly assigned in a 1:1 ratio using random permuted blocks within strata
Allocation concealment (selection bias)	Unclear risk	Allocation not described.
Blinding of participants and personnel (performance bias) All outcomes	Low risk	Placebo not described in detail. However, active treatment and placebo were formulated by the same company
Blinding of outcome assessment (detection bias) All outcomes	Low risk	Participants and clinicians blinded.
Incomplete outcome data (attrition bias) All outcomes	Low risk	None lost to follow-up. 1 adverse event leading to discontinuation reported
Selective reporting (reporting bias)	High risk	Adverse events not stated as an outcome and unclear ascertainment. Adverse events not presented clearly
Other bias	Low risk	None were identified.

Currier 2000

Methods	Design: randomised, placebo-controlled, parallel-group trial
Participants	Number assigned: 644 adults (macrolide n = 322, placebo n = 321, mistakenly enrolled n = 1) Age in years (median): 40 Setting: AIDS clinical trial study sites at university-based outpatient clinics

Interventions	Indication: mycobacterium avium complex infection in people with AIDS and increased CD4+ cell counts Type of macrolide: azithromycin Route: per oral Dose: 1200 mg/week Duration of treatment: 69 weeks (median) Total treatment dose: 82,800 mg	
Outcomes	Adverse events stated as an outcome in trial registration/protocol/paper: yes Adverse events ascertainment: participant asked Adverse events: data reported Antimicrobial resistance: not reported Death: data reported	
Funding sources	Study supported by the AIDS Clinical Trials Group and National Institute of Allergy and Infectious Diseases and in part by Pfizer Inc. 1 of the authors was a representative for Pfizer Inc and reviewed the protocol, statistical reports, and manuscript	
Notes	Concomitant medication: yes	
<i>Risk of bias</i>		
Bias	Authors' judgement	Support for judgement
Random sequence generation (selection bias)	Low risk	Randomly assigned in permuted blocks of 4 within each stratification level
Allocation concealment (selection bias)	Low risk	Central allocation
Blinding of participants and personnel (performance bias) All outcomes	Low risk	Identical-appearing placebo
Blinding of outcome assessment (detection bias) All outcomes	Low risk	Blinding of participants and staff
Incomplete outcome data (attrition bias) All outcomes	Low risk	Low dropout, similar across groups. Discontinuation due to adverse events was larger in azithromycin group than in placebo group (8% versus 2%), but this is reported
Selective reporting (reporting bias)	Low risk	Adverse events stated as an outcome, standardised ascertainment, and adverse events reported

Other bias	Low risk	None were identified.
------------	----------	-----------------------

Curry 2004

Methods	Design: randomised, placebo-controlled, parallel-group trial
Participants	Number assigned: 62 children (macrolide n = 32, placebo n = 30) Age in weeks (mean \pm SD): macrolide: 36.3 \pm 2.1, placebo: 36.3 \pm 1.1 Setting: secondary care
Interventions	Indication: infants with gastroschisis Type of macrolide: erythromycin Route: per oral Dose per day: 12 mg/kg Duration of treatment: 13 days (mean) Total treatment dose: 377 mg (mean weight used)
Outcomes	Adverse events stated as an outcome in trial registration/protocol/paper: yes Adverse events ascertainment: laboratory tests and ECG Adverse events: incomplete reporting, however no contact details for author Antimicrobial resistance: not reported Death: not reported
Funding sources	The BAPS Multicentre Research Fellow was funded by Dunhill Medical Trust. Authors acknowledge supplying company (Rosemont Pharmaceuticals)
Notes	Concomitant medication: yes

Risk of bias

Bias	Authors' judgement	Support for judgement
Random sequence generation (selection bias)	Low risk	Central computer-generated randomisation
Allocation concealment (selection bias)	Low risk	Central allocation
Blinding of participants and personnel (performance bias) All outcomes	Low risk	Identical-appearing placebo
Blinding of outcome assessment (detection bias) All outcomes	Low risk	Blinding of investigators and caretakers
Incomplete outcome data (attrition bias) All outcomes	Low risk	Low dropout, reasons given

Curry 2004 (Continued)

Selective reporting (reporting bias)	Unclear risk	Adverse events stated as an outcome, laboratory tests and ECG performed regularly. However, unclear reporting of adverse events
Other bias	Low risk	None were identified.

Czarnetzki 2015

Methods	Design: randomised, placebo-controlled, parallel-group trial	
Participants	Number assigned: 132 adults (macrolide n = 66, placebo n = 66) Age in years (median (IQR)): macrolide: 40.5 (31 to 58), placebo: 45.0 (29 to 55) Setting: secondary care	
Interventions	Indication: gastric emptying in people undergoing general anaesthesia for emergency surgery Type of macrolide: erythromycin lactobionate Route: intravenous Dose per day: 3 mg/kg Duration of treatment: 1 day Total treatment dose: 223.5 mg (mean weight in macrolide group used)	
Outcomes	Adverse events stated as an outcome in trial registration/protocol/paper: yes Adverse events ascertainment: participant asked + clinical examination Adverse events: data reported Antimicrobial resistance: not reported Death: not reported	
Funding sources	Study supported by institutional funds from the Division of Anesthesiology, Geneva University Hospitals	
Notes	Concomitant medication: yes	

Risk of bias

Bias	Authors' judgement	Support for judgement
Random sequence generation (selection bias)	Unclear risk	Sequence generation not described.
Allocation concealment (selection bias)	Low risk	Central allocation
Blinding of participants and personnel (performance bias) All outcomes	Low risk	Identical-appearing placebo

Czarnetzki 2015 (Continued)

Blinding of outcome assessment (detection bias) All outcomes	Low risk	Blinding of participants and staff
Incomplete outcome data (attrition bias) All outcomes	Low risk	No dropouts
Selective reporting (reporting bias)	Low risk	Adverse events stated as an outcome, standardised ascertainment, and adverse events reported
Other bias	Low risk	None were identified.

Dunlay 1987

Methods	Design: randomised, placebo-controlled, parallel-group trial	
Participants	Number assigned: 63 adults (macrolide n = 32, placebo n = 31) Age in years (mean): macrolide: 43.0, placebo: 44.0 Setting: primary care	
Interventions	Indication: acute bronchitis Type of macrolide: erythromycin base Route: per oral Dose per day: 999 mg Duration of treatment: 10 days Total treatment dose: 9990 mg	
Outcomes	Adverse events stated as an outcome in trial registration/protocol/paper: unclear Adverse events ascertainment: participant diary used Adverse events: data reported Antimicrobial resistance: not reported Death: not reported	
Funding sources	None reported. Authors acknowledge supplying company (Upjohn Company)	
Notes	Concomitant medication: yes	
<i>Risk of bias</i>		
Bias	Authors' judgement	Support for judgement
Random sequence generation (selection bias)	Low risk	Block randomisation
Allocation concealment (selection bias)	Low risk	Used sequentially numbered, identical drug containers

Dunlay 1987 (Continued)

Blinding of participants and personnel (performance bias) All outcomes	Low risk	Identical-appearing placebo
Blinding of outcome assessment (detection bias) All outcomes	Low risk	Participants, physician, and investigators were blinded.
Incomplete outcome data (attrition bias) All outcomes	Low risk	Low dropout, discontinuation due to adverse events reported
Selective reporting (reporting bias)	Unclear risk	Adverse events not clearly stated as an outcome. Standardised ascertainment, however unclear reporting of adverse events as only reported on how many participants withdrew due to adverse events
Other bias	Low risk	None were identified.

Ehsani 2013

Methods	Design: randomised, placebo-controlled, parallel-group trial	
Participants	Number assigned: 40 adults and elderly (macrolide n = 20, placebo n = 20) Age in years (mean ± SD): macrolide: 61 ± 15, placebo: 62 ± 17 Setting: secondary care	
Interventions	Indication: upper gastrointestinal bleeding Type of macrolide: erythromycin Route: intravenous Dose per day: 3 mg/kg in 100 mL saline Duration of treatment: 1 day Total treatment dose: N/A	
Outcomes	Adverse events stated as an outcome in trial registration/protocol/paper: no Adverse events ascertainment: unclear Adverse events: not reported Antimicrobial resistance: not reported Death: data reported	
Funding sources	None reported.	
Notes	Concomitant medication: yes	
<i>Risk of bias</i>		
Bias	Authors' judgement	Support for judgement

Ehsani 2013 (Continued)

Random sequence generation (selection bias)	Unclear risk	Sequence generation not described.
Allocation concealment (selection bias)	Unclear risk	Allocation not described.
Blinding of participants and personnel (performance bias) All outcomes	Unclear risk	Unclear blinding as placebo not described
Blinding of outcome assessment (detection bias) All outcomes	Low risk	Unclear if participants and staff were blinded, however the only reported outcome is death, which is objective
Incomplete outcome data (attrition bias) All outcomes	Low risk	No dropout
Selective reporting (reporting bias)	High risk	Adverse events not stated as an outcome. States that adverse events were recorded, but unclear ascertainment, and adverse events not reported
Other bias	Low risk	None were identified.

El-Sadr 2000

Methods	Design: randomised, placebo-controlled, parallel-group trial
Participants	Number assigned: 520 adults (macrolide n = 258, placebo n = 262) Age in years (mean ± SD): macrolide: 41.7 ± 7.4, placebo: 41.9 ± 8.5 Setting: not specified
Interventions	Indication: mycobacterium avium complex infection in people with HIV and increased CD4+ cell counts Type of macrolide: azithromycin Route: per oral Dose: 1200 mg/week Duration of treatment: 12.7 months (median in azithromycin group) Total treatment dose: 66,000 mg
Outcomes	Adverse events stated as an outcome in trial registration/protocol/paper: yes Adverse events ascertainment: unclear Adverse events: data reported Antimicrobial resistance: not reported Death: data reported
Funding sources	Study supported by a grant from the National Institute of Allergy and Infectious Diseases. Authors acknowledge supplying company (Pfizer)

El-Sadr 2000 (Continued)

Notes	Concomitant medication: yes	
Risk of bias		
Bias	Authors' judgement	Support for judgement
Random sequence generation (selection bias)	Low risk	Stratified randomisation
Allocation concealment (selection bias)	Low risk	Central allocation
Blinding of participants and personnel (performance bias) All outcomes	Low risk	Identical-appearing placebo
Blinding of outcome assessment (detection bias) All outcomes	Low risk	Participants and clinicians were blinded.
Incomplete outcome data (attrition bias) All outcomes	Low risk	Low dropout, discontinuation due to adverse events reported
Selective reporting (reporting bias)	Low risk	Adverse events stated as an outcome, unclear ascertainment. Adverse events presented clearly
Other bias	Low risk	None were identified.

Eschenbach 1991

Methods	Design: randomised, placebo-controlled, parallel-group trial
Participants	Number assigned: 1181 adults (macrolide n = 605, placebo n = 576) Age in years (mean ± SD): macrolide: 23.9 ± 5.3, placebo: 23.6 ± 5.6 Setting: secondary care
Interventions	Indication: pregnant women with <i>Ureaplasma urealyticum</i> Type of macrolide: erythromycin base Route: per oral Dose per day: 999 mg Duration of treatment: maximum of 70 days (starting between 26 and 30 weeks' gestation and continuing through 35 completed weeks of pregnancy. Instructed to take the medication for 10 weeks or until the end of the 35th week of pregnancy, whichever came first) Total treatment dose: 69,930 mg (maximum)

Eschenbach 1991 (Continued)

Outcomes	Adverse events stated as an outcome in trial registration/protocol/paper: unclear Adverse events ascertainment: spontaneously + asked Adverse events: data reported Antimicrobial resistance: not reported Death: data reported for babies	
Funding sources	Study supported by the National Institutes of Health. Authors acknowledge supplying company (The Upjohn Company)	
Notes	Concomitant medication: unclear	
<i>Risk of bias</i>		
Bias	Authors' judgement	Support for judgement
Random sequence generation (selection bias)	Low risk	Computer-generated randomisation
Allocation concealment (selection bias)	Low risk	Central allocation
Blinding of participants and personnel (performance bias) All outcomes	Low risk	Identical-appearing placebo
Blinding of outcome assessment (detection bias) All outcomes	Low risk	Pregnant women and staff blinded.
Incomplete outcome data (attrition bias) All outcomes	Low risk	Low dropout, similar across groups
Selective reporting (reporting bias)	Low risk	Adverse events not clearly stated as an outcome. Standardised ascertainment, and adverse events presented clearly
Other bias	Low risk	None were identified.

Fonseca-Aten 2006

Methods	Design: randomised, placebo-controlled, parallel-group trial
Participants	Number assigned: 43 children (macrolide n = 22, placebo n = 21) Age in months (median (range)): macrolide: 112.5 (62 to 187), placebo: 100 (50 to 181) Setting: emergency department of Children's Medical Center

Interventions	Indication: acute exacerbation of recurrent wheezing or asthma Type of macrolide: clarithromycin Route: per oral Dose per day: 15 mg/day, in 2 divided doses (maximum of 1000 mg) Duration of treatment: 5 days Total treatment dose: 5000 mg (maximum)	
Outcomes	Adverse events stated as an outcome in trial registration/protocol/paper: no Adverse events ascertainment: unclear Adverse events: not reported Antimicrobial resistance: not reported Death: not reported	
Funding sources	Supported by Abbott Laboratories and Children’s Medical Center of Dallas Research Advisory committee	
Notes	Concomitant medication: yes	
<i>Risk of bias</i>		
Bias	Authors’ judgement	Support for judgement
Random sequence generation (selection bias)	Unclear risk	Unclear sequence generation
Allocation concealment (selection bias)	Unclear risk	Allocation not described.
Blinding of participants and personnel (performance bias) All outcomes	Low risk	Placebo not described, however active treatment and placebo prepared by the same company
Blinding of outcome assessment (detection bias) All outcomes	Low risk	No outcomes reported. Children, caretakers, and staff were blinded
Incomplete outcome data (attrition bias) All outcomes	Unclear risk	Lost to follow-up not reported.
Selective reporting (reporting bias)	High risk	Adverse events not stated as an outcome, unclear ascertainment, and adverse events not reported
Other bias	Low risk	None were identified.

Frossard 2002

Methods	Design: randomised, placebo-controlled, parallel-group trial	
Participants	Number assigned: 105 adults and elderly (macrolide n = 51, placebo n = 54) Age in years (mean ± SD): macrolide: 59.2 ± 15, placebo: 64.5 ± 16 Setting: secondary care	
Interventions	Indication: acute upper gastrointestinal bleeding Type of macrolide: erythromycin Route: intravenous Dose per day: 250 mg (mixed with 50 mL saline) Duration of treatment: 1 day Total treatment dose: 250 mg	
Outcomes	Adverse events stated as an outcome in trial registration/protocol/paper: yes Adverse events ascertainment: spontaneously Adverse events: data reported Antimicrobial resistance: not reported Death: incomplete reporting	
Funding sources	None reported.	
Notes	Concomitant medication: yes	
<i>Risk of bias</i>		
Bias	Authors' judgement	Support for judgement
Random sequence generation (selection bias)	Unclear risk	Sequence generation not described.
Allocation concealment (selection bias)	Low risk	Allocation done off-site at a central pharmacy.
Blinding of participants and personnel (performance bias) All outcomes	Low risk	Identical-appearing placebo
Blinding of outcome assessment (detection bias) All outcomes	Low risk	Blinding of participants and staff
Incomplete outcome data (attrition bias) All outcomes	Low risk	No dropout
Selective reporting (reporting bias)	Low risk	Adverse events stated as an outcome, standardised ascertainment, and adverse events reported

Frossard 2002 (Continued)

Other bias	Unclear risk	Small, significant age difference between the 2 groups
------------	--------------	--

Garcia-Burguillo 1996

Methods	Design: randomised, placebo-controlled, parallel-group trial
Participants	Number assigned: 60 adults (macrolide n = 30, placebo n = 30) Age in years (mean \pm SD): macrolide: 28.3 \pm 5.9, placebo: 27.4 \pm 6 Setting: secondary care
Interventions	Indication: preterm rupture of the amniotic membranes Type of macrolide: erythromycin ethyl succinate Route: per oral Dose per day: 2000 mg Duration of treatment: 8 days (mean duration of treatment in erythromycin group) Total treatment dose: 16,000 mg
Outcomes	Adverse events stated as an outcome in trial registration/protocol/paper: no Adverse events ascertainment: unclear Adverse events: not reported Antimicrobial resistance: not reported Death: reported for babies of treated mothers
Funding sources	None reported.
Notes	Concomitant medication: yes

Risk of bias

Bias	Authors' judgement	Support for judgement
Random sequence generation (selection bias)	Low risk	Computer-generated randomisation
Allocation concealment (selection bias)	Unclear risk	Allocation not described.
Blinding of participants and personnel (performance bias) All outcomes	Unclear risk	Unclear blinding as placebo not described
Blinding of outcome assessment (detection bias) All outcomes	Low risk	Only reported on death in babies, which is an objective outcome not influenced by blinding or not
Incomplete outcome data (attrition bias) All outcomes	Low risk	No dropouts

Garcia-Burguillo 1996 (Continued)

Selective reporting (reporting bias)	High risk	Adverse events not stated as an outcome, unclear ascertainment, adverse events not reported (only death in babies)
Other bias	Low risk	None were identified.

Gharpure 2001

Methods	Design: randomised, placebo-controlled, parallel-group trial	
Participants	Number assigned: 74 children (macrolide n = 37, placebo n = 37) Age in years (mean (range)): macrolide: 3.5 (0.1 to 16), placebo: 1.8 (0.1 to 17) Setting: secondary care	
Interventions	Indication: tube placement in critically ill children Type of macrolide: erythromycin lactobionate Route: intravenous Dose per day: 10 mg/kg for every 6 hours (maximum 3 doses) Duration of treatment: 1 day Total treatment dose: N/A	
Outcomes	Adverse events stated as an outcome in trial registration/protocol/paper: unclear Adverse events ascertainment: continuous electrocardiogram monitoring and adverse events defined before study start Adverse events: data reported Antimicrobial resistance: not reported Death: not reported	
Funding sources	Study supported by Children's Research Center of Michigan.	
Notes	Concomitant medication: yes	

Risk of bias

Bias	Authors' judgement	Support for judgement
Random sequence generation (selection bias)	Low risk	Central computer-generated randomisation
Allocation concealment (selection bias)	Low risk	Central allocation
Blinding of participants and personnel (performance bias) All outcomes	Low risk	Saline used as placebo and equal amounts.
Blinding of outcome assessment (detection bias) All outcomes	Low risk	Blinding of children, parents, and staff

Gharpure 2001 (Continued)

Incomplete outcome data (attrition bias) All outcomes	Low risk	Low dropout, report on reason for discontinuation
Selective reporting (reporting bias)	Low risk	Adverse events not clearly stated as an outcome. However, adverse events defined before study start and reported
Other bias	Low risk	None were identified.

Giamarellos-Bourboulis 2008

Methods	Design: randomised, placebo-controlled, parallel-group trial	
Participants	Number assigned: 200 adults and elderly (macrolide n = 100, placebo n = 100) Age in years (mean ± SD): macrolide: 58.4 ± 20.7, placebo: 58.4 ± 17.4 Setting: secondary care	
Interventions	Indication: sepsis associated with ventilator-associated pneumonia Type of macrolide: clarithromycin Route: intravenous Dose per day: 1000 mg Duration of treatment: 3 days Total treatment dose: 3000 mg	
Outcomes	Adverse events stated as an outcome in trial registration/protocol/paper: no Adverse events ascertainment: clinical examination (lab tests, ECG) Adverse events: data reported Antimicrobial resistance: not reported Death: data reported	
Funding sources	Study supported by Abbott Laboratories. No information about their role in the study	
Notes	Concomitant medication: yes	

Risk of bias

Bias	Authors' judgement	Support for judgement
Random sequence generation (selection bias)	Low risk	The sequence was generated by an independent biostatistician and stratified by study site
Allocation concealment (selection bias)	Low risk	Central allocation
Blinding of participants and personnel (performance bias) All outcomes	Low risk	Identical-appearing placebo

Giamarellos-Bourboulis 2008 (Continued)

Blinding of outcome assessment (detection bias) All outcomes	Low risk	Blinding of staff and participants
Incomplete outcome data (attrition bias) All outcomes	Low risk	None lost to follow-up. Report on reasons for discontinuation
Selective reporting (reporting bias)	Unclear risk	Adverse events not stated as an outcome. Only serious adverse events reported; info on QTc interval not presented even though ECG was performed
Other bias	Low risk	None were identified.

Giamarellos-Bourboulis 2014

Methods	Design: randomised, placebo-controlled, parallel-group trial	
Participants	Number assigned: 600 adults and elderly (macrolide n = 302, placebo n = 298) Age in years (mean ± SD): macrolide: 67.8 ± 19.3, placebo: 65.9 ± 19.9 Setting: secondary care	
Interventions	Indication: suspected gram-negative sepsis Type of macrolide: clarithromycin Route: intravenous Dose per day: 1000 mg Duration of treatment: 4 days Total treatment dose: 4000 mg	
Outcomes	Adverse events stated as an outcome in trial registration/protocol/paper: no Adverse events ascertainment: unclear Adverse events: data reported Antimicrobial resistance: not reported Death: data reported	
Funding sources	Study supported by Abbott Laboratories (Hellas) SA. The first author serves as an advisor of Astellas Hellas and The Medicines Company and has received honoraria from AbbVie	
Notes	Concomitant medication: yes	
<i>Risk of bias</i>		
Bias	Authors' judgement	Support for judgement
Random sequence generation (selection bias)	Low risk	The sequence was generated by an independent biostatistician and stratified by study site

Giamarellos-Bourboulis 2014 (Continued)

Allocation concealment (selection bias)	Low risk	Central allocation
Blinding of participants and personnel (performance bias) All outcomes	Low risk	Identical-appearing placebo
Blinding of outcome assessment (detection bias) All outcomes	Low risk	Blinding of staff and participants
Incomplete outcome data (attrition bias) All outcomes	Low risk	None lost to follow-up. Report on reasons for discontinuation
Selective reporting (reporting bias)	Low risk	Adverse events not stated as an outcome and unclear ascertainment. However, adverse events reported in detail
Other bias	Low risk	None were identified.

Gibson 2017

Methods	Design: randomised, placebo-controlled, parallel-group trial
Participants	Number assigned: 420 adults and elderly (macrolide n = 213, placebo n = 207) Age in years (median (IQR)): macrolide: 60.01 (49.58 to 67.98), placebo: 61.02 (50.62 to 68.74) Setting: secondary care
Interventions	Indication: persistent uncontrolled asthma Type of macrolide: azithromycin Route: per oral Dose: 500 mg 3 times per week Duration of treatment: 336 days Total treatment dose: 72,000 mg
Outcomes	Adverse events stated as an outcome in trial registration/protocol/paper: yes Ascertainment of adverse events: participants asked + clinical examination Adverse event: data reported Antimicrobial resistance: data reported Death: not reported
Funding sources	Supported by the National Health and Medical Research Council of Australia and the John Hunter Hospital Charitable Trust
Notes	Concomitant medication: yes
Risk of bias	

Gibson 2017 (Continued)

Bias	Authors' judgement	Support for judgement
Random sequence generation (selection bias)	Low risk	Central computer-generated randomisation
Allocation concealment (selection bias)	Low risk	Central allocation
Blinding of participants and personnel (performance bias) All outcomes	Low risk	Identical-appearing placebo
Blinding of outcome assessment (detection bias) All outcomes	Low risk	Blinding of staff and participants
Incomplete outcome data (attrition bias) All outcomes	Low risk	About 20% of participants in each group were withdrawn, however reasons (including adverse events) for withdrawal were provided
Selective reporting (reporting bias)	Low risk	Adverse events stated as an outcome and clear ascertainment. Adverse events reported
Other bias	Low risk	None were identified.

Glass 1999

Methods	Design: randomised, placebo-controlled, 4-armed trial
Participants	Number assigned: 80 children and adults (macrolide n = 39, placebo n = 41) Age in years (mean \pm SD): macrolide: 18.8 \pm 2.5, placebo: 18.3 \pm 1.9 Setting: secondary care
Interventions	Indication: acne vulgaris Type of macrolide: erythromycin Route: topical Dose per day: 2% gel twice a day Duration of treatment: 84 days Total treatment dose: N/A
Outcomes	Adverse events stated as an outcome in trial registration/protocol/paper: unclear Adverse events ascertainment: participants asked + clinician assessment Adverse events: data reported Antimicrobial resistance: not reported Death: not reported
Funding sources	None reported.

Glass 1999 (Continued)

Notes	Concomitant medication: unclear	
Risk of bias		
Bias	Authors' judgement	Support for judgement
Random sequence generation (selection bias)	Low risk	Computer-generated randomisation
Allocation concealment (selection bias)	Unclear risk	Allocation not described.
Blinding of participants and personnel (performance bias) All outcomes	Unclear risk	Placebo not described (4 arms in study).
Blinding of outcome assessment (detection bias) All outcomes	Unclear risk	Unclear if participants or staff or both were blinded to treatments
Incomplete outcome data (attrition bias) All outcomes	Low risk	Low dropout, reasons given
Selective reporting (reporting bias)	Unclear risk	Adverse events not clearly stated as an outcome. Standardised ascertainment and adverse events reported. However, only report "overall" on participants with adverse events
Other bias	Low risk	None were identified.

Gokmen 2012

Methods	Design: randomised, placebo-controlled, parallel-group trial
Participants	Number assigned: 47 children (macrolide n = 24, placebo n = 23) Gestational age in weeks (median (range)): macrolide: 28.5 (26 to 32), placebo: 27 (25 to 30) Setting: secondary care
Interventions	Indication: preventing feeding intolerance and liver function abnormalities in premature infants Type of macrolide: erythromycin Route: per oral Dose per day: 12.5 mg/kg (mixed into milk feeds) Duration of treatment: 14 days Total treatment dose: N/A

Outcomes	Adverse events stated as an outcome in trial registration/protocol/paper: unclear Adverse events ascertainment: electrocardiography was performed before drug treatment began and after the 1st and 2nd week of treatment to assess the QTc intervals Adverse events: data reported Antimicrobial resistance: not reported Death: data reported	
Funding sources	None reported.	
Notes	Concomitant medication: unclear	
<i>Risk of bias</i>		
Bias	Authors' judgement	Support for judgement
Random sequence generation (selection bias)	Low risk	Computer-generated randomisation
Allocation concealment (selection bias)	Low risk	Central allocation
Blinding of participants and personnel (performance bias) All outcomes	Low risk	Placebo solution was given as an equivalent volume of normal saline. All the medications were mixed thoroughly into milk feeds to mask their appearance
Blinding of outcome assessment (detection bias) All outcomes	Low risk	Medicine or placebo addition to the milk was performed by a dietitian so that the neonatal nurses were blinded to the particular intervention in each infant. Death is an objective outcome, not influenced by blinding or not
Incomplete outcome data (attrition bias) All outcomes	Low risk	Low dropout, none caused by adverse events
Selective reporting (reporting bias)	Unclear risk	Adverse events not clearly stated as an outcome. State that ECG was performed during study period, but no reporting of ECG measures
Other bias	Unclear risk	Infants in the macrolide group had higher gestational age and birthweight than those assigned placebo

Methods	Design: randomised, placebo-controlled, parallel-group trial	
Participants	Number assigned: 754 children (macrolide n = 376, placebo n = 378) Age in months (mean ± SE): azithromycin: 7.46 ± 0.08, placebo: 7.49 ± 0.08 Setting: healthy infants living in 14 blocks of Vellore district, India	
Interventions	Indication: improve immune response to oral poliovirus vaccination Type of macrolide: azithromycin Route: per oral Dose per day: 10 mg/kg Duration of treatment: 3 days Total treatment dose: 219 mg (mean weight in macrolide group used)	
Outcomes	Adverse events stated as an outcome in trial registration/protocol/paper: yes Adverse events ascertainment: participants asked Adverse events: incomplete reporting, author contacted Antimicrobial resistance: not reported Death: not reported	
Funding sources	Study supported by Bill & Melinda Gates Foundation. 1 author declared unrelated collaborations with pharmaceutical companies	
Notes	Concomitant medication: yes	
<i>Risk of bias</i>		
Bias	Authors' judgement	Support for judgement
Random sequence generation (selection bias)	Low risk	Central computer-generated randomisation
Allocation concealment (selection bias)	Low risk	Central allocation
Blinding of participants and personnel (performance bias) All outcomes	Low risk	Identical-appearing placebo
Blinding of outcome assessment (detection bias) All outcomes	Low risk	Children, parents, and staff blinded.
Incomplete outcome data (attrition bias) All outcomes	Low risk	Low dropout
Selective reporting (reporting bias)	Unclear risk	Adverse events stated as an outcome. However, unclear ascertainment and incomplete reporting of adverse events (do not report on each adverse event separately)

Other bias	Low risk	None were identified.
------------	----------	-----------------------

Grayston 2005

Methods	Design: randomised, placebo-controlled, parallel-group trial
Participants	Number assigned: 4012 adults and elderly (macrolide n = 2004, placebo n = 2008) Age in years (mean): macrolide: 65, placebo: 65 Setting: secondary care
Interventions	Indication: secondary prevention in people with stable coronary heart disease Type of macrolide: azithromycin Route: per oral Dose: 600 mg/week Duration of treatment: 1 year Total treatment dose: 31,200 mg
Outcomes	Adverse events stated as an outcome in trial registration/protocol/paper: unclear Adverse events ascertainment: participant asked Adverse events: data reported Antimicrobial resistance: not reported Death: data reported (part of composite primary outcome)
Funding sources	Study supported by the National Heart, Lung, and Blood Institute and Pfizer
Notes	Concomitant medication: yes

Risk of bias

Bias	Authors' judgement	Support for judgement
Random sequence generation (selection bias)	Unclear risk	Sequence generation not described.
Allocation concealment (selection bias)	Unclear risk	Allocation not described.
Blinding of participants and personnel (performance bias) All outcomes	Low risk	Identical-appearing placebo
Blinding of outcome assessment (detection bias) All outcomes	Low risk	Blinding of staff and participants
Incomplete outcome data (attrition bias) All outcomes	Low risk	Low dropout, none due to adverse events

Grayston 2005 (Continued)

Selective reporting (reporting bias)	Low risk	Adverse events not clearly stated as an outcome. However, standardised ascertainment and adverse events reported
Other bias	Low risk	None were identified.

Grob 1981

Methods	Design: randomised, placebo-controlled, parallel-group trial	
Participants	Number assigned: 91 children (macrolide n = 52, placebo n = 39) Age in years (range): 0 to 8 Setting: primary care	
Interventions	Indication: <i>Bordetella pertussis</i> prevention Type of macrolide: erythromycin ethyl succinate Route: per oral Dose per day: 500 mg if aged < 2 years and 1000 mg if aged 2 to 8 years Duration of treatment: 14 days Total treatment dose: 14,000 mg (maximum)	
Outcomes	Adverse events stated as an outcome in trial registration/protocol/paper: no Adverse events ascertainment: unclear Adverse events: not reported Antimicrobial resistance: not reported Death: not reported	
Funding sources	Study funded by the Medical Research Council.	
Notes	Concomitant medication: unclear	
<i>Risk of bias</i>		
Bias	Authors' judgement	Support for judgement
Random sequence generation (selection bias)	Unclear risk	Unclear sequence generation
Allocation concealment (selection bias)	Unclear risk	Allocation not described.
Blinding of participants and personnel (performance bias) All outcomes	Low risk	Identical-appearing placebo
Blinding of outcome assessment (detection bias) All outcomes	Low risk	No relevant outcomes reported.

Grob 1981 (Continued)

Incomplete outcome data (attrition bias) All outcomes	Unclear risk	Dropout not reported.
Selective reporting (reporting bias)	High risk	Adverse events not stated as an outcome, unclear ascertainment, and adverse events not reported
Other bias	Low risk	None were identified.

Gupta 1997

Methods	Design: randomised, placebo-controlled, 3-armed trial
Participants	Number assigned: 60 adults and elderly (macrolide (3-day course) n = 28, macrolide (6-day course) n = 12, placebo n = 20) Age in years (mean \pm SD): macrolide (both arms): 58 \pm 7, placebo: 60 \pm 9 Setting: secondary care
Interventions	Indication: male survivors of myocardial infarction Type of macrolide: azithromycin Route: per oral Dose per day: 500 mg Duration of treatment: arm 1: 3 days, arm 2: 6 days Total treatment dose: arm 1: 1500 mg, arm 2: 3000 mg
Outcomes	Adverse events stated as an outcome in trial registration/protocol/paper: yes Adverse events ascertainment: unclear Adverse events: data reported (note: do not report on “common adverse events”) Antimicrobial resistance: not reported Death: data reported
Funding sources	Supported by the British Heart Foundation. Authors acknowledge supplying company (Pfizer Ltd)
Notes	Concomitant medication: yes

Risk of bias

Bias	Authors' judgement	Support for judgement
Random sequence generation (selection bias)	Unclear risk	Sequence generation not described.
Allocation concealment (selection bias)	Unclear risk	Allocation not described.
Blinding of participants and personnel (performance bias) All outcomes	Unclear risk	Placebo and azithromycin supplied by the same company. However, unclear if placebo

Gupta 1997 (Continued)

		matched the single course of azithromycin (3 days) or the 2 courses (2 x 3 days)
Blinding of outcome assessment (detection bias) All outcomes	Low risk	Only report on objective outcomes (death/myocardial infarction) not influenced by blinding
Incomplete outcome data (attrition bias) All outcomes	Low risk	No dropouts.
Selective reporting (reporting bias)	High risk	Adverse events stated as an outcome. Unclear ascertainment. Report on outcomes for the 2 treatment regimens as 1 group and do not report on common adverse events
Other bias	Low risk	None were identified.

Gurfinkel 1999

Methods	Design: randomised, placebo-controlled, parallel-group trial	
Participants	Number assigned: 202 adults and elderly (macrolide n = 102, placebo n = 100) Age in years (mean ± SD): macrolide: 61 ± 12, placebo: 61 ± 12 Setting: secondary care	
Interventions	Indication: non-Q-wave coronary syndrome Type of macrolide: roxithromycin Route: per oral Dose per day: 300 mg Duration of treatment: 30 days Total treatment dose: 9000 mg	
Outcomes	Adverse events stated as an outcome in trial registration/protocol/paper: unclear Adverse events ascertainment: electrocardiogram Adverse events: data reported Antimicrobial resistance: not reported Death: data reported	
Funding sources	Study funded by the Favaloro Foundation. Authors acknowledge supplying company (Hoechst Marion Roussel)	
Notes	Concomitant medication: yes	
<i>Risk of bias</i>		
Bias	Authors' judgement	Support for judgement

Gurfinkel 1999 (Continued)

Random sequence generation (selection bias)	Low risk	Central computer-generated randomisation
Allocation concealment (selection bias)	Low risk	Central allocation
Blinding of participants and personnel (performance bias) All outcomes	Low risk	Identical-appearing placebo
Blinding of outcome assessment (detection bias) All outcomes	Low risk	Participants and staff blinded to treatments.
Incomplete outcome data (attrition bias) All outcomes	Low risk	Low dropout
Selective reporting (reporting bias)	Low risk	Adverse events not clearly stated as an outcome and unclear ascertainment, except from ECG. However, adverse events reported
Other bias	Unclear risk	More participants with diabetes were randomised to macrolide group

Hahn 2006

Methods	Design: randomised, placebo-controlled, parallel-group trial
Participants	Number assigned: 45 adults (macrolide n = 24, placebo n = 21) Age in years (mean ± SD): macrolide: 50 ± 14, placebo: 45 ± 12 Setting: primary care
Interventions	Indication: asthma Type of macrolide: azithromycin Route: per oral Dose: 600 mg/day for 3 days, followed by 600 mg weekly Duration of treatment: 6 weeks Total treatment dose: 4800 mg
Outcomes	Adverse events stated as an outcome in trial registration/protocol/paper: unclear Adverse events ascertainment: participant asked Adverse events: data reported Antimicrobial resistance: not reported Death: data reported
Funding sources	Study supported by the National Institutes of Health, the American Academy of Family Physicians Foundation Joint Grant Awards Program, the Wisconsin Academy of Family Physicians, under the auspices of the Wisconsin Research Network, the Dean Foundation

Hahn 2006 (Continued)

	for Health Research and Education. Study supported by an unrestricted educational grant from Pfizer	
Notes	Concomitant medication: yes	
<i>Risk of bias</i>		
Bias	Authors' judgement	Support for judgement
Random sequence generation (selection bias)	Low risk	Computer-generated randomisation
Allocation concealment (selection bias)	Low risk	Central allocation
Blinding of participants and personnel (performance bias) All outcomes	Low risk	Identical-appearing placebo
Blinding of outcome assessment (detection bias) All outcomes	Low risk	Study physicians, research staff, participants, and data analysts were blinded
Incomplete outcome data (attrition bias) All outcomes	Low risk	Low dropout, similar across groups
Selective reporting (reporting bias)	Low risk	Adverse events not stated clearly as an outcome, however standardised ascertainment and adverse events reported
Other bias	Low risk	None were identified.

Hahn 2012

Methods	Design: randomised, placebo-controlled, parallel-group trial
Participants	Number assigned: 75 adults (macrolide n = 38, placebo n = 37) Age in years (mean ± SD): macrolide: 45.7 ± 15.5, placebo: 47.4 ± 14.2 Setting: primary care
Interventions	Indication: asthma Type of macrolide: azithromycin Route: per oral Dose: 600 mg/day for 3 days, followed by 600 mg weekly Duration of treatment: 12 weeks Total treatment dose: 8400 mg
Outcomes	Adverse events stated as an outcome in trial registration/protocol/paper: yes Adverse events ascertainment: participant asked

Hahn 2012 (Continued)

	Adverse events: data reported Antimicrobial resistance: not reported Death: not reported	
Funding sources	Study supported by the Wisconsin Academy of Family Physicians, the American Academy of Family Physicians Foundation, the Dean Foundation for Health Research and Education, and private donors provided financial support for direct costs of AZ-MATICS (AZithroMycin/Asthma: Trial in Community Settings). Authors acknowledge supplying company (Pfizer Inc)	
Notes	Concomitant medication: yes	
<i>Risk of bias</i>		
Bias	Authors' judgement	Support for judgement
Random sequence generation (selection bias)	Low risk	Central computer-generated randomisation
Allocation concealment (selection bias)	Low risk	Central allocation
Blinding of participants and personnel (performance bias) All outcomes	Low risk	Identical-appearing placebo
Blinding of outcome assessment (detection bias) All outcomes	Low risk	Blinding of staff and participants
Incomplete outcome data (attrition bias) All outcomes	Low risk	42% lost to follow-up in azithromycin group versus 30% in placebo group. However, authors report on adverse events for 92% to 95% of participants in macrolide group and 92% in placebo group
Selective reporting (reporting bias)	Low risk	Adverse events stated as an outcome, standardised ascertainment, and adverse events reported
Other bias	Low risk	None were identified.

Halperin 1999

Methods	Design: randomised, placebo-controlled, parallel-group trial
Participants	Number assigned: 362 children and adults (macrolide n = 170, placebo n = 192) Age in years (mean): macrolide: 26.6, placebo: 24.9 Setting: community based (households)

Halperin 1999 (Continued)

Interventions	Indication: <i>Bordetella pertussis</i> prevention Type of macrolide: erythromycin estolate Route: per oral Dose per day: 40 mg/kg (max 1000 mg) Duration of treatment: 10 days Total treatment dose: 10,000 mg (maximum)	
Outcomes	Adverse events stated as an outcome in trial registration/protocol/paper: unclear Adverse events ascertainment: participant asked Adverse events: data reported Antimicrobial resistance: not reported Death: not reported	
Funding sources	Study supported by the National Health Research and Development Program, Health Canada. Authors acknowledge supplying company (Eli Lilly Canada Inc)	
Notes	Concomitant medication: unclear	
<i>Risk of bias</i>		
Bias	Authors' judgement	Support for judgement
Random sequence generation (selection bias)	Low risk	Random number table used.
Allocation concealment (selection bias)	Low risk	Central allocation
Blinding of participants and personnel (performance bias) All outcomes	Low risk	Identical-appearing placebo
Blinding of outcome assessment (detection bias) All outcomes	Low risk	Participants and staff blinded.
Incomplete outcome data (attrition bias) All outcomes	Low risk	Low dropout, similar across groups
Selective reporting (reporting bias)	Low risk	Adverse events not clearly stated as an outcome. However, standardised ascertainment and reporting of adverse events
Other bias	Low risk	None were identified.

Haxel 2015

Methods	Design: randomised, placebo-controlled, parallel-group trial	
Participants	Number: 58 adults (macrolide n = 29, placebo n = 29) Age in years (mean ± SD): macrolide: 45.7 ± 12.8, placebo: 47.7 ± 12.5 Setting: secondary care	
Interventions	Indication: chronic rhinosinusitis Type of macrolide: erythromycin Route: per oral Dose per day: 250 mg Duration of treatment: 90 days Total treatment dose: 22,500 mg	
Outcomes	Adverse events stated as an outcome in trial registration/protocol/paper: yes Adverse events ascertainment: unclear Adverse events: data reported Antimicrobial resistance: not reported Death: not reported	
Funding sources	None stated.	
Notes	Concomitant medication: yes	
<i>Risk of bias</i>		
Bias	Authors' judgement	Support for judgement
Random sequence generation (selection bias)	Low risk	Computer-generated randomisation
Allocation concealment (selection bias)	Low risk	Central allocation
Blinding of participants and personnel (performance bias) All outcomes	Low risk	Identical-appearing placebo
Blinding of outcome assessment (detection bias) All outcomes	Low risk	Participants and staff blinded.
Incomplete outcome data (attrition bias) All outcomes	Low risk	Low dropout. More participants dropped out in macrolide group. However, adverse events reported
Selective reporting (reporting bias)	Unclear risk	Adverse events stated as an outcome. However, unclear ascertainment and authors only report on gastrointestinal adverse events, although it reads as there might have been other kinds of adverse events to re-

Haxel 2015 (Continued)

		port ("Adverse events such as gastrointestinal disorders...")
Other bias	Low risk	None were identified.

Haye 1998

Methods	Design: randomised, placebo-controlled, parallel-group trial	
Participants	Number assigned: 169 adults and elderly (macrolide n = 87, placebo n = 82) Age in years (mean (range)): macrolide: 40.2 (21 to 70), placebo: 43.2 (18 to 68) Setting: primary care	
Interventions	Indication: acute maxillary sinusitis Type of macrolide: azithromycin Route: per oral Dose per day: 500 mg Duration of treatment: 3 days Total treatment dose: 1500 mg	
Outcomes	Adverse events stated as an outcome in trial registration/protocol/paper: unclear Adverse events ascertainment: participant asked Adverse events: data reported Antimicrobial resistance: not reported Death: not reported	
Funding sources	None stated.	
Notes	Concomitant medication: unclear	
<i>Risk of bias</i>		
Bias	Authors' judgement	Support for judgement
Random sequence generation (selection bias)	Low risk	Block randomisation
Allocation concealment (selection bias)	Unclear risk	Allocation not described.
Blinding of participants and personnel (performance bias) All outcomes	Low risk	Identical-appearing placebo used.
Blinding of outcome assessment (detection bias) All outcomes	Low risk	Participants and clinicians blinded.

Haye 1998 (Continued)

Incomplete outcome data (attrition bias) All outcomes	Low risk	No dropout and no participants discontinued treatment due to adverse events
Selective reporting (reporting bias)	Low risk	Adverse events not stated clearly as an outcome. However, standardised ascertainment and adverse events reported
Other bias	Low risk	None were identified.

Heppner 2005

Methods	Design: randomised, placebo-controlled, parallel-group trial
Participants	Number assigned: 292 adults (macrolide n = 190, placebo n = 102) Age in years (mean \pm SD): macrolide: 29.3 \pm 8, placebo: 29.1 \pm 8 Setting: the remote forest and scrub-covered foothills at the AFRIMS-Kwai River Christian Hospital field site in western Thailand
Interventions	Indication: <i>Plasmodium vivax</i> malaria prophylaxis Type of macrolide: azithromycin Route: per oral Dose per day: loading dose on day 1 of 750 mg, then 250 mg per day Duration of treatment: 74 days (on average) Total treatment dose: 19,000 mg (average duration of treatment used)
Outcomes	Adverse events stated as an outcome in trial registration/protocol/paper: yes Adverse events ascertainment: participants asked + clinical examination Adverse events: data reported Antimicrobial resistance: not reported Death: not reported
Funding sources	Study supported by the US Army Medical Materiel Development Activity and by the Military Infectious Diseases Research Program. Azithromycin and placebo were provided by Pfizer Central Research
Notes	Concomitant medication: yes

Risk of bias

Bias	Authors' judgement	Support for judgement
Random sequence generation (selection bias)	Low risk	Block randomisation
Allocation concealment (selection bias)	Low risk	Central allocation

Heppner 2005 (Continued)

Blinding of participants and personnel (performance bias) All outcomes	Low risk	Identical-appearing placebo
Blinding of outcome assessment (detection bias) All outcomes	Low risk	Participants and trial personnel blinded.
Incomplete outcome data (attrition bias) All outcomes	Low risk	Lost to follow-up 28% (macrolide) versus 25% (placebo). However, adverse events reported for > 90% of participants
Selective reporting (reporting bias)	Low risk	Adverse events stated as an outcome, standardised ascertainment, and adverse events reported
Other bias	Unclear risk	2:1 randomisation design

Hillis 2004

Methods

Design: randomised, placebo-controlled, parallel-group trial

Participants

Number assigned: 141 adults and elderly (macrolide n = 72, placebo n = 69)
Age in years (mean ± SD): macrolide: 66 ± 11, placebo: 65 ± 12
Setting: secondary care

Interventions

Indication: survivors of acute coronary syndrome
Type of macrolide: azithromycin
Route: per oral
Dose per day: 500 mg
Duration of treatment: 5 days
Total treatment dose: 2500 mg

Outcomes

Adverse events stated as an outcome in trial registration/protocol/paper: unclear
Adverse events ascertainment: participants asked
Adverse events: data reported, but only those resulting in discontinuation
Antimicrobial resistance: not reported
Death: not reported

Funding sources

Study supported by the British Heart Foundation.

Notes

Concomitant medication: yes

Risk of bias

Bias	Authors' judgement	Support for judgement
------	--------------------	-----------------------

Hillis 2004 (Continued)

Random sequence generation (selection bias)	Unclear risk	Sequence generation not described.
Allocation concealment (selection bias)	Low risk	Central allocation
Blinding of participants and personnel (performance bias) All outcomes	Low risk	Identical-appearing placebo used.
Blinding of outcome assessment (detection bias) All outcomes	Low risk	Participants and clinicians blinded.
Incomplete outcome data (attrition bias) All outcomes	Low risk	1 participant dropped out in each group.
Selective reporting (reporting bias)	High risk	Adverse events not stated clearly as an outcome. Standardised ascertainment. However, only adverse events resulting in discontinuation were reported on
Other bias	Low risk	None were identified.

Hodgson 2016

Methods	Design: randomised, placebo-controlled, parallel-group trial
Participants	Number assigned: 44 adults and elderly (macrolide n = 22, placebo n = 22) Age in years (mean ± SD): macrolide: 59.6 ± 11.0, placebo: 56.9 ± 9.0 Setting: respiratory clinics
Interventions	Indication: chronic cough Type of macrolide: azithromycin Route: per oral Dose: 500 mg daily for 3 days, followed by 250 mg 3 times/week Duration of treatment: 59 days Total treatment dose: 7500 mg
Outcomes	Adverse events stated as an outcome in trial registration/protocol/paper: yes Adverse events ascertainment: unclear (ECG and phlebotomy prior to study entry) Adverse events: data reported Antimicrobial resistance: not reported Death: not reported
Funding sources	Study supported by a National Institute for Health Research Biomedical Research fellowship
Notes	Concomitant medication: yes

Hodgson 2016 (Continued)

<i>Risk of bias</i>		
Bias	Authors' judgement	Support for judgement
Random sequence generation (selection bias)	Low risk	Computer-generated randomisation
Allocation concealment (selection bias)	Low risk	Central allocation
Blinding of participants and personnel (performance bias) All outcomes	Low risk	Identical-appearing placebo
Blinding of outcome assessment (detection bias) All outcomes	Low risk	Participants and clinicians blinded.
Incomplete outcome data (attrition bias) All outcomes	Low risk	Low dropout, similar across groups. Reasons given.
Selective reporting (reporting bias)	Low risk	Adverse events stated as an outcome. Unclear ascertainment. However, adverse events reported
Other bias	Low risk	None were identified.

Hooton 1990

Methods	Design: randomised, placebo-controlled, parallel-group trial
Participants	Number assigned: 87 adults (macrolide n = 36, placebo n = 41) Age in years (mean ± SD): macrolide: 26 ± 6, placebo: 29 ± 8 Setting: secondary care
Interventions	Indication: non-gonococcal urethritis Type of macrolide: erythromycin estolate Route: per oral Dose per day: 1000 mg Duration of treatment: 21 days Total treatment dose: 21,000 mg
Outcomes	Adverse events stated as an outcome in trial registration/protocol/paper: no Adverse events ascertainment: unclear Adverse events: data reported Antimicrobial resistance: not reported Death: not reported
Funding sources	None stated. Erythromycin and placebo were provided by The Upjohn Company

Hooton 1990 (Continued)

Notes	Concomitant medication: unclear	
Risk of bias		
Bias	Authors' judgement	Support for judgement
Random sequence generation (selection bias)	Low risk	Random numbers table used.
Allocation concealment (selection bias)	Unclear risk	Allocation not described.
Blinding of participants and personnel (performance bias) All outcomes	Low risk	Identical-appearing placebo
Blinding of outcome assessment (detection bias) All outcomes	Low risk	Participants and clinicians blinded.
Incomplete outcome data (attrition bias) All outcomes	Low risk	Low dropout, similar across groups
Selective reporting (reporting bias)	Low risk	Adverse events not stated as an outcome. Unclear ascertainment, although follow-up visits scheduled. Adverse events reported
Other bias	Low risk	None were identified.

Hyde 2001

Methods	Design: randomised, placebo-controlled, parallel-group trial
Participants	Number assigned: 147 adults (macrolide n = 73, placebo n = 74) Age in years (mean (range)): macrolide: 44 (25 to 63), placebo: 46 (19 to 64) Setting: secondary care
Interventions	Indication: <i>Mycoplasma pneumoniae</i> prophylaxis Type of macrolide: azithromycin Route: per oral Dose: 500 mg on day 1, followed by 250 mg on days 2 to 5 Duration of treatment: 5 days Total treatment dose: 1500 mg
Outcomes	Adverse events stated as an outcome in trial registration/protocol/paper: no Adverse events ascertainment: unclear Adverse events: data reported Antimicrobial resistance: not reported Death: not reported

Hyde 2001 (Continued)

Funding sources	None stated. Authors acknowledge supplying company (Pfizer).	
Notes	Concomitant medication: unclear	
<i>Risk of bias</i>		
Bias	Authors' judgement	Support for judgement
Random sequence generation (selection bias)	Unclear risk	Sequence generation not described.
Allocation concealment (selection bias)	Unclear risk	Allocation not described.
Blinding of participants and personnel (performance bias) All outcomes	Low risk	Identical-appearing placebo
Blinding of outcome assessment (detection bias) All outcomes	Low risk	Residents and staff blinded.
Incomplete outcome data (attrition bias) All outcomes	Low risk	Low dropout, similar across groups
Selective reporting (reporting bias)	Low risk	Adverse events not stated as an outcome, unclear ascertainment. However, adverse events reported
Other bias	Low risk	None were identified.

Ikeoka 2007

Methods	Design: randomised, placebo-controlled, parallel-group trial
Participants	Number assigned: 90 adults and elderly (macrolide n = 42, placebo n = 40, excluded n = 8) Age in years (mean ± SD): macrolide: 62 ± 10, placebo: 59 ± 9 Setting: secondary care
Interventions	Indication: stable coronary disease Type of macrolide: azithromycin Route: per oral Dose: 500 mg x 1 for 3 days in week 1, followed by 500 mg x 1 weekly for 12 weeks, then 500 mg x 1 for 3 days in week 14 Duration of treatment: 14 weeks Total treatment dose: 9000 mg

Ikeoka 2007 (Continued)

Outcomes	Adverse events stated as an outcome in trial registration/protocol/paper: unclear Adverse events ascertainment: participants asked + clinical examination Adverse events: data reported Antimicrobial resistance: not reported Death: data reported	
Funding sources	None stated. Authors acknowledge supplying company (Pfizer).	
Notes	Concomitant medication: yes	
<i>Risk of bias</i>		
Bias	Authors' judgement	Support for judgement
Random sequence generation (selection bias)	Low risk	Computer-generated, block randomisation
Allocation concealment (selection bias)	Low risk	Central allocation
Blinding of participants and personnel (performance bias) All outcomes	Low risk	Identical-appearing placebo used.
Blinding of outcome assessment (detection bias) All outcomes	Low risk	Participants and clinicians blinded.
Incomplete outcome data (attrition bias) All outcomes	Low risk	Low dropout, similar across groups
Selective reporting (reporting bias)	Low risk	Adverse events not stated clearly as an outcome. However, standardised ascertainment and adverse events reported
Other bias	Low risk	None were identified.

Jablonowski 1997

Methods	Design: randomised, placebo-controlled, parallel-group trial
Participants	Number assigned: 682 adults (macrolide n = 341, placebo n = 341) Age in years (range): 20 to 60 Setting: multicentre trial
Interventions	Indication: mycobacterium avium-intracellulare complex prophylaxis in HIV-infected individuals Type of macrolide: clarithromycin Route: per oral

	Dose per day: 1000 mg Duration of treatment: N/A Total treatment dose: N/A	
Outcomes	Adverse events stated as an outcome in trial registration/protocol/paper: no Adverse events ascertainment: unclear Adverse events: not reported Antimicrobial resistance: no surveillance system was used to study the emergence of resistant bacteria. However, authors state that there were no reports of infections with clarithromycin-resistant organisms during the study, and no pneumonia due to a clarithromycin-resistant organism was observed Death: data reported	
Funding sources	None stated.	
Notes	Concomitant medication: yes	
<i>Risk of bias</i>		
Bias	Authors' judgement	Support for judgement
Random sequence generation (selection bias)	Unclear risk	Sequence generation not described.
Allocation concealment (selection bias)	Unclear risk	Allocation not described.
Blinding of participants and personnel (performance bias) All outcomes	Unclear risk	Unclear if identical-appearing placebo was used
Blinding of outcome assessment (detection bias) All outcomes	Low risk	Only report on objective outcomes, blinding not relevant
Incomplete outcome data (attrition bias) All outcomes	Low risk	Low dropout, similar across groups
Selective reporting (reporting bias)	High risk	Adverse events not stated as an outcome, unclear ascertainment, adverse events not reported
Other bias	Low risk	None were identified.

Jackson 1999

Methods	Design: randomised, placebo-controlled, parallel-group trial	
Participants	Number assigned: 88 adults and elderly (macrolide n = 44, placebo n = 44) Age in years (mean (range)): 57 (37 to 79) Setting: unclear	
Interventions	Indication: coronary artery disease Type of macrolide: azithromycin Route: per oral Dose: 500 mg on days 1 and 2, then 250 mg on days 3 to 28 Duration of treatment: 28 days Total treatment dose: 8000 mg	
Outcomes	Adverse events stated as an outcome in trial registration/protocol/paper: yes Adverse events ascertainment: participant asked Adverse events: data reported Antimicrobial resistance: not reported Death: not reported	
Funding sources	None stated. Authors acknowledge supplying company (Pfizer Inc)	
Notes	Concomitant medication: yes	
<i>Risk of bias</i>		
Bias	Authors' judgement	Support for judgement
Random sequence generation (selection bias)	Unclear risk	Sequence generation not described.
Allocation concealment (selection bias)	Unclear risk	Allocation not described.
Blinding of participants and personnel (performance bias) All outcomes	Low risk	Placebo not described in detail. However, active treatment and placebo were formulated by the same company
Blinding of outcome assessment (detection bias) All outcomes	Low risk	Participants and clinicians blinded.
Incomplete outcome data (attrition bias) All outcomes	Low risk	Low dropout, similar across groups
Selective reporting (reporting bias)	Low risk	Adverse events stated as an outcome, standardised ascertainment, adverse events reported
Other bias	Low risk	None were identified.

Methods	Design: randomised, placebo-controlled, parallel-group trial	
Participants	Number assigned: 4373 adults and elderly (macrolide n = 2172, placebo n = 2201) Age in years (mean ± SD): macrolide: 65.4 ± 10.3, placebo: 65.2 ± 10.4 Setting: secondary care	
Interventions	Indication: stable coronary heart disease Type of macrolide: clarithromycin Route: per oral Dose per day: 500 mg Duration of treatment: 14 days Total treatment dose: 7000 mg	
Outcomes	Adverse events stated as an outcome in trial registration/protocol/paper: yes Adverse events ascertainment: participant diary used Adverse events: data reported Antimicrobial resistance: not reported Death: data reported	
Funding sources	Study supported by the Danish Heart Foundation, Copenhagen Hospital Corporation, Danish Research Council, and 1991 Pharmacy Foundation. Authors acknowledge supplying company (Abbott Laboratories)	
Notes	Concomitant medication: yes	
<i>Risk of bias</i>		
Bias	Authors' judgement	Support for judgement
Random sequence generation (selection bias)	Low risk	Central computer-generated randomisation
Allocation concealment (selection bias)	Low risk	Central allocation
Blinding of participants and personnel (performance bias) All outcomes	Low risk	Identical-appearing placebo
Blinding of outcome assessment (detection bias) All outcomes	Low risk	Participants and clinicians blinded, death is an objective outcome
Incomplete outcome data (attrition bias) All outcomes	Low risk	About 1% in each group did not return the participant diary.
Selective reporting (reporting bias)	Low risk	Adverse events stated as an outcome, standardised ascertainment, and adverse events reported

Jespersen 2006 (Continued)

Other bias	Low risk	None were identified.
------------	----------	-----------------------

Joensen 2008

Methods	Design: randomised, placebo-controlled, parallel-group trial
Participants	Number assigned: 507 adults and elderly (macrolide n = 250, placebo n = 257) Age in years (mean \pm SD): macrolide: 64.8 \pm 8.8, placebo: 66.6 \pm 10.1 Setting: secondary care
Interventions	Indication: peripheral arterial disease Type of macrolide: roxithromycin Route: per oral Dose per day: 300 mg Duration of treatment: 28 days Total treatment dose: 8400 mg
Outcomes	Adverse events stated as an outcome in trial registration/protocol/paper: unclear Adverse events ascertainment: participant asked Adverse events: data reported Antimicrobial resistance: not reported Death: data reported (primary outcome)
Funding sources	Study supported by the Danish Heart Foundation, the Rosa and Asta Jensen Foundation, the Danish Medical Research Council, and the Health Department of Viborg County
Notes	Concomitant medication: yes

Risk of bias

Bias	Authors' judgement	Support for judgement
Random sequence generation (selection bias)	Low risk	Computer-generated randomisation
Allocation concealment (selection bias)	Low risk	Nurses at the department gave participants a glass of pills (unaware of content)
Blinding of participants and personnel (performance bias) All outcomes	Low risk	Identical-appearing placebo
Blinding of outcome assessment (detection bias) All outcomes	Low risk	Nurse, other team members, and participants blinded. Death is an objective outcome
Incomplete outcome data (attrition bias) All outcomes	Low risk	None lost to follow-up

Joensen 2008 (Continued)

Selective reporting (reporting bias)	Low risk	Adverse events not clearly stated as an outcome. However, standardised ascertainment and adverse events reported
Other bias	Low risk	None were identified.

Johnston 2016

Methods	Design: randomised, placebo-controlled, parallel-group trial	
Participants	Number assigned: 199 adults (macrolide n = 97, placebo n = 102) Age in years (median (IQR)): macrolide: 39.1 (28.9 to 49.5), placebo: 36.2 (25.4 to 49.3) Setting: 30 secondary care hospitals and 1 primary centre	
Interventions	Indication: acute asthma exacerbation Type of macrolide: azithromycin Route: per oral Dose per day: 500 mg Duration of treatment: 3 days Total treatment dose: 1500 mg	
Outcomes	Adverse events stated as an outcome in trial registration/protocol/paper: unclear Adverse events ascertainment: participant diary used Adverse events: data reported Antimicrobial resistance: not reported Death: not reported	
Funding sources	Study funded by the Efficacy and Mechanisms Evaluation programme of the Medical Research Council, in partnership with the National Institute for Health Research	
Notes	Concomitant medication: yes	
<i>Risk of bias</i>		
Bias	Authors' judgement	Support for judgement
Random sequence generation (selection bias)	Low risk	Computer-generated randomisation
Allocation concealment (selection bias)	Low risk	ID numbers assigned sequentially.
Blinding of participants and personnel (performance bias) All outcomes	Low risk	Identical-appearing placebo used.

Blinding of outcome assessment (detection bias) All outcomes	Low risk	Participants and clinicians blinded.
Incomplete outcome data (attrition bias) All outcomes	Unclear risk	Unclear how many participants included in safety assessments, numbers not stated. However, authors report that 80% attended all follow-up visits
Selective reporting (reporting bias)	Low risk	Adverse events not clearly stated as an outcome. However, standardised ascertainment and adverse events are reported
Other bias	Low risk	None were identified.

Jun 2014

Methods	Design: randomised, placebo-controlled, parallel-group trial	
Participants	Number assigned: 116 adults and elderly (macrolide n = 58, placebo n = 58) Age in years (mean ± SD): macrolide: 56.6 ± 10.3, placebo: 59 ± 11.6 Setting: secondary care	
Interventions	Indication: subtotal gastrectomy Type of macrolide: erythromycin lactobionate Route: intravenous Dose per day: 125 mg Duration of treatment: 1 day Total treatment dose: 125 mg	
Outcomes	Adverse events stated as an outcome in trial registration/protocol/paper: yes Adverse events ascertainment: unclear Adverse events: data reported Antimicrobial resistance: not reported Death: not reported	
Funding sources	Study supported by Business of Globalization for Science and Technology, Seoul, Republic of South Korea	
Notes	Concomitant medication: unclear	
<i>Risk of bias</i>		
Bias	Authors' judgement	Support for judgement
Random sequence generation (selection bias)	Low risk	Computer-generated randomisation

Jun 2014 (Continued)

Allocation concealment (selection bias)	Low risk	Sequentially numbered, sealed envelopes
Blinding of participants and personnel (performance bias) All outcomes	Low risk	Both groups received infusion of saline (+/- antibiotics).
Blinding of outcome assessment (detection bias) All outcomes	Low risk	Participants and clinicians blinded.
Incomplete outcome data (attrition bias) All outcomes	Low risk	No dropouts
Selective reporting (reporting bias)	Unclear risk	Adverse events not stated as an outcome and unclear ascertainment. Some adverse events reported (nausea, vomiting)
Other bias	Low risk	None were identified.

Kachler 2005

Methods	Design: randomised, placebo-controlled, parallel-group trial	
Participants	Number assigned: 327 adults and elderly (macrolide n = 165, placebo n = 162) Age in years (mean ± SD): macrolide: 62 ± 16, placebo: 63 ± 14 Setting: secondary care	
Interventions	Indication: coronary artery disease Type of macrolide: roxithromycin Route: per oral Dose per day: 300 mg Duration of treatment: 42 days Total treatment dose: 12,600 mg	
Outcomes	Adverse events stated as an outcome in trial registration/protocol/paper: no Adverse events ascertainment: unclear Adverse events: incomplete reporting, author contacted Antimicrobial resistance: not reported Death: data reported	
Funding sources	Study supported by Aventis Pharma GmbH, Germany.	
Notes	Concomitant medication: yes	
<i>Risk of bias</i>		
Bias	Authors' judgement	Support for judgement

Kachler 2005 (Continued)

Random sequence generation (selection bias)	Unclear risk	Sequence generation not described.
Allocation concealment (selection bias)	Unclear risk	Allocation not described.
Blinding of participants and personnel (performance bias) All outcomes	Unclear risk	Unclear if identical-appearing placebo was used
Blinding of outcome assessment (detection bias) All outcomes	Low risk	No adverse events reported, death is an objective outcome.
Incomplete outcome data (attrition bias) All outcomes	Low risk	No dropouts
Selective reporting (reporting bias)	High risk	Adverse events not stated as an outcome, unclear ascertainment, incomplete reporting of adverse events
Other bias	Low risk	None were identified.

Kaiser 2001

Methods	Design: randomised, placebo-controlled, parallel-group trial
Participants	Number assigned: 269 adults and elderly (macrolide n = 133, placebo n = 132, excluded n = 4) Age in years (median (range)): 35 (18 to 93) Setting: secondary care
Interventions	Indication: common cold and acute rhinosinusitis Type of macrolide: azithromycin Route: per oral Dose per day: 500 mg Duration of treatment: 3 days Total treatment dose: 1500 mg
Outcomes	Adverse events stated as an outcome in trial registration/protocol/paper: unclear Adverse events ascertainment: participant asked Adverse events: data reported Antimicrobial resistance: not reported Death: not reported
Funding sources	Study supported by a grant from Pfizer AG, Switzerland.
Notes	Concomitant medication: yes

Kaiser 2001 (Continued)

<i>Risk of bias</i>		
Bias	Authors' judgement	Support for judgement
Random sequence generation (selection bias)	Unclear risk	Sequence generation not described.
Allocation concealment (selection bias)	Unclear risk	Allocation not described.
Blinding of participants and personnel (performance bias) All outcomes	Low risk	Identical-appearing placebo used.
Blinding of outcome assessment (detection bias) All outcomes	Low risk	Participants and clinicians blinded.
Incomplete outcome data (attrition bias) All outcomes	Low risk	Low dropout
Selective reporting (reporting bias)	Unclear risk	Adverse events not clearly stated as an outcome and unclear ascertainment. However, gastrointestinal adverse events reported
Other bias	Low risk	None were identified.

Kalliafas 1996

Methods	Design: randomised, placebo-controlled, parallel-group trial
Participants	Number assigned: 57 adults and elderly (macrolide n = 31, placebo n = 26) Age in years (mean (range)): macrolide: 54.7 (19 to 84), placebo: 57.8 (19 to 86) Setting: secondary care
Interventions	Indication: critically ill individuals assessed as needing nutrition support Type of macrolide: erythromycin lactobionate Route: intravenous Dose per day: 200 mg Duration of treatment: 1 day Total treatment dose: 200 mg
Outcomes	Adverse events stated as an outcome in trial registration/protocol/paper: no Adverse events ascertainment: unclear Adverse events: not reported Antimicrobial resistance: not reported Death: not reported
Funding sources	None stated.

Kalliafas 1996 (Continued)

Notes	Concomitant medication: unclear	
Risk of bias		
Bias	Authors' judgement	Support for judgement
Random sequence generation (selection bias)	Low risk	Random number table used.
Allocation concealment (selection bias)	Low risk	Central allocation
Blinding of participants and personnel (performance bias) All outcomes	Low risk	Saline used as placebo.
Blinding of outcome assessment (detection bias) All outcomes	Low risk	No reporting of relevant outcomes. Participants and clinicians blinded
Incomplete outcome data (attrition bias) All outcomes	Low risk	No dropouts
Selective reporting (reporting bias)	High risk	Adverse events not stated as an outcome, unclear ascertainment, adverse events not reported
Other bias	Low risk	None were identified.

Karlsson 2009

Methods	Design: randomised, placebo-controlled, parallel-group trial
Participants	Number assigned: 247 elderly (macrolide n = 122, placebo n = 125) Age in years (median (IQR)): macrolide: 71 (67 to 74), placebo: 71 (67 to 76) Setting: secondary care
Interventions	Indication: abdominal aortic aneurysms Type of macrolide: azithromycin Route: per oral Dose per day: 600 mg x 1 daily for 3 days, then 600 mg once weekly for 15 weeks Duration of treatment: 16 weeks Total treatment dose: 10,800 mg
Outcomes	Adverse events stated as an outcome in trial registration/protocol/paper: no Adverse events ascertainment: unclear Adverse events: data reported Antimicrobial resistance: not reported Death: data reported

Karlsson 2009 (Continued)

Funding sources	Study supported by County of Gävleborg Research and Development Center, Gore Swedish Research Foundation, Pfizer AB Sweden, Schyberg medical research fund, and Zoega medical research fund	
Notes	Concomitant medication: yes	
<i>Risk of bias</i>		
Bias	Authors' judgement	Support for judgement
Random sequence generation (selection bias)	Low risk	Block randomisation
Allocation concealment (selection bias)	Low risk	Central allocation
Blinding of participants and personnel (performance bias) All outcomes	Low risk	Identical-appearing placebo
Blinding of outcome assessment (detection bias) All outcomes	Low risk	Participants and clinicians blinded. Death is an objective outcome
Incomplete outcome data (attrition bias) All outcomes	Low risk	1 person in each group was lost to follow-up.
Selective reporting (reporting bias)	High risk	Adverse events not stated as an outcome, unclear ascertainment, and only non-specific adverse events are reported on
Other bias	Low risk	None were identified.

Kathariya 2014

Methods	Design: randomised, placebo-controlled, parallel-group trial
Participants	Number assigned: 100 adults (macrolide n = 50, placebo n = 50) Age in years (mean ± SD): macrolide: 39.3 ± 7.4, placebo: 37.4 ± 7.3 Setting: dental care
Interventions	Indication: chronic periodontitis Type of macrolide: clarithromycin Route: topical Dose per day: 0.5% gel once Duration of treatment: 1 day Total treatment dose: N/A

Kathariya 2014 (Continued)

Outcomes	Adverse events stated as an outcome in trial registration/protocol/paper: unclear Adverse events ascertainment: participant asked Adverse events: states that no adverse events were observed or reported Antimicrobial resistance: not reported Death: not reported	
Funding sources	Self funded project	
Notes	Concomitant medication: unclear	
<i>Risk of bias</i>		
Bias	Authors' judgement	Support for judgement
Random sequence generation (selection bias)	Low risk	Computer-generated randomisation
Allocation concealment (selection bias)	Low risk	Allocation done by a study co-ordinator not involved in the clinical treatment/assessments
Blinding of participants and personnel (performance bias) All outcomes	Low risk	Identical-appearing placebo
Blinding of outcome assessment (detection bias) All outcomes	Low risk	Participants and clinicians blinded.
Incomplete outcome data (attrition bias) All outcomes	Low risk	2 participants lost to follow-up in placebo group: 1 migrated and 1 was unwilling to continue
Selective reporting (reporting bias)	Low risk	Adverse events not clearly stated as an outcome. However, standardised ascertainment and states that no adverse events were observed or reported
Other bias	Low risk	None were identified.

Kaul 2004

Methods	Design: randomised, placebo-controlled, parallel-group trial
Participants	Number assigned: 466 adults (macrolide n = 230, placebo n = 236) Age in years (mean \pm SD): macrolide: 29.1 \pm 7.8, placebo: 28.1 \pm 7.7 Setting: urban slum area of Nairobi, Kenya

Interventions	Indication: prevention of sexually transmitted infections and HIV-1 infection Type of macrolide: azithromycin Route: per oral Dose: 1000 mg once a month Duration of treatment: 26 months (on average) Total treatment dose: 26,000 mg (on average)	
Outcomes	Adverse events stated as an outcome in trial registration/protocol/paper: no Adverse events ascertainment: unclear Adverse events: data reported Antimicrobial resistance: not reported Death: data reported	
Funding sources	Study supported by the Rockefeller Foundation, the European Commission, the Canada Research Chairs Program, Ontario HIV Treatment Network, the Canadian Institutes of Health Research, and the Canadian Infectious Disease Society. Authors acknowledge supplying company (Pfizer Inc)	
Notes	Concomitant medication: yes	
<i>Risk of bias</i>		
Bias	Authors' judgement	Support for judgement
Random sequence generation (selection bias)	Low risk	Block randomisation
Allocation concealment (selection bias)	Low risk	Clinic staff assigned study numbers consecutively at enrolment
Blinding of participants and personnel (performance bias) All outcomes	Low risk	Identical-appearing placebo
Blinding of outcome assessment (detection bias) All outcomes	Low risk	Participants and clinicians blinded. Death is an objective outcome
Incomplete outcome data (attrition bias) All outcomes	Low risk	> 20% lost to follow-up after 2 years in the 2 groups, but adverse events as a source of dropout reported
Selective reporting (reporting bias)	Unclear risk	Adverse events not stated as an outcome, unclear ascertainment. However, adverse events considered to be possibly or likely related to treatments are reported on
Other bias	Low risk	None were identified.

Methods	Design: cluster-randomised placebo-controlled trial	
Participants	Number assigned: 1533 communities (macrolide n = 767 communities (97,047 children), placebo n = 766 communities (93,191 children), excluded n = 20 communities, declined n = 1 community) Age in months (range): 1 to 59 Setting: communities in Malawi, Niger, and Tanzania	
Interventions	Indication: mass distribution of antibiotics to reduce mortality Type of macrolide: azithromycin Route: per oral Dose: minimum 20 mg/kg once. Repeated twice yearly Duration of treatment: 4 years Total treatment dose: N/A	
Outcomes	Adverse events stated as an outcome in trial registration/protocol/paper: unclear Ascertainment of adverse events: parents asked Adverse event: data reported Antimicrobial resistance: not reported Death: data reported	
Funding sources	Supported by a grant from the Bill & Melinda Gates Foundation. Pfizer provided both the azithromycin and the placebo	
Notes	Concomitant medication: unclear	
<i>Risk of bias</i>		
Bias	Authors' judgement	Support for judgement
Random sequence generation (selection bias)	Low risk	Central computer-generated randomisation
Allocation concealment (selection bias)	Low risk	Central allocation
Blinding of participants and personnel (performance bias) All outcomes	Low risk	Identical-appearing placebo
Blinding of outcome assessment (detection bias) All outcomes	Low risk	Blinding of participants, observers, and investigators
Incomplete outcome data (attrition bias) All outcomes	Low risk	Reasons for exclusion of 20 communities explained, no communities were lost to follow-up after the initial census
Selective reporting (reporting bias)	High risk	Unclear if adverse events were stated as an outcome, standardised ascertainment. Re-

Keenan 2018 (Continued)

		port on very few adverse events in a large trial population
Other bias	Low risk	None were identified.

Kenyon 2001a

Methods	Design: randomised, placebo-controlled, factorial trial
Participants	Number assigned: 3180 adults (macrolide n = 1611, placebo n = 1569) Age in years (mean \pm SD): macrolide: 26.5 \pm 6.1, placebo: 26.7 \pm 5.7 Setting: secondary care
Interventions	Indication: spontaneous preterm labour Type of macrolide: erythromycin Route: per oral Dose per day: 1000 mg Duration of treatment: 10 days (or until delivery) Total treatment dose: 10,000 mg (maximum)
Outcomes	Adverse events stated as an outcome in trial registration/protocol/paper: no Adverse events ascertainment: unclear Adverse events: incomplete reporting, author contacted Antimicrobial resistance: not reported Death: report on death of babies born to women with preterm labour
Funding sources	Study supported by the UK Medical Research Council. Authors acknowledge supplying company (Parke-Davis)
Notes	Concomitant medication: yes

Risk of bias

Bias	Authors' judgement	Support for judgement
Random sequence generation (selection bias)	Low risk	Computer-generated randomisation
Allocation concealment (selection bias)	Low risk	Each woman was assigned a sequentially numbered study-drug pack
Blinding of participants and personnel (performance bias) All outcomes	Low risk	Identical-appearing placebo
Blinding of outcome assessment (detection bias) All outcomes	Low risk	Participants, clinicians, and trial staff blinded.

Kenyon 2001a (Continued)

Incomplete outcome data (attrition bias) All outcomes	Low risk	Low dropout, similar across groups (note 50% completion at 7 years follow-up)
Selective reporting (reporting bias)	High risk	Adverse events not stated as an outcome, unclear ascertainment, and adverse events not reported
Other bias	Low risk	None were identified.

Kenyon 2001b

Methods	Design: randomised, placebo-controlled, factorial trial	
Participants	Number assigned: 2422 adults (macrolide n = 1197, placebo n = 1225) Age in years (mean ± SD): macrolide: 27.5 ± 6.1, placebo: 27.9 ± 6.1 Setting: secondary care	
Interventions	Indication: preterm pre-labour rupture of foetal membranes Type of macrolide: erythromycin Route: per oral Dose per day: 1000 mg Duration of treatment: 10 days (or until delivery) Total treatment dose: 10,000 (maximum)	
Outcomes	Adverse events stated as an outcome in trial registration/protocol/paper: no Adverse events ascertainment: unclear Adverse events: incomplete reporting, author contacted Antimicrobial resistance: not reported Death: report on death of babies born to women with PPRoM	
Funding sources	Study supported by the UK Medical Research Council. Authors acknowledge supplying company (Parke-Davis)	
Notes	Concomitant medication: yes	
<i>Risk of bias</i>		
Bias	Authors' judgement	Support for judgement
Random sequence generation (selection bias)	Low risk	Computer-generated randomisation
Allocation concealment (selection bias)	Low risk	Each woman was assigned a sequentially numbered study-drug pack

Kenyon 2001b (Continued)

Blinding of participants and personnel (performance bias) All outcomes	Low risk	Identical-appearing placebo
Blinding of outcome assessment (detection bias) All outcomes	Low risk	Participants, clinicians, and trial staff blinded.
Incomplete outcome data (attrition bias) All outcomes	Low risk	Low dropout, similar across groups (69% completion at 7 years follow-up)
Selective reporting (reporting bias)	High risk	Adverse events not stated as an outcome, unclear ascertainment. Most adverse events presented as a total, and it was not possible to determine how many there were in each of the 4 groups (erythromycin, erythromycin and co-amoxiclav, co-amoxiclav, or placebo)
Other bias	Low risk	None were identified.

Kim 2004

Methods	Design: randomised, placebo-controlled, parallel-group trial
Participants	Number assigned: 129 adults and elderly (macrolide n = 64, placebo n = 65) Age in years (mean ± SD): macrolide: 60.0 ± 10.0, placebo: 59.6 ± 10.1 Setting: secondary care
Interventions	Indication: acute coronary syndrome who underwent PCI Type of macrolide: azithromycin Route: per oral Dose: 500 mg daily for 3 days before and after PCI, followed by 500 mg/week Duration of treatment: 3 weeks Total treatment dose: 4000 mg
Outcomes	Adverse events stated as an outcome in trial registration/protocol/paper: unclear Adverse events ascertainment: clinical examination (lab tests) Adverse events: incomplete reporting, author contacted Antimicrobial resistance: not reported Death: data reported
Funding sources	Not stated
Notes	Concomitant medication: yes
Risk of bias	

Kim 2004 (Continued)

Bias	Authors' judgement	Support for judgement
Random sequence generation (selection bias)	Unclear risk	Sequence generation not described.
Allocation concealment (selection bias)	Unclear risk	Allocation not described.
Blinding of participants and personnel (performance bias) All outcomes	Unclear risk	Unclear if matching placebo used.
Blinding of outcome assessment (detection bias) All outcomes	Low risk	No adverse events reported, death is an objective outcome.
Incomplete outcome data (attrition bias) All outcomes	Low risk	12 months follow-up in 95% of participants.
Selective reporting (reporting bias)	High risk	Adverse events not stated clearly as an outcome, unclear ascertainment, adverse events not reported (only adverse cardiac outcomes are reported on)
Other bias	Low risk	None were identified.

King 1996

Methods	Design: randomised, placebo-controlled, parallel-group trial
Participants	Number assigned: 91 adults (macrolide n = 49, placebo n = 42) Age in years (mean \pm SD): macrolide: 36.0 \pm 13, placebo: 38.2 \pm 14.5 Setting: primary care
Interventions	Indication: acute bronchitis Type of macrolide: erythromycin Route: per oral Dose per day: 1000 mg Duration of treatment: 10 days Total treatment dose: 10,000 mg
Outcomes	Adverse events stated as an outcome in trial registration/protocol/paper: unclear Adverse events ascertainment: participant asked Adverse events: data reported Antimicrobial resistance: not reported Death: not reported

King 1996 (Continued)

Funding sources	Study supported by the Division of Primary Care of the Agency for Health Care Policy and Research. Authors acknowledge supplying company (Parke-Davis, Morris Plane, New Jersey)	
Notes	Concomitant medication: yes	
Risk of bias		
Bias	Authors' judgement	Support for judgement
Random sequence generation (selection bias)	Low risk	Random number table.
Allocation concealment (selection bias)	Unclear risk	Allocation not described.
Blinding of participants and personnel (performance bias) All outcomes	Low risk	Identical-appearing placebo.
Blinding of outcome assessment (detection bias) All outcomes	Low risk	Blinding of participants and clinicians.
Incomplete outcome data (attrition bias) All outcomes	Unclear risk	> 20% lost to follow-up, unclear from which groups.
Selective reporting (reporting bias)	Low risk	Adverse events were stated clearly as an outcome. Standardised ascertainment and adverse events presented
Other bias	Low risk	None were reported.

Klebanoff 1995

Methods	Design: randomised, placebo-controlled, parallel-group trial
Participants	Number assigned: 938 women (macrolide n = 469, placebo n = 469) Age in years: N/A Setting: secondary care
Interventions	Indication: pregnant women colonised with group B streptococci Type of macrolide: erythromycin base Route: per oral Dose per day: 999 mg Duration of treatment: 10 weeks or until the end of the 35th week of pregnancy, whichever came first Total treatment dose: 69,930 mg (maximum)

Klebanoff 1995 (Continued)

Outcomes	Adverse events stated as an outcome in trial registration/protocol/paper: unclear Adverse events ascertainment: spontaneously Adverse events: data reported Antimicrobial resistance: not reported Death: report on death in babies of mothers treated	
Funding sources	Study supported by the National Institutes of Health. Authors acknowledge supplying company (The Upjohn Company)	
Notes	Concomitant medication: yes	
<i>Risk of bias</i>		
Bias	Authors' judgement	Support for judgement
Random sequence generation (selection bias)	Low risk	Computer-generated randomisation
Allocation concealment (selection bias)	Low risk	Central allocation
Blinding of participants and personnel (performance bias) All outcomes	Low risk	Identical-appearing placebo
Blinding of outcome assessment (detection bias) All outcomes	Low risk	Pregnant women and clinicians blinded.
Incomplete outcome data (attrition bias) All outcomes	Low risk	Less than 1% of women not included in reporting of adverse events
Selective reporting (reporting bias)	Unclear risk	Adverse events not stated clearly as an outcome. Standardised ascertainment. However, adverse events not presented clearly
Other bias	Low risk	None were identified.

Kneyber 2008

Methods	Design: randomised, placebo-controlled, parallel-group trial
Participants	Number assigned: 71 children (macrolide n = 32, placebo n = 39) Age in months (mean (IQR)): macrolide: 3.0 (1.0 to 4.0), placebo: 3.6 (1.0 to 6.0) Setting: secondary care
Interventions	Indication: respiratory syncytial virus lower respiratory tract disease Type of macrolide: azithromycin

Kneyber 2008 (Continued)

	Route: per oral Dose per day: 10 mg/kg Duration of treatment: 3 days Total treatment dose: 276 mg (mean weight in macrolide group used)	
Outcomes	Adverse events stated as an outcome in trial registration/protocol/paper: no Adverse events ascertainment: unclear Adverse events: not reported Antimicrobial resistance: not reported Death: not reported	
Funding sources	None stated.	
Notes	Concomitant medication: yes	
<i>Risk of bias</i>		
Bias	Authors' judgement	Support for judgement
Random sequence generation (selection bias)	Low risk	Block randomisation
Allocation concealment (selection bias)	Low risk	Central allocation
Blinding of participants and personnel (performance bias) All outcomes	Low risk	Identical-appearing placebo
Blinding of outcome assessment (detection bias) All outcomes	Low risk	No relevant outcomes reported. Children, parents, and clinicians blinded
Incomplete outcome data (attrition bias) All outcomes	Low risk	1 child in placebo group dropped out.
Selective reporting (reporting bias)	Unclear risk	Adverse events not stated as an outcome, unclear ascertainment, and no reporting of adverse events
Other bias	Low risk	None were identified.

Kostadima 2004

Methods	Design: randomised, placebo-controlled, 3-armed trial
Participants	Number assigned: 75 adults (macrolide (twice a day) n = 25, macrolide (3 times a day) n = 25, placebo n = 25) Age in years (mean \pm SD): macrolide (twice a day): 48 \pm 16, macrolide (3 times a day): 42 \pm 12, placebo: 41 \pm 16

	Setting: secondary care	
Interventions	Indication: asthma Type of macrolide: clarithromycin Route: per oral Dose per day: arm 1: 500 mg, arm 2: 750 mg Duration of treatment: 8 weeks Total treatment dose: arm 1: 28,000 mg, arm 2: 42,000 mg	
Outcomes	Adverse events stated as an outcome in trial registration/protocol/paper: unclear Adverse events ascertainment: clinical examination (lab tests) Adverse events: incomplete reporting, author contacted Antimicrobial resistance: not reported Death: not reported	
Funding sources	None stated.	
Notes	Concomitant medication: yes	
<i>Risk of bias</i>		
Bias	Authors' judgement	Support for judgement
Random sequence generation (selection bias)	Unclear risk	Sequence generation not described.
Allocation concealment (selection bias)	Low risk	Allocation done by an independent nurse.
Blinding of participants and personnel (performance bias) All outcomes	Unclear risk	States that the placebo tablets were indistinguishable from the clarithromycin tablets. However, there are 2 active groups with 2 or 3 doses/day, unclear how many placebo tablets/day
Blinding of outcome assessment (detection bias) All outcomes	Low risk	No relevant outcomes reported.
Incomplete outcome data (attrition bias) All outcomes	Low risk	Low dropout, reasons given
Selective reporting (reporting bias)	High risk	Adverse events not stated clearly as an outcome. States that laboratory assessment was done, however values/changes not reported. Incomplete reporting of adverse events
Other bias	Low risk	None were identified.

Kraft 2002

Methods	Design: randomised, placebo-controlled, parallel-group trial
Participants	Number assigned: 52 adults (macrolide n = 26, placebo n = 26) Age in years (mean \pm SD): 33.4 \pm 1.2 Setting: unclear
Interventions	Indication: asthma Type of macrolide: clarithromycin Route: per oral Dose per day: 1000 mg Duration of treatment: 6 weeks Total treatment dose: 42,000 mg
Outcomes	Adverse events stated as an outcome in trial registration/protocol/paper: no Adverse events ascertainment: unclear Adverse events reported: incomplete reporting, author contacted Antimicrobial resistance: not reported Death: not reported
Funding sources	Study supported by the American Lung Association Asthma Research Center Grant and Abbott Laboratories
Notes	Concomitant medication: yes

Risk of bias

Bias	Authors' judgement	Support for judgement
Random sequence generation (selection bias)	Unclear risk	Sequence generation not described.
Allocation concealment (selection bias)	Unclear risk	Allocation not described.
Blinding of participants and personnel (performance bias) All outcomes	Unclear risk	Unclear if placebo was identical appearing
Blinding of outcome assessment (detection bias) All outcomes	Low risk	No relevant outcomes reported.
Incomplete outcome data (attrition bias) All outcomes	Unclear risk	Dropouts not reported.
Selective reporting (reporting bias)	High risk	Adverse events not reported as an outcome, unclear ascertainment, and incomplete reporting of adverse events
Other bias	Low risk	None were identified.

Kvien 2004

Methods	Design: randomised, placebo-controlled, parallel-group trial	
Participants	Number assigned: 152 adults (macrolide n = 81, placebo n = 71) Age in years (mean ± SD): macrolide: 33.0 ± 9.8, placebo: 34.7 ± 8.9 Setting: secondary care	
Interventions	Indication: reactive arthritis Type of macrolide: azithromycin Route: per oral Dose: 1000 mg per week (starting after a single 1 g dose of azithromycin) Duration of treatment: 12 weeks Total treatment dose: 13,000 mg	
Outcomes	Adverse events stated as an outcome in trial registration/protocol/paper: unclear Adverse events ascertainment: participants asked + clinical examination/lab tests Adverse events: data reported Antimicrobial resistance: not reported Death: not reported	
Funding sources	Study supported by Pfizer.	
Notes	Concomitant medication: yes	
<i>Risk of bias</i>		
Bias	Authors' judgement	Support for judgement
Random sequence generation (selection bias)	Unclear risk	Sequence generation not described.
Allocation concealment (selection bias)	Unclear risk	Allocation not described.
Blinding of participants and personnel (performance bias) All outcomes	Unclear risk	Unclear if placebo was identical appearing
Blinding of outcome assessment (detection bias) All outcomes	Unclear risk	Unclear if participants and clinicians were blinded
Incomplete outcome data (attrition bias) All outcomes	Unclear risk	Dropout was 30% and 34% in macrolide and placebo groups, respectively. However, reasons reported
Selective reporting (reporting bias)	Low risk	Adverse events not clearly stated as an outcome. However, standardised ascertainment and adverse events reported

Kvien 2004 (Continued)

Other bias	Low risk	None were identified.
------------	----------	-----------------------

Lanza 1998

Methods	Design: randomised, placebo-controlled, 4-armed trial
Participants	Number assigned: 89 adults and elderly (macrolide n = 60, placebo n = 29) Age in years (mean (range)): macrolide: 45.0 (28 to 76), placebo: 49.9 (24 to 78) Setting: "47-Center U.S study"
Interventions	Indication: duodenal ulcer Type of macrolide: clarithromycin Route: per oral Dose per day: 1500 mg Duration of treatment: 14 days Total treatment dose: 21,000 mg
Outcomes	Adverse events stated as an outcome in trial registration/protocol/paper: yes Adverse events ascertainment: participant asked + clinical examination Adverse events: data reported Antimicrobial resistance: not reported Death: not reported
Funding sources	Study sponsored by Glaxo Wellcome Inc.
Notes	Concomitant medication: yes

Risk of bias

Bias	Authors' judgement	Support for judgement
Random sequence generation (selection bias)	Unclear risk	Sequence generation not described.
Allocation concealment (selection bias)	Unclear risk	Allocation not described.
Blinding of participants and personnel (performance bias) All outcomes	Unclear risk	Unclear if placebo was identical appearing
Blinding of outcome assessment (detection bias) All outcomes	Unclear risk	Unclear if participants and clinicians were blinded
Incomplete outcome data (attrition bias) All outcomes	Low risk	Adverse events reported for all randomised participants.

Lanza 1998 (Continued)

Selective reporting (reporting bias)	Low risk	Adverse events stated as an outcome, standardised ascertainment, and adverse events reported
Other bias	Unclear risk	Uneven distribution of number of participants in the 2 arms (2:1 allocation)

Leowattana 2001

Methods	Design: randomised, placebo-controlled, parallel-group trial	
Participants	Number assigned: 84 adults and elderly (macrolide n = 43, placebo n = 41) Age in years (mean ± SD): macrolide: 62.9 ± 9.6, placebo: 60.4 ± 12.6 Setting: secondary care	
Interventions	Indication: secondary prevention of acute coronary syndrome Type of macrolide: roxithromycin Route: per oral Dose per day: 300 mg Duration of treatment: 30 days Total treatment dose: 9000 mg	
Outcomes	Adverse events stated as an outcome in trial registration/protocol/paper: no Adverse events ascertainment: unclear Adverse events: not reported Antimicrobial resistance: not reported Death: data reported	
Funding sources	Study supported by Siriraj Grant for Research Development and Medical Education. Authors acknowledge supplying company (Hoechst Marion Roussel)	
Notes	Concomitant medication: yes	
<i>Risk of bias</i>		
Bias	Authors' judgement	Support for judgement
Random sequence generation (selection bias)	Low risk	Computer-generated randomisation
Allocation concealment (selection bias)	Low risk	Sequentially numbered, sealed envelopes
Blinding of participants and personnel (performance bias) All outcomes	Low risk	Identically appearing placebo

Leowattana 2001 (Continued)

Blinding of outcome assessment (detection bias) All outcomes	Low risk	Participants and clinicians blinded. Death is an objective outcome
Incomplete outcome data (attrition bias) All outcomes	Low risk	No dropout
Selective reporting (reporting bias)	High risk	Adverse events not stated as an outcome, unclear ascertainment, and no reporting of adverse events
Other bias	Low risk	None were identified.

Lildholdt 2003

Methods	Design: randomised, placebo-controlled, parallel-group trial	
Participants	Number assigned: 124 children and adults (macrolide n = 53, placebo n = 57, excluded n = 10) Age in years (mean (range)): 23.4 (6 to 58) Setting: secondary care	
Interventions	Indication: recurrent acute tonsillitis Type of macrolide: azithromycin Route: per oral Dose: 500 mg/week Duration of treatment: 26 weeks Total treatment dose: 13,000 mg	
Outcomes	Adverse events stated as an outcome in trial registration/protocol/paper: no Adverse events ascertainment: unclear Adverse events: data reported Antimicrobial resistance: data reported Death: not reported	
Funding sources	Study supported by Pfizer APS, Denmark.	
Notes	Concomitant medication: unclear	
<i>Risk of bias</i>		
Bias	Authors' judgement	Support for judgement
Random sequence generation (selection bias)	Unclear risk	Sequence generation not described.
Allocation concealment (selection bias)	Unclear risk	Allocation not described.

Lildholdt 2003 (Continued)

Blinding of participants and personnel (performance bias) All outcomes	Unclear risk	Unclear if placebo was identical appearing
Blinding of outcome assessment (detection bias) All outcomes	Unclear risk	Unclear if participants and clinicians were blinded
Incomplete outcome data (attrition bias) All outcomes	Low risk	Low dropout, unclear in which group
Selective reporting (reporting bias)	Unclear risk	Adverse events not stated as an outcome and unclear ascertainment. However, adverse events are reported
Other bias	Low risk	None were identified.

Malhotra-Kumar 2007a

Methods	Design: randomised, placebo-controlled, 3-armed trial	
Participants	Number assigned: 112 adults (macrolide n = 74, placebo n = 38) Age in years: (mean (range)): macrolide: 24 (19 to 56), placebo: 24 (18 to 57) Setting: volunteers were selected from the University of Antwerp, Belgium	
Interventions	Indication: pharyngeal carriage of macrolide-resistant streptococci in healthy volunteers Type of macrolide: azithromycin Route: per oral Dose per day: 500 mg Duration of treatment: 3 days Total treatment dose: 1500 mg	
Outcomes	Adverse events stated as an outcome in trial registration/protocol/paper: yes (only AMR) Adverse events ascertainment: clinical examination (oral swabs) Adverse events: incomplete reporting, author contacted Antimicrobial resistance: data reported Death: not reported	
Funding sources	Study supported by Abbott Laboratories.	
Notes	Concomitant medication: yes	
<i>Risk of bias</i>		
Bias	Authors' judgement	Support for judgement

Malhotra-Kumar 2007a (Continued)

Random sequence generation (selection bias)	Low risk	Computer-generated randomisation
Allocation concealment (selection bias)	Low risk	Volunteers allocated by an administrator with no further role in the study
Blinding of participants and personnel (performance bias) All outcomes	Low risk	2 placebo groups (1 for each of the macrolide arms) were used to ensure complete blinding (Malhotra-Kumar 2007b).
Blinding of outcome assessment (detection bias) All outcomes	Low risk	Volunteers and trial staff blinded. Objective outcomes (data on AMR)
Incomplete outcome data (attrition bias) All outcomes	Low risk	Low dropout, similar across groups
Selective reporting (reporting bias)	Unclear risk	Standardised ascertainment and subsequent carriage of resistant bacteria reported. However, no reporting on other adverse events
Other bias	Low risk	None were identified.

Malhotra-Kumar 2007b

Methods	Design: randomised, placebo-controlled, 3-armed trial
Participants	Number assigned: 112 adults (macrolide n = 74, placebo n = 38) Age in years (mean (range)): macrolide: 24 (19 to 58), placebo: 24 (18 to 57) Setting: volunteers were selected from the University of Antwerp, Belgium
Interventions	Indication: pharyngeal carriage of macrolide-resistant streptococci in healthy volunteers Type of macrolide: clarithromycin Route: per oral Dose per day: 1000 mg Duration of treatment: 7 days Total treatment dose: 7000 mg
Outcomes	Adverse events stated as an outcome in trial registration/protocol/paper: yes (only AMR) Adverse events ascertainment: clinical examination (oral swabs) Adverse events: incomplete reporting, author contacted Antimicrobial resistance: data reported Death: not reported
Funding sources	Study supported by Abbott Laboratories.

Notes	Concomitant medication: yes	
Risk of bias		
Bias	Authors' judgement	Support for judgement
Random sequence generation (selection bias)	Low risk	Computer-generated randomisation
Allocation concealment (selection bias)	Low risk	Volunteers allocated by an administrator with no further role in the study
Blinding of participants and personnel (performance bias) All outcomes	Low risk	2 placebo groups (1 for each of the macrolide arms) were used to ensure complete blinding (Malhotra-Kumar 2007a).
Blinding of outcome assessment (detection bias) All outcomes	Low risk	Volunteers and trial staff blinded. Objective outcomes (data on AMR)
Incomplete outcome data (attrition bias) All outcomes	Low risk	Low dropout, similar across groups
Selective reporting (reporting bias)	Unclear risk	Standardised ascertainment and subsequent carriage of resistant bacteria reported. However, no reporting on other adverse events
Other bias	Low risk	None were identified.

Mandal 1984

Methods	Design: randomised, placebo-controlled, parallel-group trial
Participants	Number assigned: 80 children and adults (macrolide n = 35, placebo n = 37, excluded n = 8) Age in years (mean ± SD): macrolide: 31.93 ± 16.59, placebo: 31.18 ± 21.15 Setting: secondary care
Interventions	Indication: <i>Campylobacter jejuni</i> infection Type of macrolide: erythromycin Route: per oral Dose per day: 50 mg/kg/child, 1000 mg/adult Duration of treatment: 5 days Total treatment dose: 5000 mg (maximum)

Mandal 1984 (Continued)

Outcomes	Adverse events stated as an outcome in trial registration/protocol/paper: unclear Adverse events ascertainment: participant asked Adverse events: authors state that “no incidence of adverse drug reaction was recorded”. Nausea, vomiting, and abdominal pain are reported as a primary outcome and are not considered to be adverse events Antimicrobial resistance: not reported Death: not reported	
Funding sources	None stated. Authors acknowledge supplying company (Abbott Laboratories)	
Notes	Concomitant medication: unclear	
<i>Risk of bias</i>		
Bias	Authors’ judgement	Support for judgement
Random sequence generation (selection bias)	Unclear risk	Sequence generation not described.
Allocation concealment (selection bias)	Unclear risk	Allocation not described.
Blinding of participants and personnel (performance bias) All outcomes	Low risk	Identical-appearing placebo used.
Blinding of outcome assessment (detection bias) All outcomes	Low risk	Participants and clinicians blinded, none experienced adverse events
Incomplete outcome data (attrition bias) All outcomes	Low risk	Low dropout, unclear which group
Selective reporting (reporting bias)	Low risk	Adverse events not clearly stated as an outcome. However, standardised ascertainment and authors state that no adverse events were noted
Other bias	Low risk	None were identified.

Mandhane 2017

Methods	Design: randomised, placebo-controlled, parallel-group trial
Participants	<p>Number assigned: 300 children (macrolide n = 150, placebo n = 150)</p> <p>Age in months (mean ± SD): macrolide: 34.8 ± 13.6, placebo: 30.5 ± 13.9</p> <p>Setting: secondary care</p>

Interventions	Indication: wheezing Type of macrolide: azithromycin Route: per oral Dose per day: 10 mg/kg for 1 day, then 5 mg/kg for 4 days Duration of treatment: 5 days Total treatment dose: N/A	
Outcomes	Adverse events stated as an outcome in trial registration/protocol/paper: unclear Ascertainment of adverse events: participant diary Adverse event: data reported Antimicrobial resistance: not reported Death: not reported	
Funding sources	Supported by The Lung Association - Alberta and Northwest Territories - TLA-IKON Pediatric Team Grant	
Notes	Concomitant medication: yes	
<i>Risk of bias</i>		
Bias	Authors' judgement	Support for judgement
Random sequence generation (selection bias)	Low risk	Computer-generated stratified block randomisation
Allocation concealment (selection bias)	Low risk	Central allocation
Blinding of participants and personnel (performance bias) All outcomes	Low risk	Identical-appearing placebo
Blinding of outcome assessment (detection bias) All outcomes	Low risk	Blinding of children/parents and study investigators
Incomplete outcome data (attrition bias) All outcomes	Low risk	Information on adverse events provided for 93% of participants in each group, reasons for dropouts given
Selective reporting (reporting bias)	Low risk	Unclear if adverse events were stated as an outcome and unclear ascertainment. However, protocol clearly states times for adverse event monitoring, and adverse events are reported
Other bias	Low risk	None were identified.

Martande 2015

Methods	Design: randomised, placebo-controlled, parallel-group trial	
Participants	Number assigned: 70 adults (macrolide n = 35, placebo n = 35) Age in years (range): 20 to 60 Setting: dental care	
Interventions	Indication: chronic periodontitis Type of macrolide: roxithromycin Route: per oral Dose per day: 300 mg Duration of treatment: 5 days Total treatment dose: 1500 mg	
Outcomes	Adverse events stated as an outcome in trial registration/protocol/paper: unclear Adverse events ascertainment: participant asked Adverse events: incomplete reporting, author contacted Antimicrobial resistance: not reported Death: not reported	
Funding sources	None stated. Authors acknowledge supplying company (Micro Labs)	
Notes	Concomitant medication: unclear	
<i>Risk of bias</i>		
Bias	Authors' judgement	Support for judgement
Random sequence generation (selection bias)	Low risk	Computer-generated randomisation
Allocation concealment (selection bias)	Low risk	Allocation not described in detail.
Blinding of participants and personnel (performance bias) All outcomes	Low risk	Identical-appearing placebo
Blinding of outcome assessment (detection bias) All outcomes	Low risk	No relevant outcomes reported. Participants and clinicians blinded
Incomplete outcome data (attrition bias) All outcomes	Low risk	Low dropout, similar across groups
Selective reporting (reporting bias)	High risk	Adverse events not clearly stated as an outcome. Standardised ascertainment. However, incomplete reporting of adverse events
Other bias	Low risk	None were identified.

Methods	Design: randomised, placebo-controlled, parallel-group trial	
Participants	Number assigned: 70 adults (macrolide n = 35, placebo n = 35) Age in years (mean ± SD): macrolide: 32.6 ± 5.4, placebo: 33.3 ± 7.3 Setting: dental care	
Interventions	Indication: <i>Aggregatibacter actinomycetemcomitans</i> -associated periodontitis Type of macrolide: azithromycin Route: per oral Dose per day: 500 mg Duration of treatment: 3 days Total treatment dose: 1500 mg	
Outcomes	Adverse events stated as an outcome in trial registration/protocol/paper: unclear Adverse events ascertainment: participant asked Adverse events: authors state that “(n)one of the individuals reported any adverse effect due to the medications” Antimicrobial resistance: not reported Death: not reported	
Funding sources	None stated. Authors thank supplying companies (Micro Labs, Government College of Pharmacy, Bangalore, India)	
Notes	Concomitant medication: unclear	
<i>Risk of bias</i>		
Bias	Authors’ judgement	Support for judgement
Random sequence generation (selection bias)	Low risk	Computer-generated randomisation
Allocation concealment (selection bias)	Low risk	Central allocation
Blinding of participants and personnel (performance bias) All outcomes	Low risk	Identical-appearing placebo
Blinding of outcome assessment (detection bias) All outcomes	Low risk	No relevant outcomes reported. Clinicians and participants blinded
Incomplete outcome data (attrition bias) All outcomes	Low risk	No dropouts
Selective reporting (reporting bias)	Low risk	Adverse events not clearly stated as an outcome. However, standardised ascertainment and authors state that no adverse events were identified

Other bias	Low risk	None were identified.
------------	----------	-----------------------

Martin 1997

Methods	Design: randomised, placebo-controlled, parallel-group trial
Participants	Number assigned: 414 children and adults (macrolide n = 205, placebo n = 209) Age in years (mean \pm SD): macrolide: 21.5 \pm 4.2, placebo: 21.1 \pm 4.3 Setting: secondary care
Interventions	Indication: pregnant women infected with <i>Chlamydia trachomatis</i> Type of macrolide: erythromycin base Route: per oral Dose per day: 999 mg Duration of treatment: N/A Total treatment dose: N/A
Outcomes	Adverse events stated as an outcome in trial registration/protocol/paper: unclear Adverse events ascertainment: participant asked Adverse events: data reported Antimicrobial resistance: not reported Death: data reported on death in babies of treated mothers
Funding sources	Study supported by the National Institute of Child Health and Human Development and the National Institute of Allergy and Infectious Diseases. Authors acknowledge supplying company (The Upjohn Company)
Notes	Concomitant medication: unclear

Risk of bias

Bias	Authors' judgement	Support for judgement
Random sequence generation (selection bias)	Low risk	Computer-generated randomisation
Allocation concealment (selection bias)	Low risk	Central allocation
Blinding of participants and personnel (performance bias) All outcomes	Low risk	Identical-appearing placebo
Blinding of outcome assessment (detection bias) All outcomes	Low risk	Pregnant women and clinicians blinded.
Incomplete outcome data (attrition bias) All outcomes	Low risk	Low dropout, similar across groups

Martin 1997 (Continued)

Selective reporting (reporting bias)	Unclear risk	Adverse events not clearly stated as an outcome. Standardised ascertainment. However, adverse events not presented clearly
Other bias	Low risk	None were identified.

Mathai 2007

Methods	Design: randomised, placebo-controlled, parallel-group trial	
Participants	Number assigned: 50 children (macrolide n = 27, placebo n = 23) Age in weeks (mean): macrolide: 35.5, placebo: 37.2 Setting: secondary care	
Interventions	Indication: gastric emptying of low-birthweight babies Type of macrolide: erythromycin Route: per oral Dose per day: 6 mg/kg Duration of treatment: 4 days Total treatment dose: 47 mg (used mean birthweight in erythromycin group)	
Outcomes	Adverse events stated as an outcome in trial registration/protocol/paper: unclear Adverse events ascertainment: clinician assessment + clinical examination Adverse events: authors state that “no side effects of the drug were seen” Antimicrobial resistance: not reported Death: not reported	
Funding sources	Study supported by the office of Director General Armed Forces Medical Services	
Notes	Concomitant medication: yes	
<i>Risk of bias</i>		
Bias	Authors’ judgement	Support for judgement
Random sequence generation (selection bias)	Unclear risk	Sequence generation not described.
Allocation concealment (selection bias)	Unclear risk	Allocation not described.
Blinding of participants and personnel (performance bias) All outcomes	Unclear risk	Unclear if placebo was identical appearing
Blinding of outcome assessment (detection bias) All outcomes	Low risk	No relevant outcomes reported.

Mathai 2007 (Continued)

Incomplete outcome data (attrition bias) All outcomes	Low risk	No dropouts
Selective reporting (reporting bias)	Low risk	Adverse events not clearly stated as an outcome. However, standardised ascertainment, and authors state that no adverse events were identified
Other bias	Unclear risk	Infants in the erythromycin group had lower gestational age and birthweight than those in the placebo group

McCallum 2013

Methods	Design: randomised, placebo-controlled, parallel-group trial	
Participants	Number assigned: 97 children (macrolide n = 50, placebo n = 47) Age in months (median (IQR)): macrolide: 5.3 (3 to 9.4), placebo: 5 (3 to 8.5) Setting: secondary care	
Interventions	Indication: bronchiolitis Type of macrolide: azithromycin Route: per oral Dose per day: 30 mg/kg Duration of treatment: 1 day Total treatment dose: N/A	
Outcomes	Adverse events stated as an outcome in trial registration/protocol/paper: yes Adverse events ascertainment: clinician assessment Adverse events: authors state that “there were no adverse events or serious adverse events” Antimicrobial resistance: not reported Death: no deaths reported	
Funding sources	Funded by the National Health and Medical Research Council, the Channel 7 Foundation, and the Financial Markets Foundation for Children	
Notes	Concomitant medication: yes	
<i>Risk of bias</i>		
Bias	Authors’ judgement	Support for judgement
Random sequence generation (selection bias)	Low risk	Stratified block randomisation
Allocation concealment (selection bias)	Low risk	Sequentially numbered, identical drug containers

McCallum 2013 (Continued)

Blinding of participants and personnel (performance bias) All outcomes	Low risk	Identical-appearing placebo
Blinding of outcome assessment (detection bias) All outcomes	Low risk	No relevant outcomes reported.
Incomplete outcome data (attrition bias) All outcomes	Low risk	No dropouts
Selective reporting (reporting bias)	Low risk	Adverse events stated as a primary outcome, and adverse events monitored by study staff every 12 hours until discharge
Other bias	Low risk	None were identified.

McCallum 2015

Methods	Design: randomised, placebo-controlled, parallel-group trial	
Participants	Number assigned: 219 children (macrolide n = 106, placebo n = 113) Age in months (median (IQR)): macrolide: 5.7 (3 to 10), placebo: 5.6 (3 to 9) Setting: secondary care	
Interventions	Indication: bronchiolitis Type of macrolide: azithromycin Route: per oral Dose: 30 mg/kg once weekly Duration of treatment: 3 weeks Total treatment dose: N/A	
Outcomes	Adverse events stated as an outcome in trial registration/protocol/paper: yes Adverse events ascertainment: participants asked + clinical examination (swabs) Adverse events: data reported Antimicrobial resistance: data reported Death: not reported	
Funding sources	Study supported by the National Health and Medical Research Council and by a Centre for Research Excellence in Lung Health of Aboriginal and Torres Strait Islander Children	
Notes	Concomitant medication: yes	
<i>Risk of bias</i>		
Bias	Authors' judgement	Support for judgement

McCallum 2015 (Continued)

Random sequence generation (selection bias)	Low risk	Computer-generated randomisation.
Allocation concealment (selection bias)	Low risk	Sealed, opaque envelopes.
Blinding of participants and personnel (performance bias) All outcomes	Low risk	Identical-appearing placebo.
Blinding of outcome assessment (detection bias) All outcomes	Low risk	Children, parents, and clinicians blinded.
Incomplete outcome data (attrition bias) All outcomes	Low risk	6% and 3% did not attend the day 21 follow-up interview in the macrolide and placebo groups, respectively
Selective reporting (reporting bias)	Low risk	Adverse events stated as an outcome, standardised ascertainment, and adverse events reported
Other bias	Low risk	None were identified.

McCormack 1987

Methods	Design: randomised, placebo-controlled, 3-armed trial
Participants	Number assigned: 825 women (macrolide arm 1, n = 174; macrolide arm 2, n = 224; placebo, n = 427) Age in years: N/A Setting: secondary care
Interventions	Indication: pregnant women harbouring genital <i>Ureaplasma urealyticum</i> or <i>Mycoplasma hominis</i> , or both Type of macrolide: arm 1: erythromycin estolate, arm 2: erythromycin stearate Route: per oral Dose per day: 1000 mg (both arms) Duration of treatment: 6 weeks (both arms) Total treatment dose: 42,000 mg (both arms)
Outcomes	Adverse events stated as an outcome in trial registration/protocol/paper: unclear Adverse events ascertainment: participant asked + clinical examination/lab tests Adverse events: data reported Antimicrobial resistance: not reported Death: not reported
Funding sources	Study supported by the National Institute of Child Health and Human Development

McCormack 1987 (Continued)

Notes	Concomitant medication: unclear Note: type of erythromycin used is changed roughly halfway through the study period (stearate to estolate) due to the reporting of many adverse events	
<i>Risk of bias</i>		
Bias	Authors' judgement	Support for judgement
Random sequence generation (selection bias)	Unclear risk	Sequence generation not described.
Allocation concealment (selection bias)	Unclear risk	Allocation not described.
Blinding of participants and personnel (performance bias) All outcomes	Low risk	Identical-appearing placebo
Blinding of outcome assessment (detection bias) All outcomes	Low risk	Pregnant women and clinicians blinded.
Incomplete outcome data (attrition bias) All outcomes	Low risk	Large dropout in all 3 groups - only about 40% of women completed the study. However, adverse events presented for 91% of participants
Selective reporting (reporting bias)	Low risk	Adverse events not clearly stated as an outcome. Standardised ascertainment and adverse events reported
Other bias	Low risk	None were identified.

McDonald 1985

Methods	Design: randomised, placebo-controlled, parallel-group trial
Participants	Number assigned: 114 adults (macrolide n = N/A, placebo n = N/A) Age in years: N/A Setting: primary care
Interventions	Indication: non-streptococcal pharyngitis Type of macrolide: erythromycin Route: per oral Dose per day: 1000 mg Duration of treatment: 7 days Total treatment dose: 7000 mg

McDonald 1985 (Continued)

Outcomes	Adverse events stated as an outcome in trial registration/protocol/paper: unclear Adverse events ascertainment: participant diary used Adverse events: incomplete reporting, however no contact details for author Antimicrobial resistance: not reported Death: not reported	
Funding sources	Study supported by the National Institute of Allergy and Infectious Diseases	
Notes	Concomitant medication: unclear	
<i>Risk of bias</i>		
Bias	Authors' judgement	Support for judgement
Random sequence generation (selection bias)	Unclear risk	Sequence generation not described.
Allocation concealment (selection bias)	Unclear risk	Allocation not described.
Blinding of participants and personnel (performance bias) All outcomes	Low risk	Identical-appearing placebo
Blinding of outcome assessment (detection bias) All outcomes	Low risk	No relevant outcomes reported.
Incomplete outcome data (attrition bias) All outcomes	Unclear risk	Reasons given for 16 dropouts, unclear in what groups. Unclear how many participants are actually included in the final analysis
Selective reporting (reporting bias)	Unclear risk	Adverse events not clearly stated as an outcome. Standardised ascertainment, however incomplete reporting of adverse events
Other bias	Low risk	None were identified.

McGregor 1986

Methods	Design: randomised, placebo-controlled, parallel-group trial
Participants	Number assigned: 58 women (macrolide n = 29, placebo n = 29) Age in years: N/A Setting: secondary care

Interventions	Indication: idiopathic preterm labour Type of macrolide: erythromycin base Route: per oral Dose per day: 999 mg Duration of treatment: 7 days Total treatment dose: 6993 mg	
Outcomes	Adverse events stated as an outcome in trial registration/protocol/paper: no Adverse events ascertainment: unclear Adverse events: data reported Antimicrobial resistance: not reported Death: not reported	
Funding sources	Study supported by The Upjohn Company, Kalamazoo, Michigan.	
Notes	Concomitant medication: yes	
<i>Risk of bias</i>		
Bias	Authors' judgement	Support for judgement
Random sequence generation (selection bias)	Low risk	Computer-generated randomisation.
Allocation concealment (selection bias)	Low risk	Sequentially numbered, identical drug bottles.
Blinding of participants and personnel (performance bias) All outcomes	Low risk	Active drug and placebo supplied by the same company.
Blinding of outcome assessment (detection bias) All outcomes	Low risk	Pregnant women and staff blinded.
Incomplete outcome data (attrition bias) All outcomes	Low risk	1 participant lost to follow-up in each group.
Selective reporting (reporting bias)	High risk	Adverse events not stated as an outcome, unclear ascertainment, and unclear reporting of adverse events
Other bias	Low risk	None were identified.

McGregor 1990

Methods	Design: randomised, placebo-controlled, parallel-group trial	
Participants	Number assigned: 235 children and adults (macrolide n = 119, placebo n = 110, excluded n = 6) Age in years (mean (range)): macrolide: 23.0 (13 to 37), placebo: 23.2 (16 to 34) Setting: secondary care	
Interventions	Indication: impact on cervicovaginal microflora and pregnancy outcomes Type of macrolide: erythromycin base Route: per oral Dose per day: 999 mg Duration of treatment: 7 days Total treatment dose: 6993 mg	
Outcomes	Adverse events stated as an outcome in trial registration/protocol/paper: unclear Adverse events ascertainment: participant asked Adverse events: data reported Antimicrobial resistance: not reported Death: only intrauterine foetal death is reported on.	
Funding sources	Funding not stated. The Upjohn Company prepared the treatments	
Notes	Concomitant medication: yes	
<i>Risk of bias</i>		
Bias	Authors' judgement	Support for judgement
Random sequence generation (selection bias)	Low risk	Computer-generated randomisation
Allocation concealment (selection bias)	Low risk	Central allocation
Blinding of participants and personnel (performance bias) All outcomes	Low risk	Identical-appearing placebo
Blinding of outcome assessment (detection bias) All outcomes	Low risk	Pregnant women and staff blinded.
Incomplete outcome data (attrition bias) All outcomes	Low risk	6 participants lost to follow-up (3%), unclear in which group
Selective reporting (reporting bias)	Low risk	Adverse events not clearly stated as an outcome. However, standardised ascertainment and adverse events reported

McGregor 1990 (Continued)

Other bias	Low risk	None were identified.
------------	----------	-----------------------

McGregor 1991

Methods	Design: randomised, placebo-controlled, parallel-group trial	
Participants	Number assigned: 65 adults (macrolide n = 28, placebo n = 27, excluded n = 10) Age in years (mean (range)): macrolide: 25.4 (18 to 41), placebo: 24.2 (18 to 38) Setting: secondary care	
Interventions	Indication: preterm premature rupture of the membranes Type of macrolide: erythromycin base Route: per oral Dose per day: 999 mg Duration of treatment: until active labour or for maximum 7 days Total treatment dose: 6993 mg (maximum)	
Outcomes	Adverse events stated as an outcome in trial registration/protocol/paper: no Adverse events ascertainment: unclear Adverse events: data reported Antimicrobial resistance: not reported Death: only foetal or neonatal death reported on.	
Funding sources	Funding not stated. The Upjohn Company prepared the treatments	
Notes	Concomitant medication: yes	
<i>Risk of bias</i>		
Bias	Authors' judgement	Support for judgement
Random sequence generation (selection bias)	Low risk	Computer-generated randomisation
Allocation concealment (selection bias)	Low risk	Central allocation
Blinding of participants and personnel (performance bias) All outcomes	Low risk	Identical-appearing placebo
Blinding of outcome assessment (detection bias) All outcomes	Low risk	Pregnant women and staff blinded.
Incomplete outcome data (attrition bias) All outcomes	Low risk	Low dropout, reasons stated

McGregor 1991 (Continued)

Selective reporting (reporting bias)	Low risk	Adverse events not clearly stated as an outcome and unclear ascertainment. However, adverse events are reported
Other bias	Low risk	None were identified.

Memis 2002

Methods	Design: randomised, placebo-controlled, parallel-group trial	
Participants	Number assigned: 40 adults and elderly (macrolide n = 20, placebo n = 20) Age in years (mean (SD)): macrolide: 47 (22), placebo: 49 (16) Setting: secondary care	
Interventions	Indication: effect of preoperative erythromycin on gastric acidity and volume Type of macrolide: erythromycin Route: per oral Dose per day: 200 mg Duration of treatment: 1 day Total treatment dose: 200 mg	
Outcomes	Adverse events stated as an outcome in trial registration/protocol/paper: unclear Adverse events ascertainment: participant asked Adverse events: authors state that "there were no side-effects observed in any of the groups" Antimicrobial resistance: not reported Death: not reported	
Funding sources	None stated.	
Notes	Concomitant medication: yes	

Risk of bias

Bias	Authors' judgement	Support for judgement
Random sequence generation (selection bias)	Low risk	Computer-generated randomisation
Allocation concealment (selection bias)	Low risk	Central allocation
Blinding of participants and personnel (performance bias) All outcomes	Low risk	Study drugs prepared by the same pharmacy.
Blinding of outcome assessment (detection bias) All outcomes	Low risk	Participants and clinicians blinded. No relevant outcomes reported

Memis 2002 (Continued)

Incomplete outcome data (attrition bias) All outcomes	Low risk	No dropouts
Selective reporting (reporting bias)	Low risk	Adverse events not clearly stated as an outcome. Standardised ascertainment for 24 hours after surgery, and authors report that no adverse events were observed
Other bias	Low risk	None were identified.

Mercer 1992

Methods	Design: randomised, placebo-controlled, parallel-group trial	
Participants	Number assigned: 220 adults (macrolide n = 106, placebo n = 114) Age in years (mean (SD)): macrolide: 23.7 (5.7), placebo: 24.1 (5.6) Setting: secondary care	
Interventions	Indication: preterm premature rupture of the membranes Type of macrolide: erythromycin base Route: per oral Dose per day: 999 mg Duration of treatment: N/A (until delivery) Total treatment dose: N/A	
Outcomes	Adverse events stated as an outcome in trial registration/protocol/paper: no Adverse events ascertainment: unclear Adverse events: data reported Antimicrobial resistance: not reported Death: only death in babies of treated mothers reported on.	
Funding sources	None stated. Boots Pharmaceuticals supplied the treatments.	
Notes	Concomitant medication: yes	
<i>Risk of bias</i>		
Bias	Authors' judgement	Support for judgement
Random sequence generation (selection bias)	Low risk	Computer-generated randomisation
Allocation concealment (selection bias)	Low risk	Central allocation
Blinding of participants and personnel (performance bias) All outcomes	Low risk	Identical-appearing placebo

Mercer 1992 (Continued)

Blinding of outcome assessment (detection bias) All outcomes	Low risk	Investigators, participant caregivers, and participants were blinded
Incomplete outcome data (attrition bias) All outcomes	Low risk	3 participants lost to follow-up (1%).
Selective reporting (reporting bias)	Unclear risk	Adverse events not stated as an outcome, unclear ascertainment, and only gastrointestinal discomfort mentioned as a possible adverse event
Other bias	Low risk	None were identified.

Moller 1990

Methods	Design: randomised, placebo-controlled, parallel-group trial	
Participants	Number assigned: 147 children (macrolide n = 69, placebo n = 72, excluded n = 6) Age in years (range): 1 to 15 Setting: secondary care	
Interventions	Indication: otitis media with effusion Type of macrolide: erythromycin ethylsuccinate Route: per oral Dose per day: 50 mg/kg Duration of treatment: 14 days Total treatment dose: N/A	
Outcomes	Adverse events stated as an outcome in trial registration/protocol/paper: no Adverse events ascertainment: unclear Adverse events reported: stated that no adverse events were reported Antimicrobial resistance: not reported Death: not reported	
Funding sources	None stated.	
Notes	Concomitant medication: unclear	
Risk of bias		
Bias	Authors' judgement	Support for judgement
Random sequence generation (selection bias)	Unclear risk	Sequence generation not described.
Allocation concealment (selection bias)	Unclear risk	Allocation not described in detail.

Moller 1990 (Continued)

Blinding of participants and personnel (performance bias) All outcomes	Unclear risk	Unclear if placebo was identical appearing
Blinding of outcome assessment (detection bias) All outcomes	Low risk	No relevant outcomes reported.
Incomplete outcome data (attrition bias) All outcomes	Low risk	4% dropout, unclear in which group
Selective reporting (reporting bias)	Unclear risk	Unclear if adverse events were stated as an outcome, unclear ascertainment. Authors state that no adverse events were reported
Other bias	Low risk	None were identified.

Narchi 1993

Search 1975

Methods	Design: randomised, placebo-controlled, parallel-group trial	
Participants	Number assigned: 50 adults (macrolide n = 25, placebo n = 25) Age in years (mean ± SD): macrolide: 33 ± 5, placebo: 36 ± 9 Setting: secondary care	
Interventions	Indication: gastric acidity and volume in people scheduled for diagnostic laparoscopy Type of macrolide: erythromycin lactobionate Route: intravenous Dose per day: 500 mg Duration of treatment: 1 day Total treatment dose: 500 mg	
Outcomes	Adverse events stated as an outcome in trial registration/protocol/paper: unclear Adverse events ascertainment: participant asked Adverse events: data reported Antimicrobial resistance: not reported Death: not reported	
Funding sources	None stated.	
Notes	Concomitant medication: yes	
Risk of bias		
Bias	Authors' judgement	Support for judgement
Random sequence generation (selection bias)	Unclear risk	Sequence generation not described.

Narchi 1993 (Continued)

Allocation concealment (selection bias)	Unclear risk	Allocation not described.
Blinding of participants and personnel (performance bias) All outcomes	Low risk	Placebo appears similar.
Blinding of outcome assessment (detection bias) All outcomes	Low risk	Participants and clinicians blinded.
Incomplete outcome data (attrition bias) All outcomes	Low risk	Low dropout, similar across groups
Selective reporting (reporting bias)	Low risk	Adverse events not clearly stated as an outcome. However, standardised ascertainment and adverse events reported
Other bias	Low risk	None were identified.

Neumann 2001

Methods	Design: randomised, placebo-controlled, parallel-group trial
Participants	Number assigned: 1010 adults and elderly (macrolide n = 506, placebo n = 504) Age in years (mean \pm SD): macrolide: 64.6 \pm 11.4, placebo: 64.3 \pm 11.4 Setting: secondary care
Interventions	Indication: restenosis after coronary stent replacement Type of macrolide: roxithromycin Route: per oral Dose per day: 300 mg Duration of treatment: 28 days Total treatment dose: 8400 mg
Outcomes	Adverse events stated as an outcome in trial registration/protocol/paper: no Adverse events ascertainment: unclear Adverse events: not reported Antimicrobial resistance: not reported Death: data reported
Funding sources	Study supported by funds from the Medical Faculty of Technische Universität München. Aventis provided the study medication and funded participant insurance and cost of reagents for titre assays
Notes	Concomitant medication: yes
<i>Risk of bias</i>	

Neumann 2001 (Continued)

Bias	Authors' judgement	Support for judgement
Random sequence generation (selection bias)	Low risk	Central computer-generated randomisation
Allocation concealment (selection bias)	Low risk	Central allocation
Blinding of participants and personnel (performance bias) All outcomes	Low risk	Identical-appearing placebo
Blinding of outcome assessment (detection bias) All outcomes	Low risk	Participants and clinicians blinded. Death is an objective outcome
Incomplete outcome data (attrition bias) All outcomes	Low risk	Low dropout
Selective reporting (reporting bias)	High risk	Adverse events not stated as an outcome, unclear ascertainment, and adverse events not presented
Other bias	Low risk	None were identified.

Ng 2007

Methods	Design: randomised, placebo-controlled, parallel-group trial
Participants	Number assigned: 182 children (macrolide n = 91, placebo n = 91) Age in weeks (median (range)): macrolide: 28.6 (27.3 to 30.5), placebo: 28.9 (26.6 to 30.6) Setting: secondary care
Interventions	Indication: parenteral nutrition-associated cholestasis in preterm, very low-birthweight infants Type of macrolide: erythromycin ethylsuccinate Route: per oral Dose per day: 50 mg/kg Duration of treatment: 14 days Total treatment dose: 767 mg (mean birthweight in macrolide group used)
Outcomes	Adverse events stated as an outcome in trial registration/protocol/paper: yes Adverse events ascertainment: clinician assessment + clinical examination (ECG, lab tests) Adverse events: authors state that "no serious adverse effects were associated with erythromycin treatment", data on complications reported Antimicrobial resistance: not reported Death: data reported

Ng 2007 (Continued)

Funding sources	Supported by Department of Pediatrics, Chinese University of Hong Kong, Research Grant Council of the Government of Hong Kong SAR and by the HM Lui Memorial Fund	
Notes	Concomitant medication: yes	
<i>Risk of bias</i>		
Bias	Authors' judgement	Support for judgement
Random sequence generation (selection bias)	Low risk	Computer-generated randomisation
Allocation concealment (selection bias)	Low risk	Central allocation
Blinding of participants and personnel (performance bias) All outcomes	Low risk	Both active drug and normal saline (placebo) were mixed thoroughly into the milk feeds
Blinding of outcome assessment (detection bias) All outcomes	Low risk	Parents and clinicians blinded.
Incomplete outcome data (attrition bias) All outcomes	Low risk	No dropouts
Selective reporting (reporting bias)	Unclear risk	Adverse events stated as an outcome. Standardised ascertainment. However, only complications were reported
Other bias	Low risk	None were identified.

Nuntnarumit 2006

Methods	Design: randomised, placebo-controlled, parallel-group trial
Participants	Number assigned: 46 children (macrolide n = 23, placebo n = 23) Age in weeks (median (range)): macrolide: 30 (29 to 32), placebo: 29 (28 to 31) Setting: secondary care
Interventions	Indication: feeding intolerance in preterm infants Type of macrolide: erythromycin ethylsuccinate Route: per oral Dose per day: 40 mg/kg/day for 2 days, then 16 mg/kg/day for 5 days Duration of treatment: 7 days Total treatment dose: 176 mg (median birthweight in macrolide group used)

Nuntnarumit 2006 (Continued)

Outcomes	Adverse events stated as an outcome in trial registration/protocol/paper: yes Adverse events ascertainment: clinician assessment + clinical examination (ECG, lab tests) Adverse events: authors state that “(n)o significant adverse effects related to erythromycin were observed” Antimicrobial resistance: not reported Death: data reported	
Funding sources	Supported by Ramathibodi Fund. Authors acknowledge supplying company (Siam Pharmaceutical Ltd)	
Notes	Concomitant medication: yes	
<i>Risk of bias</i>		
Bias	Authors’ judgement	Support for judgement
Random sequence generation (selection bias)	Low risk	Stratified randomisation (by age)
Allocation concealment (selection bias)	Low risk	Central allocation
Blinding of participants and personnel (performance bias) All outcomes	Low risk	Identical-appearing placebo
Blinding of outcome assessment (detection bias) All outcomes	Low risk	Parents, participant-care team, and assessors blinded.
Incomplete outcome data (attrition bias) All outcomes	Low risk	No dropouts
Selective reporting (reporting bias)	Unclear risk	Adverse events stated as an outcome, standardised ascertainment, however only complications reported
Other bias	Low risk	None were identified.

O’Connor 2003

Methods	Design: randomised, placebo-controlled, parallel-group trial
Participants	Number assigned: 7747 adults and elderly (macrolide n = 3879, placebo n = 3868) Age in years (mean): 62 Setting: clinical practices in North America, Europe, Argentina, and India

Interventions	Indication: coronary artery disease and known <i>Chlamydia pneumoniae</i> exposure Type of macrolide: azithromycin Route: per oral Dose per day: 600 mg/day for 3 days during week 1, then 600 mg/week during weeks 2 to 12 Duration of treatment: 84 days Total treatment dose: 8400 mg	
Outcomes	Adverse events stated as an outcome in trial registration/protocol/paper: unclear Adverse events ascertainment: participants asked + clinical examination/lab tests Adverse events: data reported Antimicrobial resistance: not reported Death: not reported	
Funding sources	Study was sponsored by Pfizer Global Research and Development	
Notes	Concomitant medication: yes	
<i>Risk of bias</i>		
Bias	Authors' judgement	Support for judgement
Random sequence generation (selection bias)	Low risk	Block randomisation
Allocation concealment (selection bias)	Low risk	Identical drug containers
Blinding of participants and personnel (performance bias) All outcomes	Low risk	Identical-appearing placebo
Blinding of outcome assessment (detection bias) All outcomes	Low risk	Participants, investigators, clinical site monitors, and the sponsor project team were blinded
Incomplete outcome data (attrition bias) All outcomes	Low risk	Low dropout. Adverse events resulting in discontinuation are reported
Selective reporting (reporting bias)	Unclear risk	Adverse events not clearly stated as an outcome, standardised ascertainment. Authors only report on gastrointestinal complaints, not lab tests. Adverse events are reported as %, not numbers, assume that this is out of the total analysed
Other bias	Low risk	None were identified.

Methods	Design: randomised, placebo-controlled, parallel-group trial	
Participants	Number assigned: 50 children (macrolide n = 25, placebo n = 25) Gestational age in weeks (mean (range)): macrolide: 28.6 (24 to 32), placebo: 29.3 (27 to 32) Setting: secondary care	
Interventions	Indication: feeding intolerance in preterm infants Type of macrolide: erythromycin ethylsuccinate Route: per oral Dose per day: 10 mg/day Duration of treatment: 10 days Total treatment dose: 123 mg (mean birthweight in macrolide group used)	
Outcomes	Adverse events stated as an outcome in trial registration/protocol/paper: no Adverse events ascertainment: unclear Adverse events: authors state that no adverse events were noted during the trial. Vomiting is reported as a primary outcome and is not considered to be an adverse event Antimicrobial resistance: not reported Death: data reported	
Funding sources	None stated. Authors acknowledge supplying company (Abbott Australasia Ltd)	
Notes	Concomitant medication: yes	
<i>Risk of bias</i>		
Bias	Authors' judgement	Support for judgement
Random sequence generation (selection bias)	Low risk	Block randomisation
Allocation concealment (selection bias)	Low risk	Central allocation
Blinding of participants and personnel (performance bias) All outcomes	Low risk	Identical-appearing placebo
Blinding of outcome assessment (detection bias) All outcomes	Low risk	Parents and clinicians blinded.
Incomplete outcome data (attrition bias) All outcomes	Low risk	Low dropout, similar across groups
Selective reporting (reporting bias)	Unclear risk	Adverse events not stated as an outcome, unclear ascertainment. However, authors state that no adverse events were noted

Other bias	Low risk	None were identified.
------------	----------	-----------------------

Ogrendik 2007

Methods	Design: randomised, placebo-controlled, parallel-group trial
Participants	Number assigned: 81 adults (macrolide n = 41, placebo n = 40) Age in years (mean \pm SD): macrolide: 42 \pm 9, placebo: 38 \pm 10 Setting: secondary care
Interventions	Indication: rheumatoid arthritis Type of macrolide: clarithromycin Route: per oral Dose per day: 500 mg Duration of treatment: 6 months Total treatment dose: 90,000 mg
Outcomes	Adverse events stated as an outcome in trial registration/protocol/paper: unclear Adverse events ascertainment: participant asked Adverse events: data reported Antimicrobial resistance: not reported Death: reported that no deaths occurred
Funding sources	Supported by Sanovel, Istanbul
Notes	Concomitant medication: yes

Risk of bias

Bias	Authors' judgement	Support for judgement
Random sequence generation (selection bias)	Low risk	Central computer-generated randomisation
Allocation concealment (selection bias)	Low risk	Central allocation
Blinding of participants and personnel (performance bias) All outcomes	Low risk	Identical-appearing placebo
Blinding of outcome assessment (detection bias) All outcomes	Low risk	Participants and clinicians blinded.
Incomplete outcome data (attrition bias) All outcomes	Low risk	Low dropout, most discontinued because of lack of efficacy of treatments

Ogrendik 2007 (Continued)

Selective reporting (reporting bias)	Low risk	Adverse events not clearly stated as an outcome. Standardised ascertainment, only most frequently reported adverse events reported (5% cut-off)
Other bias	Low risk	None were identified.

Ogrendik 2011

Methods	Design: randomised, placebo-controlled, parallel-group trial
Participants	Number assigned: 100 adults (macrolide n = 50, placebo n = 50) Age in years (mean \pm SD): macrolide: 49 \pm 7, placebo: 45 \pm 8 Setting: secondary care
Interventions	Indication: rheumatoid arthritis Type of macrolide: roxithromycin Route: per oral Dose per day: 300 mg Duration of treatment: 6 months Total treatment dose: 54,000 mg
Outcomes	Adverse events stated as an outcome in trial registration/protocol/paper: unclear Adverse events ascertainment: participant asked Adverse events: data reported Antimicrobial resistance: not reported Death: reported that no deaths occurred
Funding sources	None stated.
Notes	Concomitant medication: yes

Risk of bias

Bias	Authors' judgement	Support for judgement
Random sequence generation (selection bias)	Low risk	Central computer-generated randomisation
Allocation concealment (selection bias)	Low risk	Central allocation
Blinding of participants and personnel (performance bias) All outcomes	Low risk	Identical-appearing placebo
Blinding of outcome assessment (detection bias)	Low risk	Participants and clinicians blinded.

Ogrendik 2011 (Continued)

All outcomes		
Incomplete outcome data (attrition bias) All outcomes	Low risk	Low dropout, most discontinued because of lack of efficacy of treatments
Selective reporting (reporting bias)	Low risk	Unclear if adverse events were stated as an outcome. Standardised ascertainment, only most frequently reported adverse events reported (5% cut-off)
Other bias	Low risk	None were identified.

Oldfield 1998

Methods	Design: randomised, placebo-controlled, parallel-group trial	
Participants	Number assigned: 182 adults (macrolide n = 89, placebo n = 93) Age in years (mean (range)): macrolide: 41.1 (24 to 63), placebo: 38.2 (24 to 61) Setting: unclear	
Interventions	Indication: prevention of <i>Mycobacterium avium</i> complex infection in people with AIDS Type of macrolide: azithromycin Route: per oral Dose: 1200 mg once a week Duration of treatment: 400 days (mean duration of therapy in macrolide group) Total treatment dose: 68,571 mg (used mean days in macrolide group)	
Outcomes	Adverse events stated as an outcome in trial registration/protocol/paper: unclear Adverse events ascertainment: participant asked + clinical examination (biaural audiograms) Adverse events: data reported Antimicrobial resistance: not reported Death: data reported	
Funding sources	Supported by Pfizer and the Military Medical Consortium for Applied Retroviral Research	
Notes	Concomitant medication: yes	
Risk of bias		
Bias	Authors' judgement	Support for judgement
Random sequence generation (selection bias)	Low risk	Computer-generated randomisation
Allocation concealment (selection bias)	Unclear risk	Allocation not described in detail.

Oldfield 1998 (Continued)

Blinding of participants and personnel (performance bias) All outcomes	Low risk	Identical-appearing placebo
Blinding of outcome assessment (detection bias) All outcomes	Low risk	Blinding of participants and staff
Incomplete outcome data (attrition bias) All outcomes	Unclear risk	Unclear how many are analysed for various outcomes. Reported n = 90 in adverse events section, although only 89 people were randomised
Selective reporting (reporting bias)	Low risk	Adverse events not clearly stated as an outcome. However, standardised ascertainment and reporting of adverse events
Other bias	Low risk	None were identified.

Ozdemir 2011

Methods	Design: randomised, placebo-controlled, parallel-group trial
Participants	Number assigned: 74 children (macrolide n = 37, placebo, n = 37) Gestational age in years (mean \pm SD): macrolide: 27.4 \pm 1.3, placebo: 27.3 \pm 1.8 Setting: secondary care
Interventions	Indication: prevention of bronchopulmonary dysplasia in <i>Ureaplasma urealyticum</i> -positive preterm infants Type of macrolide: clarithromycin Route: intravenous Dose per day: 20 mg/kg Duration of treatment: 10 days Total treatment dose: 198 mg (mean birthweight in macrolide group used)
Outcomes	Adverse events stated as an outcome in trial registration/protocol/paper: no Adverse events ascertainment: unclear Adverse events: incomplete reporting, author contacted. Author reply: "We didn't see any adverse events in both groups" Antimicrobial resistance: not reported Death: data reported
Funding sources	None stated.
Notes	Concomitant medication: yes
Risk of bias	

Bias	Authors' judgement	Support for judgement
Random sequence generation (selection bias)	Unclear risk	Sequence generation not described.
Allocation concealment (selection bias)	Unclear risk	Allocation not described.
Blinding of participants and personnel (performance bias) All outcomes	Unclear risk	Unclear if placebo was identical appearing
Blinding of outcome assessment (detection bias) All outcomes	Low risk	Only objective outcomes (death) reported on.
Incomplete outcome data (attrition bias) All outcomes	Low risk	None lost to follow-up
Selective reporting (reporting bias)	High risk	Adverse events not stated as an outcome, unclear ascertainment, and incomplete reporting of adverse events
Other bias	Low risk	None were identified.

Paknejad 2010

Methods	Design: randomised, placebo-controlled, parallel-group trial
Participants	Number assigned: 40 adults (macrolide n = 20, placebo n = 20) Age in years (min to max): 18.0 to 46.7 Setting: dental care
Interventions	Indication: chronic periodontitis Type of macrolide: azithromycin Route: per oral Dose per day: 500 mg Duration of treatment: 3 days Total treatment dose: 1500 mg
Outcomes	Adverse events stated as an outcome in trial registration/protocol/paper: no Adverse events ascertainment: unclear Adverse events: not reported Antimicrobial resistance: not reported Death: not reported
Funding sources	None stated.
Notes	Concomitant medication: unclear

<i>Risk of bias</i>		
Bias	Authors' judgement	Support for judgement
Random sequence generation (selection bias)	Unclear risk	Sequence generation not described.
Allocation concealment (selection bias)	Unclear risk	Allocation not described.
Blinding of participants and personnel (performance bias) All outcomes	Low risk	Identical-appearing placebo
Blinding of outcome assessment (detection bias) All outcomes	Low risk	No relevant outcomes reported.
Incomplete outcome data (attrition bias) All outcomes	Low risk	Low dropout, unclear which group, reasons given
Selective reporting (reporting bias)	Low risk	Adverse events not stated as an outcome, unclear ascertainment, and no reporting of adverse events
Other bias	Low risk	None were identified.

Pandhi 2014

Methods	Design: randomised, placebo-controlled, parallel-group trial
Participants	Number assigned: 70 children and adults (macrolide n = 35, placebo n = 35) Age in years (mean ± SD): macrolide: 23.00 ± 8.96, placebo: 23.66 ± 8.35 Setting: secondary care
Interventions	Indication: pityriasis rosea Type of macrolide: azithromycin Route: per oral Dose per day: 500 mg (maximum) Duration of treatment: 5 days Total treatment dose: 2500 mg (maximum)
Outcomes	Adverse events stated as an outcome in trial registration/protocol/paper: yes Adverse events ascertainment: participant asked Adverse events: data reported Antimicrobial resistance: not reported Death: not reported
Funding sources	None stated.

Pandhi 2014 (Continued)

Notes	Concomitant medication: unclear	
Risk of bias		
Bias	Authors' judgement	Support for judgement
Random sequence generation (selection bias)	Low risk	Computer-generated randomisation
Allocation concealment (selection bias)	Low risk	Central allocation
Blinding of participants and personnel (performance bias) All outcomes	Low risk	Identical-appearing placebo
Blinding of outcome assessment (detection bias) All outcomes	Low risk	Participants and clinicians blinded.
Incomplete outcome data (attrition bias) All outcomes	Low risk	Low dropout
Selective reporting (reporting bias)	Low risk	Adverse events stated as an outcome, standardised ascertainment, and adverse events reported
Other bias	Low risk	None were identified.

Parchure 2002

Methods	Design: randomised, placebo-controlled, parallel-group trial
Participants	Number assigned: 40 adults and elderly (macrolide n = 20, placebo n = 20) Age in years (mean \pm SD): macrolide: 56 \pm 9, placebo: 54 \pm 10 Setting: secondary care
Interventions	Indication: coronary artery disease and antibodies positive to <i>Chlamydia pneumoniae</i> Type of macrolide: azithromycin Route: per oral Dose per day: 500 mg for 3 days, then 500 mg once a week for an additional 4 weeks Duration of treatment: 5 weeks Total treatment dose: 3500 mg
Outcomes	Adverse events stated as an outcome in trial registration/protocol/paper: no Adverse events ascertainment: unclear Adverse events: not reported Antimicrobial resistance: not reported Death: not reported

Parchure 2002 (Continued)

Funding sources	Supported by the British Heart Foundation	
Notes	Concomitant medication: yes	
<i>Risk of bias</i>		
Bias	Authors' judgement	Support for judgement
Random sequence generation (selection bias)	Unclear risk	Sequence generation not described.
Allocation concealment (selection bias)	Low risk	Central allocation
Blinding of participants and personnel (performance bias) All outcomes	Low risk	Identical-appearing placebo
Blinding of outcome assessment (detection bias) All outcomes	Low risk	Participants and clinicians blinded.
Incomplete outcome data (attrition bias) All outcomes	Low risk	No dropouts
Selective reporting (reporting bias)	High risk	Adverse events not stated as an outcome, unclear ascertainment, and no reporting of adverse events
Other bias	Low risk	None were identified.

Patole 2000

Methods	Design: randomised, placebo-controlled, parallel-group trial
Participants	Number assigned: 73 children (macrolide n = 36, placebo n = 37) Gestational age in weeks (median (IQR)): macrolide: 29 (27 to 30), placebo: 30 (27 to 31) Setting: secondary care
Interventions	Indication: full enteral feeds in preterm infants Type of macrolide: erythromycin ethylsuccinate Route: per oral Dose per day: 48 mg/kg Duration of treatment: until full feeds or maximum of 14 days Total treatment dose: 230 mg (mean birthweight in macrolide group and median time taken to full feeds used)

Patole 2000 (Continued)

Outcomes	Adverse events stated as an outcome in trial registration/protocol/paper: no Adverse events ascertainment: unclear Adverse events: incomplete reporting, however no contact information for author Antimicrobial resistance: not reported Death: not reported	
Funding sources	Authors acknowledge Abbott Australasia.	
Notes	Concomitant medication: yes	
<i>Risk of bias</i>		
Bias	Authors' judgement	Support for judgement
Random sequence generation (selection bias)	Low risk	Computer-generated randomisation
Allocation concealment (selection bias)	Low risk	Sealed, coded envelopes
Blinding of participants and personnel (performance bias) All outcomes	Low risk	Identical-appearing placebo
Blinding of outcome assessment (detection bias) All outcomes	Low risk	Parents and clinicians blinded.
Incomplete outcome data (attrition bias) All outcomes	Low risk	No dropouts
Selective reporting (reporting bias)	High risk	Adverse events not stated as an outcome, unclear ascertainment, and incomplete reporting of adverse events
Other bias	Low risk	None were identified.

Paul 1998

Methods	Design: randomised, placebo-controlled, parallel-group trial
Participants	Number assigned: 437 women (macrolide n = 219, placebo n = 218) Age in years: N/A Setting: secondary care
Interventions	Indication: low birthweight and preterm delivery Type of macrolide: erythromycin stearate Route: per oral Dose per day: 1000 mg

Paul 1998 (Continued)

	Duration of treatment: 6 weeks Total treatment dose: 42,000 mg	
Outcomes	Adverse events stated as an outcome in trial registration/protocol/paper: no Adverse events ascertainment: unclear Adverse events: not reported Antimicrobial resistance: not reported Death: not reported	
Funding sources	None stated.	
Notes	Concomitant medication: unclear	
<i>Risk of bias</i>		
Bias	Authors' judgement	Support for judgement
Random sequence generation (selection bias)	Unclear risk	Sequence generation not described.
Allocation concealment (selection bias)	Unclear risk	Allocation not described.
Blinding of participants and personnel (performance bias) All outcomes	Unclear risk	Unclear if placebo was identical appearing
Blinding of outcome assessment (detection bias) All outcomes	Low risk	No relevant outcomes reported.
Incomplete outcome data (attrition bias) All outcomes	High risk	27% and 24% excluded from the final analysis in the macrolide and placebo groups, respectively; 29 lost to follow-up. Reasons not given
Selective reporting (reporting bias)	High risk	Adverse events not stated as an outcome, unclear ascertainment, and incomplete reporting of adverse events
Other bias	Low risk	None were identified.

Petersen 1997

Methods	Design: randomised, placebo-controlled, parallel-group trial
Participants	Number assigned: 212 adults (macrolide n = 93, placebo n = 93, excluded n = 26) Age in years (median): macrolide: 25, placebo: 26 Setting: primary care

Interventions	Indication: pharyngitis not caused by group A <i>Streptococcus</i> Type of macrolide: erythromycin base Route: per oral Dose per day: 999 mg Duration of treatment: 10 days Total treatment dose: 9990 mg	
Outcomes	Adverse events stated as an outcome in trial registration/protocol/paper: unclear Adverse events ascertainment: participant diary used Adverse events: data reported on day 1, 3, and 6 Antimicrobial resistance: not reported Death: not reported	
Funding sources	Supported by Henry J Kaiser Foundation and The Upjohn Company	
Notes	Concomitant medication: yes	
<i>Risk of bias</i>		
Bias	Authors' judgement	Support for judgement
Random sequence generation (selection bias)	Unclear risk	Sequence generation not described.
Allocation concealment (selection bias)	Unclear risk	Allocation not described.
Blinding of participants and personnel (performance bias) All outcomes	Low risk	Identical-appearing placebo
Blinding of outcome assessment (detection bias) All outcomes	Low risk	Participants and clinicians blinded.
Incomplete outcome data (attrition bias) All outcomes	Low risk	Low dropout, similar between groups
Selective reporting (reporting bias)	Low risk	Adverse events not clearly stated as an outcome. However, standardised ascertainment and adverse events reported. Reported on adverse events as %, not numbers, assume that this is out of the total analysed
Other bias	Low risk	None were identified.

Peterson 1996

Methods	Design: randomised, placebo-controlled, 4-armed trial
Participants	Number assigned: 89 adults and elderly (macrolide n = 55, placebo n = 34) Age in years (mean (range)): macrolide: 51.7 (26 to 77), placebo: 48.4 (22 to 76) Setting: secondary care
Interventions	Indication: duodenal ulcer Type of macrolide: clarithromycin Route: per oral Dose per day: 1500 mg Duration of treatment: 14 days Total treatment dose: 21,000 mg
Outcomes	Adverse events stated as an outcome in trial registration/protocol/paper: yes Adverse events ascertainment: physical + clinical examination (lab tests) Adverse events: data reported Antimicrobial resistance: not reported Death: not reported
Funding sources	Study supported by Glaxo Wellcome Inc.
Notes	Concomitant medication: yes Note: this is a 4-armed randomised controlled trial (placebo, clarithromycin, ranitidine bismuth citrate, ranitidine bismuth citrate + clarithromycin). Importantly, the participants in both the macrolide and the placebo group received a placebo at some time to ensure blinding in all groups

Risk of bias

Bias	Authors' judgement	Support for judgement
Random sequence generation (selection bias)	Unclear risk	Sequence generation not described.
Allocation concealment (selection bias)	Unclear risk	Allocation not described.
Blinding of participants and personnel (performance bias) All outcomes	Low risk	Identical-appearing placebo
Blinding of outcome assessment (detection bias) All outcomes	Low risk	Participants and clinicians blinded.
Incomplete outcome data (attrition bias) All outcomes	Low risk	Dropouts due to adverse events reported.

Peterson 1996 (Continued)

Selective reporting (reporting bias)	Low risk	Adverse events stated as an outcome, standardised ascertainment, and adverse events reported
Other bias	Unclear risk	Participants were assigned in a 2:1 ratio.

Pierce 1996

Methods	Design: randomised, placebo-controlled, parallel-group trial	
Participants	Number assigned: 682 adults and elderly (macrolide n = 341, placebo n = 341) Age in years (mean (range)): macrolide: 37.5 (22 to 60), placebo: 37.6 (20 to 65) Setting: unclear	
Interventions	Indication: prevention of disseminated <i>Mycobacterium avium</i> complex infection in people with AIDS Type of macrolide: clarithromycin Route: per oral Dose per day: 1000 mg Duration of treatment: 315 days (mean duration of treatment in macrolide group used) Total treatment dose: 315,000 mg	
Outcomes	Adverse events stated as an outcome in trial registration/protocol/paper: yes Adverse events ascertainment: unclear Adverse events: data reported Antimicrobial resistance: data reported Death: data reported	
Funding sources	Supported by a grant from Abbott Laboratories	
Notes	Concomitant medication: yes	

Risk of bias

Bias	Authors' judgement	Support for judgement
Random sequence generation (selection bias)	Low risk	Computer-generated block randomisation
Allocation concealment (selection bias)	Low risk	Central allocation
Blinding of participants and personnel (performance bias) All outcomes	Low risk	Identical-appearing placebo
Blinding of outcome assessment (detection bias)	Low risk	Participants and staff blinded.

Pierce 1996 (Continued)

All outcomes		
Incomplete outcome data (attrition bias) All outcomes	Low risk	Few participants lost to follow-up. Withdrawal due to adverse events reported
Selective reporting (reporting bias)	Low risk	Adverse events stated as an outcome. Unclear ascertainment, but clear statement about the approach used to summarise adverse events. Adverse events reported in detail. Authors only present adverse events as % - calculations done on all participants enrolled/treated
Other bias	Low risk	None were identified.

Pinto 2012

Methods	Design: randomised, placebo-controlled, parallel-group trial
Participants	Number assigned: 185 children (macrolide n = 88, placebo n = 97) Age in months (mean \pm SD): macrolide: 3.08 \pm 2.23, placebo: 3.12 \pm 2.29 Setting: secondary care
Interventions	Indication: acute bronchiolitis Type of macrolide: azithromycin Route: per oral Dose per day: 10 mg/kg Duration of treatment: 7 days Total treatment dose: 394 mg (current weight in macrolide group used)
Outcomes	Adverse events stated as an outcome in trial registration/protocol/paper: no Adverse events ascertainment: unclear Adverse events: not reported Antimicrobial resistance: not reported Death: not reported
Funding sources	Supported by Fundacao de Amparo a Pesquisa do Estado do Rio Grande do Sul
Notes	Concomitant medication: yes

Risk of bias

Bias	Authors' judgement	Support for judgement
Random sequence generation (selection bias)	Unclear risk	Sequence generation not described.
Allocation concealment (selection bias)	Unclear risk	Allocation not described.

Pinto 2012 (Continued)

Blinding of participants and personnel (performance bias) All outcomes	Unclear risk	Unclear if placebo was identical appearing
Blinding of outcome assessment (detection bias) All outcomes	Low risk	No relevant outcomes reported.
Incomplete outcome data (attrition bias) All outcomes	Low risk	1 participant in placebo group lost to follow-up.
Selective reporting (reporting bias)	High risk	Adverse events not stated as an outcome, unclear ascertainment, and no reporting of adverse events
Other bias	Low risk	None were identified.

Pradeep 2011

Methods	Design: randomised, placebo-controlled, parallel-group trial	
Participants	Number assigned: 40 adults (macrolide n = 20, placebo n = 20) Age in years (mean ± SD (range)): macrolide: 35.2 ± 6.0 (26 to 45), placebo: 37.3 ± 5.7 (29 to 48) Setting: dental care	
Interventions	Indication: chronic periodontitis Type of macrolide: clarithromycin Route: per oral Dose per day: 1000 mg Duration of treatment: 3 days Total treatment dose: 3000 mg	
Outcomes	Adverse events stated as an outcome in trial registration/protocol/paper: no Adverse events ascertainment: unclear Adverse events: incomplete reporting, author contacted Antimicrobial resistance: not reported Death: not reported	
Funding sources	Stated that project is self funded	
Notes	Concomitant medication: unclear	
<i>Risk of bias</i>		
Bias	Authors' judgement	Support for judgement

Pradeep 2011 (Continued)

Random sequence generation (selection bias)	Low risk	Computer-generated randomisation.
Allocation concealment (selection bias)	Unclear risk	Allocation not described.
Blinding of participants and personnel (performance bias) All outcomes	Low risk	Identical-appearing placebo.
Blinding of outcome assessment (detection bias) All outcomes	Low risk	Examiner and participant blinded.
Incomplete outcome data (attrition bias) All outcomes	Low risk	10% and 5% of participants were lost to follow-up in the macrolide and placebo groups, respectively
Selective reporting (reporting bias)	Low risk	Adverse events not stated as an outcome, unclear ascertainment, and incomplete reporting of adverse events
Other bias	Low risk	None were identified.

Pradeep 2013

Methods	Design: randomised, placebo-controlled, parallel-group trial
Participants	Number assigned: 61 adults (macrolide n = 31, placebo n = 30) Age in years (range): 30 to 50 Setting: dental care
Interventions	Indication: chronic periodontitis in smokers Type of macrolide: azithromycin Route: topical Dose per day: 0.5% gel Duration of treatment: 1 day Total treatment dose: N/A
Outcomes	Adverse events stated as an outcome in trial registration/protocol/paper: unclear Adverse events ascertainment: participant asked Adverse events: incomplete reporting, author contacted Antimicrobial resistance: not reported Death: not reported
Funding sources	None stated. Authors acknowledge Micro Labs and Purac Biomaterials for providing samples of gel and antibiotics
Notes	Concomitant medication: unclear

<i>Risk of bias</i>		
Bias	Authors' judgement	Support for judgement
Random sequence generation (selection bias)	Low risk	Computer-generated randomisation
Allocation concealment (selection bias)	Unclear risk	Allocation not described in detail.
Blinding of participants and personnel (performance bias) All outcomes	Unclear risk	Placebo gel not described.
Blinding of outcome assessment (detection bias) All outcomes	Low risk	No adverse events reported.
Incomplete outcome data (attrition bias) All outcomes	Low risk	Low dropout, similar across groups
Selective reporting (reporting bias)	High risk	Adverse events not clearly stated as an outcome. Standardised ascertainment, but incomplete reporting of adverse events
Other bias	Low risk	None were identified.

Rajaci 2006

Methods	Design: randomised, placebo-controlled, parallel-group trial
Participants	Number assigned: 94 children and adults (macrolide n = 38, placebo n = 42, excluded n = 12) Age in years (mean ± SD): macrolide: 23.87 ± 4.99, placebo: 22.59 ± 5.06 Setting: secondary care
Interventions	Indication: idiopathic preterm labor Type of macrolide: erythromycin Route: per oral Dose per day: 1600 mg Duration of treatment: 10 days Total treatment dose: 16,000 mg
Outcomes	Adverse events stated as an outcome in trial registration/protocol/paper: unclear Adverse events ascertainment: participant asked Adverse events: incomplete reporting, author contacted Antimicrobial resistance: not reported Death: not reported

Rajaci 2006 (Continued)

Funding sources	None stated.	
Notes	Concomitant medication: yes	
<i>Risk of bias</i>		
Bias	Authors' judgement	Support for judgement
Random sequence generation (selection bias)	Unclear risk	Sequence generation not described.
Allocation concealment (selection bias)	Unclear risk	Allocation not described in detail.
Blinding of participants and personnel (performance bias) All outcomes	Low risk	Identical-appearing placebo
Blinding of outcome assessment (detection bias) All outcomes	Low risk	No adverse events reported.
Incomplete outcome data (attrition bias) All outcomes	Unclear risk	5 participants had no follow-up, and a further 3 stopped medication (9%). Reasons not given, unclear in which group
Selective reporting (reporting bias)	High risk	Adverse events not clearly stated as an outcome. Standardised ascertainment, but incomplete reporting of adverse event
Other bias	Low risk	None were identified.

Reignier 2002

Methods	Design: randomised, placebo-controlled, parallel-group trial
Participants	Number assigned: 48 adults and elderly (macrolide n = 25, placebo n = 23) Age in years (mean ± SD): macrolide: 70 ± 2, placebo: 66 ± 3 Setting: secondary care
Interventions	Indication: enteral feeding in mechanically ventilated, critically ill individuals Type of macrolide: erythromycin lactobionate Route: intravenous Dose per day: 1000 mg Duration of treatment: 5 days Total treatment dose: 5000 mg

Reignier 2002 (Continued)

Outcomes	Adverse events stated as an outcome in trial registration/protocol/paper: no Adverse events ascertainment: unclear Adverse events: incomplete reporting, however no contact details for author Antimicrobial resistance: not reported Death: data reported	
Funding sources	None stated.	
Notes	Concomitant medication: yes	
<i>Risk of bias</i>		
Bias	Authors' judgement	Support for judgement
Random sequence generation (selection bias)	Unclear risk	Sequence generation not described.
Allocation concealment (selection bias)	Unclear risk	Allocation not described.
Blinding of participants and personnel (performance bias) All outcomes	Unclear risk	Unclear if placebo was identical appearing
Blinding of outcome assessment (detection bias) All outcomes	Unclear risk	Unclear if participants and clinicians were blinded. Death is an objective outcome
Incomplete outcome data (attrition bias) All outcomes	Low risk	Low dropout, reasons given
Selective reporting (reporting bias)	High risk	Adverse events not stated as an outcome, unclear ascertainment, and incomplete reporting of adverse events
Other bias	Low risk	None were identified.

Robins-Browne 1983

Methods	Design: randomised, placebo-controlled, parallel-group trial
Participants	Number assigned: 78 children (macrolide n = 39, placebo n = 39) Age in months: (mean): macrolide: 9.1, placebo: 7.4 Setting: secondary care
Interventions	Indication: acute non-specific gastroenteritis Type of macrolide: erythromycin ethylsuccinate Route: per oral Dose per day: 40 mg/kg

Robins-Browne 1983 (Continued)

	Duration of treatment: 5 days Total treatment dose: N/A	
Outcomes	Adverse events stated as an outcome in trial registration/protocol/paper: no Adverse events ascertainment: unclear Adverse events: not reported Antimicrobial resistance: not reported (only at baseline) Death: data reported	
Funding sources	Study supported by the South African Medical Research Council, the University of Natal, and Abbott Laboratories	
Notes	Concomitant medication: yes	
<i>Risk of bias</i>		
Bias	Authors' judgement	Support for judgement
Random sequence generation (selection bias)	Unclear risk	Sequence generation not described.
Allocation concealment (selection bias)	Low risk	Sequentially numbered, identical drug containers
Blinding of participants and personnel (performance bias) All outcomes	Low risk	Identical-appearing placebo
Blinding of outcome assessment (detection bias) All outcomes	Low risk	Paediatricians, nurses, and children/parents blinded.
Incomplete outcome data (attrition bias) All outcomes	Low risk	Low dropout, similar between groups. Reasons given.
Selective reporting (reporting bias)	High risk	Adverse events not stated as an outcome, unclear ascertainment, and no reporting of adverse events
Other bias	Low risk	None were identified.

Roca 2016a

Methods	Design: randomised, placebo-controlled, parallel-group trial	
Participants	Number assigned: 829 adults (macrolide n = 414, placebo n = 415) Age in years (median (IQR)): macrolide: 26.0 (22.0 to 30.0), placebo: 25.0 (22.0 to 30.0) Setting: secondary care	

Interventions	Indication: bacterial carriage in mothers and their offspring Type of macrolide: azithromycin Route: per oral Dose per day: 2000 mg Duration of treatment: 1 day Total treatment dose: 2000 mg	
Outcomes	Adverse events stated as an outcome in trial registration/protocol/paper: yes Adverse events ascertainment: participants asked + clinical examination Adverse events: incomplete reporting, author contacted Antimicrobial resistance: data reported Death: data reported	
Funding sources	Study supported by the UK Medical Research Council, the UK Department for International Development, and the EDCTP2 programme supported by the European Union	
Notes	Concomitant medication: yes	
<i>Risk of bias</i>		
Bias	Authors' judgement	Support for judgement
Random sequence generation (selection bias)	Low risk	Block randomisation.
Allocation concealment (selection bias)	Low risk	Central allocation.
Blinding of participants and personnel (performance bias) All outcomes	Low risk	Identical-appearing placebo.
Blinding of outcome assessment (detection bias) All outcomes	Low risk	Mothers and clinicians blinded. Death and AMR objective outcomes
Incomplete outcome data (attrition bias) All outcomes	Low risk	5% and 4% dropouts in the macrolide and placebo groups, respectively
Selective reporting (reporting bias)	Unclear risk	Adverse events stated as an outcome, standardised ascertainment, but incomplete reporting of adverse events (complete after author reply)
Other bias	Low risk	None were identified.

Roy 1998

Methods	Design: randomised, placebo-controlled, parallel-group trial	
Participants	Number assigned: 94 children (macrolide n = 46, placebo n = 48) Age in months (mean ± SD): macrolide: 43.5 ± 12.2, placebo: 43.6 ± 10.6 Setting: secondary care	
Interventions	Indication: cholera Type of macrolide: erythromycin Route: per oral Dose per day: 50 mg/kg Duration of treatment: 3 days Total treatment dose: 1560 mg (mean weight in macrolide group used)	
Outcomes	Adverse events stated as an outcome in trial registration/protocol/paper: unclear Adverse events ascertainment: clinical examination (lab tests) Adverse events: not reported Antimicrobial resistance: not reported Death: not reported	
Funding sources	Supported by the International Centre for Diarrhoeal Disease Research, Bangladesh	
Notes	Concomitant medication: yes	
<i>Risk of bias</i>		
Bias	Authors' judgement	Support for judgement
Random sequence generation (selection bias)	Unclear risk	Sequence generation not described.
Allocation concealment (selection bias)	Unclear risk	Allocation not described.
Blinding of participants and personnel (performance bias) All outcomes	Unclear risk	Unclear if placebo was identical appearing
Blinding of outcome assessment (detection bias) All outcomes	Low risk	Dropouts not reported. However, it seems like all participants are included in the final analysis
Incomplete outcome data (attrition bias) All outcomes	Low risk	No adverse events reported.
Selective reporting (reporting bias)	High risk	Adverse events not clearly stated as an outcome. Standardised ascertainment, but no adverse events reported
Other bias	Low risk	None were identified.

Methods	Design: randomised, placebo-controlled, parallel-group trial	
Participants	Number assigned: 282 participants (macrolide n = 146, placebo n = 136) Age in years: N/A Setting: unclear	
Interventions	Indication: acne Type of macrolide: erythromycin Route: topical Dose per day: 1% gel/cream twice a day Duration of treatment: 3 months Total treatment dose: N/A	
Outcomes	Adverse events stated as an outcome in trial registration/protocol/paper: no Adverse events ascertainment: unclear Adverse events: data reported Antimicrobial resistance: not reported Death: not reported	
Funding sources	None stated.	
Notes	Concomitant medication: unclear	
<i>Risk of bias</i>		
Bias	Authors' judgement	Support for judgement
Random sequence generation (selection bias)	Unclear risk	Sequence generation not described.
Allocation concealment (selection bias)	Unclear risk	Allocation not described.
Blinding of participants and personnel (performance bias) All outcomes	Low risk	Identical-appearing placebo
Blinding of outcome assessment (detection bias) All outcomes	Low risk	Participants and clinicians blinded.
Incomplete outcome data (attrition bias) All outcomes	Unclear risk	7% dropout, unclear in which group. Reasons unclear
Selective reporting (reporting bias)	Low risk	Adverse events not stated as an outcome, unclear ascertainment. However, adverse events reported
Other bias	Low risk	None were identified.

Sadreddini 2009

Methods	Design: randomised, placebo-controlled, parallel-group trial
Participants	Number assigned: 108 adults and elderly (macrolide n = 54, placebo n = 54) Age in years (mean \pm SD): macrolide: 55.71 \pm 11.19, placebo: 52.73 \pm 10.25 Setting: secondary care
Interventions	Indication: knee effusion due to osteoarthritis Type of macrolide: erythromycin Route: per oral Dose per day: 800 mg Duration of treatment: 12 weeks Total treatment dose: 67,200 mg
Outcomes	Adverse events stated as an outcome in trial registration/protocol/paper: unclear Adverse events ascertainment: unclear Adverse events: data reported Antimicrobial resistance: not reported Death: not reported
Funding sources	None stated.
Notes	Concomitant medication: yes

Risk of bias

Bias	Authors' judgement	Support for judgement
Random sequence generation (selection bias)	Low risk	Random number table.
Allocation concealment (selection bias)	Unclear risk	Allocation not described.
Blinding of participants and personnel (performance bias) All outcomes	Low risk	Identical-appearing placebo
Blinding of outcome assessment (detection bias) All outcomes	Low risk	Participants and clinicians blinded.
Incomplete outcome data (attrition bias) All outcomes	Low risk	6% and 2% dropout in the macrolide and placebo groups, respectively
Selective reporting (reporting bias)	Low risk	Adverse events not clearly stated as an outcome and unclear ascertainment. However, adverse events reported
Other bias	Low risk	None were identified.

Saiman 2003

Methods	Design: randomised, placebo-controlled, parallel-group trial	
Participants	Number assigned: 185 children and adults (macrolide n = 87, placebo n = 98) Age in years (mean ± SD): macrolide: 20.2 ± 7.9, placebo: 20.6 ± 8.6 Setting: secondary care	
Interventions	Indication: people with cystic fibrosis chronically infected with <i>Pseudomonas aeruginosa</i> Type of macrolide: azithromycin Route: per oral Dose per week: 1500 mg (maximum) Duration of treatment: 168 days Total treatment dose: 36,000 mg (maximum)	
Outcomes	Adverse events stated as an outcome in trial registration/protocol/paper: yes Adverse events ascertainment: participant asked + clinical examination Adverse events: data reported Antimicrobial resistance: data reported Death: not reported	
Funding sources	Study supported by the Cystic Fibrosis Foundation. Authors acknowledge supplying company (Pfizer Pharmaceuticals)	
Notes	Concomitant medication: yes	
Risk of bias		
Bias	Authors' judgement	Support for judgement
Random sequence generation (selection bias)	Low risk	Central computer-generated randomisation.
Allocation concealment (selection bias)	Low risk	Central allocation.
Blinding of participants and personnel (performance bias) All outcomes	Low risk	Active treatment and placebo supplied from the same company and packed identically
Blinding of outcome assessment (detection bias) All outcomes	Low risk	All study personnel and participants were blinded.
Incomplete outcome data (attrition bias) All outcomes	Low risk	5% and 6% lost to follow-up in the macrolide and placebo groups, respectively. Reasons given
Selective reporting (reporting bias)	High risk	Adverse events stated as an outcome. Standardised ascertainment, adverse events reported. However, adverse events were only reported if at least 15% of participants in

Saiman 2003 (Continued)

		the macrolide group experienced the adverse event
Other bias	Low risk	None were identified.

Saiman 2010

Summary 2016

Methods	Design: randomised, placebo-controlled, parallel-group trial	
Participants	Number assigned: 263 children (macrolide n = 131, placebo n = 132) Age in years (mean ± SD): macrolide: 10.7 ± 3.25, placebo: 10.6 ± 3.10 Setting: secondary care	
Interventions	Indication: cystic fibrosis (uninfected with <i>Pseudomonas aeruginosa</i>) Type of macrolide: azithromycin Route: per oral Dose per week: 1500 mg (maximum) Duration of treatment: 168 days Total treatment dose: 36,000 mg (maximum)	
Outcomes	Adverse events stated as an outcome in trial registration/protocol/paper: yes Adverse events ascertainment: participants asked + clinical examination/lab tests Adverse events: data reported Antimicrobial resistance: data reported Death: not reported	
Funding sources	Study funded by CF Foundation Therapeutics Inc. Authors acknowledge supplying company (Pfizer)	
Notes	Concomitant medication: yes	
Risk of bias		
Bias	Authors' judgement	Support for judgement
Random sequence generation (selection bias)	Low risk	Centralised computer-generated randomisation
Allocation concealment (selection bias)	Low risk	Central allocation
Blinding of participants and personnel (performance bias) All outcomes	Low risk	Identical-appearing placebo
Blinding of outcome assessment (detection bias) All outcomes	Low risk	All study personnel and participants were blinded.

Saiman 2010 (Continued)

Incomplete outcome data (attrition bias) All outcomes	Low risk	Low dropout, similar across groups
Selective reporting (reporting bias)	High risk	Adverse events stated as an outcome, standardised ascertainment, and reporting of adverse events. However, adverse events were only reported on if at least 10% of participants in either of the groups experienced the adverse event
Other bias	Low risk	None were identified.

Sampaio 2011

Methods	Design: randomised, placebo-controlled, parallel-group trial	
Participants	Number assigned: 40 adults (macrolide n = 20, placebo n = 20) Age in years (mean ± SD): macrolide: 44.40 ± 7.42, placebo: 43.52 ± 5.90 Setting: dental care	
Interventions	Indication: chronic periodontitis Type of macrolide: azithromycin Route: per oral Dose per day: 500 mg Duration of treatment: 5 days Total treatment dose: 2500 mg	
Outcomes	Adverse events stated as an outcome in trial registration/protocol/paper: unclear Adverse events ascertainment: participant asked Adverse events: data reported Antimicrobial resistance: not reported Death: not reported	
Funding sources	Study supported by Conselho Nacional de Desenvolvimento Cientifico e Tecnológico, Brazil	
Notes	Concomitant medication: unclear	
<i>Risk of bias</i>		
Bias	Authors' judgement	Support for judgement
Random sequence generation (selection bias)	Low risk	Computer-generated randomisation
Allocation concealment (selection bias)	Low risk	Independent person did the allocation.

Sampaio 2011 (Continued)

Blinding of participants and personnel (performance bias) All outcomes	Low risk	Identical-appearing placebo
Blinding of outcome assessment (detection bias) All outcomes	Low risk	Examiners, participants, and biostatisticians blinded.
Incomplete outcome data (attrition bias) All outcomes	Low risk	No dropouts
Selective reporting (reporting bias)	Low risk	Adverse events not clearly stated as an outcome. However, standardised ascertainment and adverse events reported
Other bias	Low risk	None were identified.

Sander 2002

2002

Methods	Design: randomised, placebo-controlled, 4-armed trial	
Participants	Number assigned: 272 adults and elderly (macrolide n = 136, placebo n = 136) Age in years (range): 61 to 69 Setting: secondary care	
Interventions	Indication: carotid atherosclerosis Type of macrolide: roxithromycin Route: per oral Dose per day: 300 mg Duration of treatment: 30 days Total treatment dose: 9000 mg	
Outcomes	Adverse events stated as an outcome in trial registration/protocol/paper: no Adverse events ascertainment: unclear Adverse events: not reported Antimicrobial resistance: not reported Death: data reported	
Funding sources	None stated.	
Notes	Concomitant medication: yes Note: within the 2 groups (macrolide versus placebo) <i>Chlamydia pneumoniae</i> positive and negative are presented as 1 group - i.e. 2 arms instead of 4 arms	
Risk of bias		
Bias	Authors' judgement	Support for judgement

Sander 2002 (Continued)

Random sequence generation (selection bias)	Low risk	Computer-generated randomisation
Allocation concealment (selection bias)	Unclear risk	Allocation not described.
Blinding of participants and personnel (performance bias) All outcomes	Low risk	Identical-appearing placebo
Blinding of outcome assessment (detection bias) All outcomes	Low risk	Blinding of participants and clinicians. Only report on objective outcome (death)
Incomplete outcome data (attrition bias) All outcomes	Low risk	< 5% dropout during the 4-year follow-up. All reported as deaths
Selective reporting (reporting bias)	High risk	Adverse events not stated as an outcome, unclear ascertainment, no reporting of adverse events
Other bias	Low risk	None were identified.

Schalen 1993

Methods	Design: randomised, placebo-controlled, parallel-group trial
Participants	Number assigned: 106 adults (macrolide n = 53, placebo n = 53) Age in years (mean): macrolide: 33.6, placebo: 38.3 Setting: secondary care
Interventions	Indication: acute laryngitis Type of macrolide: erythromycin Route: per oral Dose per day: 1000 mg Duration of treatment: 5 days Total treatment dose: 5000 mg
Outcomes	Adverse events stated as an outcome in trial registration/protocol/paper: no Adverse events ascertainment: unclear Adverse events: not reported Antimicrobial resistance: not reported Death: not reported
Funding sources	Study supported by Abbott Scandinavia AB, Sweden.
Notes	Concomitant medication: unclear
<i>Risk of bias</i>	

Schalen 1993 (Continued)

Bias	Authors' judgement	Support for judgement
Random sequence generation (selection bias)	Unclear risk	Sequence generation not described.
Allocation concealment (selection bias)	Unclear risk	Allocation not described.
Blinding of participants and personnel (performance bias) All outcomes	Low risk	Identical-appearing placebo
Blinding of outcome assessment (detection bias) All outcomes	Low risk	Participants and clinicians blinded. No relevant outcome reported
Incomplete outcome data (attrition bias) All outcomes	Low risk	7% dropout, unclear which group. Reasons given.
Selective reporting (reporting bias)	High risk	Adverse events not stated as an outcome, unclear ascertainment, no reporting of adverse events
Other bias	Low risk	None were identified.

Schwameis 2017

Methods	Design: randomised, placebo-controlled, parallel-group trial
Participants	Number assigned: 1371 adults (macrolide n = 685, placebo n = 686) Age in years (mean \pm SD): macrolide: 44.2 \pm 15.3, placebo: 43.7 \pm 14.8 Setting: unclear
Interventions	Indication: prevention of Lyme borreliosis in people bitten by European ticks Type of macrolide: azithromycin Route: topical Dose per day: N/A (10% gel twice per day) Duration of treatment: 3 days Total treatment dose: N/A
Outcomes	Adverse events stated as an outcome in trial registration/protocol/paper: yes Adverse events ascertainment: participants asked + clinical examination Adverse events: data reported Antimicrobial resistance: not reported Death: data reported
Funding sources	Study supported by Ixodes AG.

Schwameis 2017 (Continued)

Notes	Concomitant medication: unclear Note: trial stopped early as a futility analysis showed that the prespecified primary end-point was not reached in the intention-to-treat population	
<i>Risk of bias</i>		
Bias	Authors' judgement	Support for judgement
Random sequence generation (selection bias)	Low risk	Computer-generated randomisation
Allocation concealment (selection bias)	Low risk	Central allocation
Blinding of participants and personnel (performance bias) All outcomes	Low risk	Identical-appearing placebo
Blinding of outcome assessment (detection bias) All outcomes	Low risk	Participants and trial staff blinded.
Incomplete outcome data (attrition bias) All outcomes	Low risk	Adverse events reported for all allocated participants.
Selective reporting (reporting bias)	Low risk	Adverse events stated as an outcome, standardised ascertainment, and adverse events reported
Other bias	Low risk	None were identified.

Seemungal 2008

Methods	Design: randomised, placebo-controlled, parallel-group trial
Participants	Number assigned: 109 adults and elderly (macrolide n = 53, placebo n = 56) Age in years (mean ± SD): macrolide: 66.54 ± 8.10, placebo: 67.79 ± 9.08 Setting: secondary care
Interventions	Indication: chronic obstructive pulmonary disease Type of macrolide: erythromycin stearate Route: per oral Dose per day: 500 mg Duration of treatment: 1 year Total treatment dose: 182,500 mg
Outcomes	Adverse events stated as an outcome in trial registration/protocol/paper: unclear Adverse events ascertainment: participant diary + clinical examination/lab tests Adverse events: data reported

Seemungal 2008 (Continued)

	Antimicrobial resistance: data reported Death: data reported	
Funding sources	Supported by the British Lung Foundation	
Notes	Concomitant medication: yes	
<i>Risk of bias</i>		
Bias	Authors' judgement	Support for judgement
Random sequence generation (selection bias)	Low risk	Computer-generated randomisation.
Allocation concealment (selection bias)	Low risk	Central allocation.
Blinding of participants and personnel (performance bias) All outcomes	Low risk	Identical-appearing placebo.
Blinding of outcome assessment (detection bias) All outcomes	Low risk	Participants and clinicians blinded.
Incomplete outcome data (attrition bias) All outcomes	Low risk	17% and 18% dropout in the macrolide and placebo groups, respectively. However, reasons given
Selective reporting (reporting bias)	Low risk	Adverse events not clearly stated as an outcome. However, standardised ascertainment and adverse events reported
Other bias	Low risk	None were identified.

Serisier 2013

Methods	Design: randomised, placebo-controlled, parallel-group trial
Participants	Number assigned: 117 adults and elderly (macrolide n = 59, placebo n = 58) Age in years (mean ± SD): macrolide: 63.5 ± 9.5, placebo: 61.1 ± 10.5 Setting: secondary care
Interventions	Indication: non-cystic fibrosis bronchiectasis Type of macrolide: erythromycin ethylsuccinate Route: per oral Dose per day: 800 mg Duration of treatment: 336 days Total treatment dose: 268,800 mg

Serisier 2013 (Continued)

Outcomes	Adverse events stated as an outcome in trial registration/protocol/paper: yes Adverse events ascertainment: clinical examination (laboratory tests, audiometry) Adverse events: data reported Antimicrobial resistance: not reported Death: reported that no deaths occurred	
Funding sources	Study funded by Mater Adult Respiratory Research Trust Fund.	
Notes	Concomitant medication: yes	
<i>Risk of bias</i>		
Bias	Authors' judgement	Support for judgement
Random sequence generation (selection bias)	Low risk	Computer-generated block randomisation
Allocation concealment (selection bias)	Low risk	Central allocation
Blinding of participants and personnel (performance bias) All outcomes	Low risk	Identical-appearing placebo
Blinding of outcome assessment (detection bias) All outcomes	Low risk	Participants, trial supervisors, and all staff directly involved in participant care were blinded
Incomplete outcome data (attrition bias) All outcomes	Low risk	Low dropout. Adverse events resulting in discontinuation are reported
Selective reporting (reporting bias)	Low risk	Adverse events stated as an outcome, standardised ascertainment, adverse events reported
Other bias	Low risk	None were identified.

Shafuddin 2015

Methods	Design: randomised, placebo-controlled, 3-armed trial
Participants	Number assigned: 191 adults and elderly (macrolide n = 97, placebo n = 94) Age in years (mean \pm SD): macrolide: 67.6 \pm 7.85, placebo: 66.7 \pm 8.7 Setting: secondary care
Interventions	Indication: chronic obstructive pulmonary disease Type of macrolide: roxithromycin Route: per oral Dose per day: 300 mg

	Duration of treatment: 84 days Total treatment dose: 25,200 mg	
Outcomes	Adverse events stated as an outcome in trial registration/protocol/paper: yes Adverse events ascertainment: participant diary + clinical examination/lab tests Adverse events: data reported Antimicrobial resistance: not reported Death: data reported	
Funding sources	Study supported by Sanofi-Aventis Australia Pty.	
Notes	Concomitant medication: unclear	
<i>Risk of bias</i>		
Bias	Authors' judgement	Support for judgement
Random sequence generation (selection bias)	Unclear risk	Randomisation sequence not described.
Allocation concealment (selection bias)	Low risk	Central allocation
Blinding of participants and personnel (performance bias) All outcomes	Low risk	Placebo and active treatment supplied by same company.
Blinding of outcome assessment (detection bias) All outcomes	Low risk	Participants and clinicians blinded.
Incomplete outcome data (attrition bias) All outcomes	Low risk	Low dropout, reasons given
Selective reporting (reporting bias)	Low risk	Adverse events stated as an outcome, standardised ascertainment, and adverse events reported
Other bias	Low risk	None were identified.

Shanson 1985

Methods	Design: randomised, placebo-controlled, parallel-group trial
Participants	Number assigned: 109 adults and elderly (macrolide n = 56, placebo n = 53) Age in years (range): 18 to 78 Setting: dental care

Interventions	Indication: prophylaxis of streptococcal bacteraemia after dental extraction Type of macrolide: erythromycin stearate Route: per oral Dose per day: 1500 mg Duration of treatment: 1 day Total treatment dose: 1500 mg
Outcomes	Adverse events stated as an outcome in trial registration/protocol/paper: yes Adverse events ascertainment: participant diary used Adverse events: data reported Antimicrobial resistance: not reported Death: not reported
Funding sources	Supported by a grant from Abbott Laboratories
Notes	Concomitant medication: yes Note: randomised participants were also allocated alternatively for different measurement methods for adverse events (1 with leading questions about adverse events and 1 without) . However, adverse events are reported as a total

Risk of bias

Bias	Authors' judgement	Support for judgement
Random sequence generation (selection bias)	Unclear risk	Sequence generation not described.
Allocation concealment (selection bias)	Low risk	Coded envelopes were used with identical-appearing content. Allocation done by nurse
Blinding of participants and personnel (performance bias) All outcomes	Low risk	Identical-appearing placebo
Blinding of outcome assessment (detection bias) All outcomes	Low risk	Participants and clinicians blinded.
Incomplete outcome data (attrition bias) All outcomes	Low risk	No dropouts
Selective reporting (reporting bias)	Low risk	Adverse events stated as an outcome, standardised ascertainment, and adverse events reported
Other bias	Low risk	None were identified.

Simpson 2008

Methods	Design: randomised, placebo-controlled, parallel-group trial	
Participants	Number assigned: 46 adults and elderly (macrolide n = 23, placebo n = 23) Age in years (mean (range)): macrolide: 60 (27 to 80), placebo: 55 (27 to 77) Setting: secondary care	
Interventions	Indication: refractory asthma Type of macrolide: clarithromycin Route: per oral Dose per day: 1000 mg Duration of treatment: 8 weeks Total treatment dose: 56,000 mg	
Outcomes	Adverse events stated as an outcome in trial registration/protocol/paper: unclear Adverse events ascertainment: participant asked Adverse events: incomplete reporting, author contacted Antimicrobial resistance: not reported Death: not reported	
Funding sources	Supported by the National Health and Medical Research Council of Australia	
Notes	Concomitant medication: yes	
<i>Risk of bias</i>		
Bias	Authors' judgement	Support for judgement
Random sequence generation (selection bias)	Low risk	Computer-generated randomisation
Allocation concealment (selection bias)	Low risk	Central allocation
Blinding of participants and personnel (performance bias) All outcomes	Low risk	Identical-appearing placebo
Blinding of outcome assessment (detection bias) All outcomes	Low risk	Participants and clinicians blinded. No adverse events reported
Incomplete outcome data (attrition bias) All outcomes	Low risk	1 participant in placebo group was withdrawn as the participant did not complete first week treatment
Selective reporting (reporting bias)	High risk	Adverse events not clearly stated as an outcome. Standardised ascertainment. However, incomplete reporting of adverse events

Simpson 2008 (Continued)

Other bias	Low risk	None were identified.
------------	----------	-----------------------

Sinisalo 2002

Methods	Design: randomised, placebo-controlled, parallel-group trial
Participants	Number assigned: 152 adults and elderly (macrolide n = 74, placebo n = 74, excluded n = 4) Age in years (mean \pm SD): macrolide: 64 \pm 10, placebo: 63 \pm 11 Setting: secondary care
Interventions	Indication: unstable angina or non-Q-wave myocardial infarction Type of macrolide: clarithromycin Route: per oral Dose per day: 500 mg Duration of treatment: 85 days Total treatment dose: 42,500 mg
Outcomes	Adverse events stated as an outcome in trial registration/protocol/paper: unclear Adverse events ascertainment: clinical examination (ECG, lab tests) Adverse events reported: data reported Antimicrobial resistance: not reported Death: data reported
Funding sources	Supported by the Aarno Koskela Foundation and the Finnish Foundation for Cardiovascular Research. Authors acknowledge Abbott Laboratories for supplying trial medication
Notes	Concomitant medication: yes

Risk of bias

Bias	Authors' judgement	Support for judgement
Random sequence generation (selection bias)	Low risk	Random number table
Allocation concealment (selection bias)	Low risk	Central allocation
Blinding of participants and personnel (performance bias) All outcomes	Low risk	Identical-appearing placebo
Blinding of outcome assessment (detection bias) All outcomes	Low risk	Participants and clinicians blinded.
Incomplete outcome data (attrition bias) All outcomes	Low risk	No participants were lost to follow-up. Reasons for dropouts given

Sinisalo 2002 (Continued)

Selective reporting (reporting bias)	Low risk	Adverse events not clearly stated as an outcome, however standardised ascertainment and reporting of adverse events
Other bias	Low risk	None were identified.

Sirinavin 2003

Methods	Design: randomised, placebo-controlled, 3-armed trial	
Participants	Number assigned: 191 children and adults (macrolide n = 95, placebo n = 96) Age in years (mean (range)): macrolide: 25 (15 to 55), placebo: 22 (15 to 48) Setting: 4 food factories in Thailand	
Interventions	Indication: eradication of non-typhoidal <i>Salmonella</i> Type of macrolide: azithromycin Route: per oral Dose per day: 500 mg Duration of treatment: 5 days Total treatment dose: 2500 mg	
Outcomes	Adverse events stated as an outcome in trial registration/protocol/paper: yes Adverse events ascertainment: participant asked + clinical examination (swabs) Adverse events: data reported Antimicrobial resistance: data reported Death: not reported	
Funding sources	Supported by Bureau of General Communicable Diseases, Department of Disease Control, Ministry of Public Health, Nonthaburi, Thailand	
Notes	Concomitant medication: unclear	

Risk of bias

Bias	Authors' judgement	Support for judgement
Random sequence generation (selection bias)	Low risk	Computer-generated randomisation
Allocation concealment (selection bias)	Low risk	Central allocation
Blinding of participants and personnel (performance bias) All outcomes	Unclear risk	Unclear if matching placebo used. Two placebo groups in lieu of 2 different antibiotic regimens (azithromycin, norfloxacin)
Blinding of outcome assessment (detection bias) All outcomes	Unclear risk	Unclear if participant and trial investigators were blinded for assessment of adverse

Sirinavin 2003 (Continued)

		events. Data on AMR should be considered an objective outcome
Incomplete outcome data (attrition bias) All outcomes	Low risk	19% of participants missed more than 1 follow-up visit, however reasons given
Selective reporting (reporting bias)	Low risk	Adverse events stated as an outcome, standardised ascertainment, and adverse events reported
Other bias	Low risk	None were identified.

Smith 2000

Smith 2000

Methods	Design: randomised, placebo-controlled, parallel-group trial	
Participants	Number assigned: 150 adults and elderly (macrolide n = 75, placebo n = 75) Age in years (mean ± SD): macrolide: 63.2 ± 12.6, placebo: 61.4 ± 11.7 Setting: secondary care	
Interventions	Indication: postoperative ileus after colorectal surgery Type of macrolide: erythromycin lactobionate Route: intravenous Dose per day: 800 mg Duration of treatment: 5 days (maximum) Total treatment dose: 4000 mg (maximum)	
Outcomes	Adverse events stated as an outcome in trial registration/protocol/paper: unclear Adverse events ascertainment: clinical examination (ECG) Adverse events: data reported Antimicrobial resistance: not reported Death: not reported	
Funding sources	None stated.	
Notes	Concomitant medication: yes	
<i>Risk of bias</i>		
Bias	Authors' judgement	Support for judgement
Random sequence generation (selection bias)	Unclear risk	Sequence generation not described in detail.
Allocation concealment (selection bias)	Unclear risk	Allocation not described.

Smith 2000 (Continued)

Blinding of participants and personnel (performance bias) All outcomes	Low risk	Identical-appearing placebo
Blinding of outcome assessment (detection bias) All outcomes	Low risk	Participants and staff blinded.
Incomplete outcome data (attrition bias) All outcomes	Low risk	Low dropout, reasons given.
Selective reporting (reporting bias)	Low risk	Adverse events not clearly stated as an outcome. However, standardised ascertainment and adverse events reported
Other bias	Low risk	None were identified.

Smith 2002

Smith 2002

Methods	Design: randomised, placebo-controlled, parallel-group trial	
Participants	Number assigned: 46 adults (macrolide n = 23, placebo n = 21, excluded n = 2) Age in years (mean ± SD): macrolide: 41.87 ± 7.09, placebo: 43.57 ± 10.22 Setting: dental care	
Interventions	Indication: periodontitis Type of macrolide: azithromycin Route: per oral Dose per day: 500 mg Duration of treatment: 3 days Total treatment dose: 1500 mg	
Outcomes	Adverse events stated as an outcome in trial registration/protocol/paper: unclear Adverse events ascertainment: clinical examination (lab tests) Adverse events: incomplete reporting, author contacted Antimicrobial resistance: incomplete reporting, author contacted Death: not reported	
Funding sources	Study supported by Pfizer Ltd Sandwich.	
Notes	Concomitant medication: unclear	
<i>Risk of bias</i>		
Bias	Authors' judgement	Support for judgement
Random sequence generation (selection bias)	Unclear risk	Sequence generation not described.

Smith 2002 (Continued)

Allocation concealment (selection bias)	Unclear risk	Allocation not described.
Blinding of participants and personnel (performance bias) All outcomes	Low risk	Identical-appearing placebo
Blinding of outcome assessment (detection bias) All outcomes	Low risk	Participants and clinicians blinded.
Incomplete outcome data (attrition bias) All outcomes	Low risk	4% dropout, reasons given
Selective reporting (reporting bias)	High risk	Adverse events not clearly stated as an outcome. Standardised ascertainment, however incomplete reporting of adverse events, including AMR
Other bias	Low risk	None were identified.

Sorensen 1992

Methods	Design: randomised, placebo-controlled, parallel-group trial	
Participants	Number assigned: 432 children and adults (macrolide n = 216, placebo n = 216) Age in years (median (range)): macrolide: 28 (14 to 46), placebo: 27 (14 to 46) Setting: secondary care	
Interventions	Indication: prevention of postabortal pelvic inflammatory disease Type of macrolide: erythromycin Route: per oral Dose per day: 1000 mg Duration of treatment: 7.5 days Total treatment dose: 7500 mg	
Outcomes	Adverse events stated as an outcome in trial registration/protocol/paper: no Adverse events ascertainment: unclear Adverse events: incomplete reporting, however no contact details for author Antimicrobial resistance: not reported Death: not reported	
Funding sources	None stated. Abbott supplied treatments.	
Notes	Concomitant medication: yes	
<i>Risk of bias</i>		
Bias	Authors' judgement	Support for judgement

Sorensen 1992 (Continued)

Random sequence generation (selection bias)	Unclear risk	Sequence generation not described.
Allocation concealment (selection bias)	Unclear risk	Allocation not described.
Blinding of participants and personnel (performance bias) All outcomes	Low risk	Active treatment and placebo supplied by the same company.
Blinding of outcome assessment (detection bias) All outcomes	Low risk	Women and clinicians blinded.
Incomplete outcome data (attrition bias) All outcomes	Low risk	Low dropout. Reasons given.
Selective reporting (reporting bias)	High risk	Adverse events not stated as an outcome, unclear ascertainment, incomplete reporting of adverse events
Other bias	Low risk	None were identified.

Taylor 1999

Methods	Design: randomised, placebo-controlled, 3-armed trial
Participants	Number assigned: 225 adults (macrolide n = 148, placebo n = 77) Age in years (median (range)): macrolide: 27 (18 to 52), placebo: 26 (20 to 50) Setting: army soldiers and civilians in Indonesia
Interventions	Indication: malaria prophylaxis Type of macrolide: azithromycin Route: per oral Dose per day: loading dose on day 1 of 750 mg, then 250 mg per day Duration of treatment: 141 days Total treatment dose: 35,750 mg
Outcomes	Adverse events stated as an outcome in trial registration/protocol/paper: unclear Adverse events ascertainment: participant asked + clinical examination (lab tests) Adverse events: data reported Antimicrobial resistance: not reported Death: not reported
Funding sources	Supported by the US Army Medical Materiel Development Activity and the US Naval Medical Research and Development Command. Authors acknowledge supplying company (Pfizer Central Research)
Notes	Concomitant medication: yes

<i>Risk of bias</i>		
Bias	Authors' judgement	Support for judgement
Random sequence generation (selection bias)	Low risk	Computer-generated randomisation.
Allocation concealment (selection bias)	Low risk	Sequentially numbered, identical drug containers.
Blinding of participants and personnel (performance bias) All outcomes	Low risk	Identical-appearing placebo.
Blinding of outcome assessment (detection bias) All outcomes	Low risk	Participants and trial staff blinded.
Incomplete outcome data (attrition bias) All outcomes	Unclear risk	21% and 17% dropout in the macrolide and placebo groups, respectively. Reasons (including withdrawal due to adverse events) given. However, unclear how many people adverse events data were based on, and numbers change throughout the reporting
Selective reporting (reporting bias)	High risk	Adverse events not clearly stated as an outcome, however standardised ascertainment. Incomplete reporting of adverse events
Other bias	Unclear risk	2:1 allocation to macrolide and placebo group.

Tita 2016

Methods	Design: randomised, placebo-controlled, parallel-group trial
Participants	Number assigned: 2013 adults (macrolide n = 1019, placebo n = 994) Age in years (mean ± SD): macrolide: 28.2 ± 6.1, placebo: 28.4 ± 6.5 Setting: secondary care
Interventions	Indication: non-elective Caesarean delivery Type of macrolide: azithromycin Route: intravenous Dose per day: 500 mg Duration of treatment: 1 hour Total treatment dose: 500 mg

Tita 2016 (Continued)

Outcomes	Adverse events stated as an outcome in trial registration/protocol/paper: yes Adverse events ascertainment: medical records review and participant asked Adverse events: data reported Antimicrobial resistance: data reported Death: data reported	
Funding sources	Supported by a grant from the Eunice Kennedy Shriver National Institute of Child Health and Human Development	
Notes	Concomitant medication: yes	
<i>Risk of bias</i>		
Bias	Authors' judgement	Support for judgement
Random sequence generation (selection bias)	Low risk	Computer-generated randomisation
Allocation concealment (selection bias)	Low risk	Central allocation
Blinding of participants and personnel (performance bias) All outcomes	Low risk	Identical-appearing placebo saline
Blinding of outcome assessment (detection bias) All outcomes	Low risk	Women and clinicians blinded.
Incomplete outcome data (attrition bias) All outcomes	Low risk	No dropouts for reporting of adverse events
Selective reporting (reporting bias)	Low risk	Adverse events stated as an outcome, standardised ascertainment, and adverse events are reported
Other bias	Low risk	None were identified.

Uzun 2014

Methods	Design: randomised, placebo-controlled, parallel-group trial	
Participants	Number assigned: 92 adults and elderly (macrolide n = 47, placebo n = 45) Age in years (mean \pm SD): macrolide: 64.7 \pm 10.2, placebo: 64.9 \pm 10.2 Setting: secondary care	
Interventions	Indication: chronic obstructive pulmonary disease Type of macrolide: azithromycin Route: per oral	

Uzun 2014 (Continued)

	Dose: 500 mg 3 times a week Duration of treatment: 52 weeks Total treatment dose: 78,000 mg	
Outcomes	Adverse events stated as an outcome in trial registration/protocol/paper: yes Adverse events ascertainment: participant asked + clinical examination (lab tests, swabs) Adverse events: data reported Antimicrobial resistance: data reported Death: data reported	
Funding sources	Supported by SoLong Trust	
Notes	Concomitant medication: yes	
<i>Risk of bias</i>		
Bias	Authors' judgement	Support for judgement
Random sequence generation (selection bias)	Low risk	Computer-generated randomisation
Allocation concealment (selection bias)	Low risk	Central allocation
Blinding of participants and personnel (performance bias) All outcomes	Unclear risk	Unclear if placebo was identical appearing
Blinding of outcome assessment (detection bias) All outcomes	Unclear risk	Unclear if participants and trial staff were blinded
Incomplete outcome data (attrition bias) All outcomes	Low risk	13% and 16% withdrew in the macrolide and placebo groups, respectively. However, reasons given, including adverse events
Selective reporting (reporting bias)	Low risk	Adverse events stated as an outcome, standardised ascertainment, and adverse events reported
Other bias	Low risk	None were identified.

Vainas 2005

Methods	Design: randomised, placebo-controlled, parallel-group trial
Participants	Number assigned: 509 adults and elderly (macrolide n = 257, placebo n = 252) Age in years (mean ± SD): macrolide: 64.4 ± 9.9, placebo: 65.5 ± 9.7 Setting: secondary care

Interventions	Indication: peripheral arterial disease Type of macrolide: azithromycin Route: per oral Dose per day: 500 mg Duration of treatment: 3 days Total treatment dose: 1500 mg	
Outcomes	Adverse events stated as an outcome in trial registration/protocol/paper: unclear Adverse events ascertainment: participant diary used Adverse events: data reported Antimicrobial resistance: not reported Death: data reported	
Funding sources	Supported by the Netherlands Heart Foundation	
Notes	Concomitant medication: yes	
<i>Risk of bias</i>		
Bias	Authors' judgement	Support for judgement
Random sequence generation (selection bias)	Low risk	Computer-generated randomisation
Allocation concealment (selection bias)	Low risk	Allocation not described.
Blinding of participants and personnel (performance bias) All outcomes	Low risk	Identical-appearing placebo
Blinding of outcome assessment (detection bias) All outcomes	Low risk	Participants, attending surgeons, and the co-ordinating scientist blinded
Incomplete outcome data (attrition bias) All outcomes	Low risk	94% and 95% completed treatments in the macrolide and placebo groups, respectively. Reasons for dropouts given
Selective reporting (reporting bias)	Low risk	Adverse events not clearly stated as an outcome. However, standardised ascertainment and adverse events reported
Other bias	Low risk	None were identified.

Methods	Design: randomised, placebo-controlled, parallel-group trial	
Participants	Number assigned: 89 children (macrolide n = 45, placebo n = 44) Age in years (mean ± SD): macrolide: 3.99 ± 2.14, placebo: 4.22 ± 2.30 Setting: community clinics in central and northern Australia, and urban Maori and Pacific Island children from a tertiary paediatric hospital in Auckland, New Zealand	
Interventions	Indication: bronchiectasis Type of macrolide: azithromycin Route: per oral Dose: 30 mg/kg (max 600 mg) once weekly Duration of treatment: 24 months (maximum) Total treatment dose: 62,400 (maximum)	
Outcomes	Adverse events stated as an outcome in trial registration/protocol/paper: yes Adverse events ascertainment: participant asked + clinical examination (swabs) Adverse events: data reported Antimicrobial resistance: data reported Death: not reported	
Funding sources	Supported by the National Health and Medical Research Council of Australia and Health Research Council, New Zealand	
Notes	Concomitant medication: yes	
<i>Risk of bias</i>		
Bias	Authors' judgement	Support for judgement
Random sequence generation (selection bias)	Low risk	Computer-generated randomisation.
Allocation concealment (selection bias)	Low risk	Sequentially numbered, double-sealed, opaque envelopes.
Blinding of participants and personnel (performance bias) All outcomes	Low risk	Identical-appearing placebo.
Blinding of outcome assessment (detection bias) All outcomes	Low risk	Participants, families, health professionals, and study personnel blinded
Incomplete outcome data (attrition bias) All outcomes	Low risk	11% and 21% dropouts in the macrolide and placebo groups, respectively. However, reasons given

Valery 2013 (Continued)

Selective reporting (reporting bias)	Low risk	Adverse events stated as an outcome, standardised ascertainment, and adverse events reported
Other bias	Low risk	None were identified.

Vammen 2001

Methods	Design: randomised, placebo-controlled, parallel-group trial	
Participants	Number assigned: 92 elderly (macrolide n = 43, placebo n = 49) Age in years (mean \pm SD): macrolide: 72 \pm 3.7, placebo: 73 \pm 3.7 Setting: secondary care	
Interventions	Indication: abdominal aortic aneurysms Type of macrolide: roxithromycin Route: per oral Dose per day: 300 mg Duration of treatment: annual 4 weeks' treatment. Followed/treated annually for a mean of 5.27 years Total treatment dose: 44,268 mg (mean follow-up used)	
Outcomes	Adverse events stated as an outcome in trial registration/protocol/paper: yes Adverse events ascertainment: unclear Adverse events: stated that no participants stopped their medication due to side effects and that no adverse events were observed Antimicrobial resistance: not reported Death: data reported	
Funding sources	Supported by the Danish Heart Foundation, the Foundation of Asta and Rosa Jensen, and the Health Department of Viborg County	
Notes	Concomitant medication: yes	

Risk of bias

Bias	Authors' judgement	Support for judgement
Random sequence generation (selection bias)	Low risk	Computer-generated randomisation.
Allocation concealment (selection bias)	Unclear risk	Allocation not described in detail.
Blinding of participants and personnel (performance bias) All outcomes	Low risk	Identical-appearing placebo.

Vammen 2001 (Continued)

Blinding of outcome assessment (detection bias) All outcomes	Low risk	Participants and clinicians blinded.
Incomplete outcome data (attrition bias) All outcomes	Low risk	Low dropout. Stated that no participants stopped their medication due to side effects
Selective reporting (reporting bias)	Low risk	Adverse events stated as an outcome. Unclear ascertainment, but reported that no adverse events were observed
Other bias	Low risk	None were identified.

Van Delden 2012

van Bellen 2012

Methods	Design: randomised, placebo-controlled, parallel-group trial	
Participants	Number assigned: 92 adults and elderly (macrolide n = 47, placebo n = 45) Age in years (mean ± SD): macrolide: 59.3 ± 16.98, placebo: 59.7 ± 15.18 Setting: secondary care	
Interventions	Indication: prevention of <i>Pseudomonas aeruginosa</i> ventilator-associated pneumonia Type of macrolide: azithromycin Route: intravenous Dose per day: 300 mg Duration of treatment: 20 days (maximum) Total treatment dose: 6000 mg (maximum)	
Outcomes	Adverse events stated as an outcome in trial registration/protocol/paper: yes Adverse events ascertainment: spontaneously Adverse events: data reported Antimicrobial resistance: stated that azithromycin did lead to an increase in minimum inhibitory concentration when comparing initial and last <i>P aeruginosa</i> isolate. Death: data reported	
Funding sources	Study supported by Anbics Corporation, the Swiss Ministry of Technolog, and the Swiss National Science Foundation	
Notes	Concomitant medication: yes	
Risk of bias		
Bias	Authors' judgement	Support for judgement
Random sequence generation (selection bias)	Low risk	Block randomisation.
Allocation concealment (selection bias)	Low risk	Central allocation.

Van Delden 2012 (Continued)

Blinding of participants and personnel (performance bias) All outcomes	Low risk	Identical-appearing placebo (saline).
Blinding of outcome assessment (detection bias) All outcomes	Low risk	Investigator, staff, participants, and monitor blinded.
Incomplete outcome data (attrition bias) All outcomes	Low risk	Low dropout, similar across groups.
Selective reporting (reporting bias)	Low risk	Adverse events stated as an outcome, standardised ascertainment, and adverse events reported
Other bias	Low risk	None were identified.

Van den Broek 2009

Methods	Design: randomised, placebo-controlled, parallel-group trial	
Participants	Number assigned: 2297 children and adults (macrolide n = 1149, placebo n = 1148) Age in years (mean ± SD): azithromycin: 22.8 ± 5.1, placebo: 23.0 ± 5.2 Setting: 3 rural and 1 peri-urban antenatal clinic in southern Malawi	
Interventions	Indication: preterm birth Type of macrolide: azithromycin Route: per oral Dose: 1000 mg given 1 time between 16 to 24 weeks and 1 time between 28 to 32 weeks Duration of treatment: N/A Total treatment dose: 2000 mg	
Outcomes	Adverse events stated as an outcome in trial registration/protocol/paper: no Adverse events ascertainment: unclear Reporting of adverse events: yes Antimicrobial resistance: not reported Death: data reported	
Funding sources	Study funded by Wellcome Trust. Authors acknowledge supplying company (Pfizer) and state that Pfizer had no role in study design, data collection and analysis, decision to publish, or preparation of the manuscript	
Notes	Concomitant medication: yes	
Risk of bias		
Bias	Authors' judgement	Support for judgement

Van den Broek 2009 (Continued)

Random sequence generation (selection bias)	Low risk	Block randomisation
Allocation concealment (selection bias)	Low risk	Central allocation
Blinding of participants and personnel (performance bias) All outcomes	Low risk	Placebo not described in detail, however drug and placebo were supplied by the same pharmaceutical company
Blinding of outcome assessment (detection bias) All outcomes	Low risk	Blinding of participants, study midwives, and trial statistician
Incomplete outcome data (attrition bias) All outcomes	Unclear risk	Similar dropouts across groups. Unclear reasons for loss to follow-up: "Missed visit, could not be traced, declined to continue and did not attend". Possibly missed reporting on some adverse events as discontinuation due to adverse events was not reported
Selective reporting (reporting bias)	Unclear risk	Adverse events not stated as an outcome and unclear ascertainment. However, adverse events reported
Other bias	Low risk	None were identified.

Veskitkul 2017

Methods	Design: randomised, placebo-controlled, parallel-group trial
Participants	Number assigned: 40 children (macrolide n = 20, placebo n = 20) Age in years (median (range)): macrolide: 5.8 (5.0 to 9.2), placebo: 5.9 (5.0 to 12.3) Setting: secondary care
Interventions	Indication: recurrent acute rhinosinusitis Type of macrolide: azithromycin Route: per oral Dose per day: 5 mg/kg/day for 3 days/week Duration of treatment: 12 months Total treatment dose: N/A
Outcomes	Adverse events stated as an outcome in trial registration/protocol/paper: unclear Ascertainment of adverse events: participants/parents asked Adverse event: stated that "adverse events were not reported in either group" Antimicrobial resistance: not reported Death: not reported

Veskitkul 2017 (Continued)

Funding sources	Supported by a Siriraj Grant for Research Development from the Faculty of Medicine, Siriraj Hospital, Bangkok, Thailand	
Notes	Concomitant medication: yes	
Risk of bias		
Bias	Authors' judgement	Support for judgement
Random sequence generation (selection bias)	Low risk	Block randomisation
Allocation concealment (selection bias)	Unclear risk	Allocation not described in detail.
Blinding of participants and personnel (performance bias) All outcomes	Low risk	Identical-appearing placebo
Blinding of outcome assessment (detection bias) All outcomes	Low risk	Blinding of participants and assessors
Incomplete outcome data (attrition bias) All outcomes	Low risk	No dropout
Selective reporting (reporting bias)	Low risk	Unclear if adverse events were stated as an outcome. However, standardised ascertainment and reported on (no) adverse events
Other bias	Low risk	None were identified.

Videler 2011

Methods	Design: randomised, placebo-controlled, parallel-group trial
Participants	Number assigned: 60 adults and elderly (macrolide n = 29, placebo n = 31) Age in years (median (range)): macrolide: 49 (20 to 70), placebo: 49 (20 to 70) Setting: secondary care
Interventions	Indication: chronic rhinosinusitis Type of macrolide: azithromycin Route: per oral Dose: 500 mg once a day for 3 days for the first week, then once a week for 11 weeks Duration of treatment: 12 weeks Total treatment dose: 7000 mg

Outcomes	Adverse events stated as an outcome in trial registration/protocol/paper: unclear Adverse events ascertainment: participant asked + clinical examination (swabs) Adverse events: data reported Antimicrobial resistance: data reported Death: not reported	
Funding sources	None stated. Authors acknowledge Pliva Hrvatska d.o.o., Zagreb, Croatia for supplying treatments	
Notes	Concomitant medication: yes	
<i>Risk of bias</i>		
Bias	Authors' judgement	Support for judgement
Random sequence generation (selection bias)	Unclear risk	Sequence generation not described in detail.
Allocation concealment (selection bias)	Low risk	Central allocation.
Blinding of participants and personnel (performance bias) All outcomes	Low risk	Identical-appearing placebo.
Blinding of outcome assessment (detection bias) All outcomes	Low risk	Participants and clinicians blinded.
Incomplete outcome data (attrition bias) All outcomes	Low risk	13% and 10% dropout at follow-up 2 weeks after treatment finished in the macrolide and placebo groups, respectively. However, reasons given
Selective reporting (reporting bias)	Unclear risk	Adverse events not clearly stated as an outcome. Standardised ascertainment and adverse events reported. However, lab tests for liver function were performed but the results were not provided
Other bias	Low risk	None were identified.

Methods	Design: randomised, placebo-controlled, parallel-group trial	
Participants	Number assigned: 83 adults (macrolide n = 40, placebo n = 43) Age in years (median (range)): macrolide: 56.1 (47.7 to 61.2), placebo: 55.1 (44.2 to 59.4) Setting: secondary care	
Interventions	Indication: prevention of bronchiolitis obliterans syndrome post-lung transplantation Type of macrolide: azithromycin Route: per oral Dose per day: 250 mg daily for 5 days, followed by 250 mg 3 times a week for 2 years Duration of treatment: 2 years Total treatment dose: 79,250 mg (maximum)	
Outcomes	Adverse events stated as an outcome in trial registration/protocol/paper: unclear Adverse events ascertainment: participants asked Adverse events: data reported Antimicrobial resistance: not reported Death: data reported	
Funding sources	None stated.	
Notes	Concomitant medication: yes	
<i>Risk of bias</i>		
Bias	Authors' judgement	Support for judgement
Random sequence generation (selection bias)	Unclear risk	Sequence generation not described.
Allocation concealment (selection bias)	Low risk	Central allocation.
Blinding of participants and personnel (performance bias) All outcomes	Low risk	Identical-appearing placebo.
Blinding of outcome assessment (detection bias) All outcomes	Low risk	Participants and clinicians blinded.
Incomplete outcome data (attrition bias) All outcomes	Low risk	70% and 41.9% completed 2 years' treatment in the macrolide and placebo groups, respectively. However, reasons given for discontinuation/entering open-label treatment
Selective reporting (reporting bias)	Low risk	Adverse events not clearly stated as an outcome. Standardised ascertainment, and ad-

		verse events reported
Other bias	Low risk	None were identified.

Wallwork 2006

Methods	Design: randomised, placebo-controlled, parallel-group trial
Participants	Number assigned: 64 participants (macrolide n = 29, placebo n = 35) Age in years: N/A Setting: secondary care
Interventions	Indication: chronic rhinosinusitis Type of macrolide: roxithromycin Route: per oral Dose per day: 150 mg Duration of treatment: 3 months Total treatment dose: 13,500 mg
Outcomes	Adverse events stated as an outcome in trial registration/protocol/paper: unclear Adverse events ascertainment: clinical examination (swabs) Adverse events: incomplete reporting, author contacted Antimicrobial resistance: authors state that “no macrolide-resistant organisms were noted to develop” Death: not reported
Funding sources	None stated.
Notes	Concomitant medication: unclear

Risk of bias

Bias	Authors' judgement	Support for judgement
Random sequence generation (selection bias)	Low risk	Random number table.
Allocation concealment (selection bias)	Low risk	Central allocation.
Blinding of participants and personnel (performance bias) All outcomes	Unclear risk	Unclear if placebo was identical appearing.
Blinding of outcome assessment (detection bias) All outcomes	Unclear risk	Unclear if participants and clinicians were blinded.

Wallwork 2006 (Continued)

Incomplete outcome data (attrition bias) All outcomes	Low risk	7% and 9% withdrew in the macrolide and placebo groups, respectively. Reasons given
Selective reporting (reporting bias)	High risk	Adverse events not clearly stated as an outcome. Unclear ascertainment, only swabs mentioned. Reported solely on adverse events leading to discontinuation
Other bias	Low risk	None were identified.

Walsh 1998

Methods	Design: randomised, placebo-controlled, parallel-group trial	
Participants	Number assigned: 1985 adults (macrolide n = 996, placebo n = 989) Age in years (mean ± SD): macrolide: 30.4 ± 6.3, placebo: 30.5 ± 6.5 Setting: 11 clinics in Los Angeles County, USA. Clinics represented several provider types	
Interventions	Indication: intrauterine device insertion Type of macrolide: azithromycin Route: per oral Dose per day: 500 mg Duration of treatment: 1 day Total treatment dose: 500 mg	
Outcomes	Adverse events stated as an outcome in trial registration/protocol/paper: unclear Adverse events ascertainment: participants asked Adverse events: data reported Antimicrobial resistance: not reported Death: not reported	
Funding sources	Supported by the National Institute of Child Health and Human Development, National Institutes of Health	
Notes	Concomitant medication: unclear	
<i>Risk of bias</i>		
Bias	Authors' judgement	Support for judgement
Random sequence generation (selection bias)	Low risk	Computer-generated randomisation
Allocation concealment (selection bias)	Low risk	Sequentially numbered, identical, opaque, sealed pill bottles

Walsh 1998 (Continued)

Blinding of participants and personnel (performance bias) All outcomes	Low risk	Identical-appearing placebo
Blinding of outcome assessment (detection bias) All outcomes	Low risk	Clinicians, research personnel, and participants blinded.
Incomplete outcome data (attrition bias) All outcomes	Low risk	2% lost to follow-up in both groups.
Selective reporting (reporting bias)	Low risk	Adverse events not clearly stated as an outcome. However, standardised ascertainment and adverse events reported
Other bias	Low risk	None were identified.

Wang 2012

Methods	Design: randomised, placebo-controlled, parallel-group trial	
Participants	Number assigned: 45 adults and elderly (macrolide n = 23, placebo n = 22) Age in years (mean (range)): macrolide: 60 (27 to 80), placebo: 55 (27 to 80) Setting: secondary care	
Interventions	Indication: non-eosinophilic refractory asthma Type of macrolide: clarithromycin Route: per oral Dose per day: 1000 mg Duration of treatment: 56 days Total treatment dose: 56,000 mg	
Outcomes	Adverse events stated as an outcome in trial registration/protocol/paper: unclear Adverse events ascertainment: participants asked Adverse events: not reported Antimicrobial resistance: not reported Death: not reported	
Funding sources	None stated.	
Notes	Concomitant medication: yes	
<i>Risk of bias</i>		
Bias	Authors' judgement	Support for judgement

Wang 2012 (Continued)

Random sequence generation (selection bias)	Unclear risk	Sequence generation not described.
Allocation concealment (selection bias)	Unclear risk	Allocation not described.
Blinding of participants and personnel (performance bias) All outcomes	Unclear risk	Unclear if placebo was identical appearing
Blinding of outcome assessment (detection bias) All outcomes	Unclear risk	Unclear if participants and clinicians were blinded
Incomplete outcome data (attrition bias) All outcomes	Low risk	1 participant dropped out, reason unclear.
Selective reporting (reporting bias)	High risk	Adverse events not clearly stated as an outcome. Standardised ascertainment. However, no reporting about adverse events
Other bias	Low risk	None were identified.

Wiesli 2002

Methods	Design: randomised, placebo-controlled, parallel-group trial
Participants	Number assigned: 40 adults and elderly (macrolide n = 20, placebo n = 20) Age in years (mean \pm SD): macrolide: 72.4 \pm 7.7, placebo: 70.3 \pm 9.1 Setting: secondary care
Interventions	Indication: peripheral arterial occlusive disease in <i>Chlamydia pneumoniae</i> seropositive men Type of macrolide: roxithromycin Route: per oral Dose per day: 300 mg Duration of treatment: 28 days Total treatment dose: 8400 mg
Outcomes	Adverse events stated as an outcome in trial registration/protocol/paper: no Adverse events ascertainment: unclear Adverse events: data reported Antimicrobial resistance: not reported Death: data reported
Funding sources	Study supported by Aventis Pharma AG, Switzerland and the Lixmar foundation, Switzerland
Notes	Concomitant medication: yes

Wiesli 2002 (Continued)

<i>Risk of bias</i>		
Bias	Authors' judgement	Support for judgement
Random sequence generation (selection bias)	Unclear risk	Sequence generation not described.
Allocation concealment (selection bias)	Low risk	Central allocation
Blinding of participants and personnel (performance bias) All outcomes	Low risk	Identical-appearing placebo
Blinding of outcome assessment (detection bias) All outcomes	Low risk	Clinicians and participants blinded.
Incomplete outcome data (attrition bias) All outcomes	Low risk	No dropouts
Selective reporting (reporting bias)	Unclear risk	Adverse events not stated as an outcome and unclear ascertainment. However, adverse events are reported
Other bias	Low risk	None were identified.

Wilson 1977

Methods	Design: randomised, placebo-controlled, 3-armed trial
Participants	Number assigned: 51 adults (macrolide n = 26, placebo n = 25) Age in years: N/A Setting: healthy volunteers at the Baylor College of Medicine
Interventions	Indication: nasal carriage of <i>Staphylococcus aureus</i> Type of macrolide: erythromycin Route: per oral Dose per day: 1000 mg Duration of treatment: 7 days Total treatment dose: 7000 mg
Outcomes	Adverse events stated as an outcome in trial registration/protocol/paper: unclear Adverse events ascertainment: participant diary + clinical examination/lab tests Adverse events: data reported Antimicrobial resistance: data reported Death: not reported

Wilson 1977 (Continued)

Funding sources	Study supported by the EI duPont de Nemours and Company and the National Institute of Allergy and Infectious Diseases	
Notes	Concomitant medication: unclear Note: a third group of people were treated with josamycin	
<i>Risk of bias</i>		
Bias	Authors' judgement	Support for judgement
Random sequence generation (selection bias)	Unclear risk	Sequence generation not described.
Allocation concealment (selection bias)	Unclear risk	Allocation not described.
Blinding of participants and personnel (performance bias) All outcomes	High risk	Placebo not identical appearing, orange vs pink tablet.
Blinding of outcome assessment (detection bias) All outcomes	Unclear risk	Unclear who was blinded. Data on AMR assessed as an objective outcome
Incomplete outcome data (attrition bias) All outcomes	Low risk	A total of 4 dropouts in the 3 arms before medication was given, unclear in which groups
Selective reporting (reporting bias)	Low risk	Adverse events not clearly stated as an outcome. However, standardised ascertainment and adverse events reported
Other bias	Low risk	None were identified.

Wilson 1979

Methods	Design: randomised, placebo-controlled, 3-armed trial
Participants	Number assigned: 57 adults (macrolide n = 27, placebo n = 30) Age in years (range): 18 to 43 Setting: healthy volunteers at the Baylor College of Medicine
Interventions	Indication: nasal carriage of <i>Staphylococcus aureus</i> Type of macrolide: erythromycin Route: per oral Dose per day: 1000 mg Duration of treatment: 7 days Total treatment dose: 7000 mg

Wilson 1979 (Continued)

Outcomes	Adverse events stated as an outcome in trial registration/protocol/paper: unclear Adverse events ascertainment: participant diary + clinical examination/lab tests Adverse events: data reported Antimicrobial resistance: data reported Death: not reported	
Funding sources	Study supported by Schering Laboratories, The Council for Tobacco Research, and the National Institutes of Health	
Notes	Concomitant medication: unclear Note: a third group of people were treated with rosaramicin.	
<i>Risk of bias</i>		
Bias	Authors' judgement	Support for judgement
Random sequence generation (selection bias)	Unclear risk	Sequence generation not described.
Allocation concealment (selection bias)	Unclear risk	Allocation not described.
Blinding of participants and personnel (performance bias) All outcomes	High risk	Unclear if placebo was identical appearing. Authors state only that the placebo was identical in appearance to the rosaramicin capsules (the third arm)
Blinding of outcome assessment (detection bias) All outcomes	Unclear risk	Unclear who was blinded. Data on AMR assessed as an objective outcome
Incomplete outcome data (attrition bias) All outcomes	Low risk	13% and 3% dropout in the macrolide and placebo groups, respectively. Reasons given
Selective reporting (reporting bias)	Low risk	Adverse events not clearly stated as an outcome. However, standardised ascertainment and adverse events reported
Other bias	Low risk	None were identified.

Winkler 1988

Methods	Design: randomised, placebo-controlled, parallel-group trial
Participants	Number assigned: 43 pregnant women (macrolide n = 20, placebo n = 23) Age in years: N/A Setting: secondary care

Interventions	Indication: preterm delivery Type of macrolide: erythromycin Route: per oral Dose per day: 1200 mg Duration of treatment: 7 days Total treatment dose: 8400 mg	
Outcomes	Adverse events stated as an outcome in trial registration/protocol/paper: no Adverse events ascertainment: unclear Adverse events: not reported Antimicrobial resistance: not reported Death: not reported	
Funding sources	None stated.	
Notes	Concomitant medication: yes	
<i>Risk of bias</i>		
Bias	Authors' judgement	Support for judgement
Random sequence generation (selection bias)	Unclear risk	Sequence generation not described.
Allocation concealment (selection bias)	Unclear risk	Allocation not described.
Blinding of participants and personnel (performance bias) All outcomes	Unclear risk	Unclear if placebo was identical appearing
Blinding of outcome assessment (detection bias) All outcomes	Low risk	No outcomes reported.
Incomplete outcome data (attrition bias) All outcomes	Unclear risk	Dropouts not reported.
Selective reporting (reporting bias)	High risk	Adverse events not stated as an outcome, unclear ascertainment, and adverse events not reported
Other bias	Low risk	None were identified.

Methods	Design: randomised, placebo-controlled, parallel-group trial	
Participants	Number assigned: 60 adults (macrolide n = 30, placebo n = 30) Age in years (mean (range)): 27.9 (18 to 44) Setting: secondary care	
Interventions	Indication: cystic fibrosis Type of macrolide: azithromycin Route: per oral Dose per day: 250 mg Duration of treatment: 90 days Total treatment dose: 22,500 mg	
Outcomes	Adverse events stated as an outcome in trial registration/protocol/paper: no Adverse events ascertainment: unclear Adverse events: incomplete reporting, author contacted Antimicrobial resistance: not reported Death: not reported	
Funding sources	Study supported by the John P Kelly Mater Research Foundation and the Mater Hospital Private Practice Fund. Authors thank supplying company (Pfizer)	
Notes	Concomitant medication: yes	
<i>Risk of bias</i>		
Bias	Authors' judgement	Support for judgement
Random sequence generation (selection bias)	Low risk	Block randomisation.
Allocation concealment (selection bias)	Low risk	Randomised by independent pharmacy staff, and participants were automatically dispensed the next allocated treatment
Blinding of participants and personnel (performance bias) All outcomes	Low risk	Identical-appearing placebo.
Blinding of outcome assessment (detection bias) All outcomes	Low risk	Blinding of participants, clinicians, and statistician. No relevant outcomes reported
Incomplete outcome data (attrition bias) All outcomes	Low risk	6 participants (25%) and 9 participants (30%) did not complete the treatment in the macrolide and placebo groups, respectively. However, adverse events are reported for 3 participants, while the remainder dropped out due to non-compliance or per-

Wolter 2002 (Continued)

		sonal request
Selective reporting (reporting bias)	High risk	Adverse events not stated as an outcome, unclear ascertainment, and incomplete reporting of adverse events
Other bias	Unclear risk	The placebo group contained more men, and they were also taller, heavier, and had a better lung function

Wong 2012

Methods	Design: randomised, placebo-controlled, parallel-group trial	
Participants	Number assigned: 141 adults and elderly (macrolide n = 71, placebo n = 70) Age in years (mean ± SD): macrolide: 60.9 ± 13.6, placebo: 59.0 ± 13.3 Setting: secondary care	
Interventions	Indication: non-cystic fibrosis bronchiectasis Type of macrolide: azithromycin Route: per oral Dose: 500 mg 3 times a week Duration of treatment: 6 months Total treatment dose: 39,000 mg	
Outcomes	Adverse events stated as an outcome in trial registration/protocol/paper: yes Adverse events ascertainment: participant asked Adverse events: data reported Antimicrobial resistance: reported on participants diagnosed with macrolide-resistant <i>Streptococcus pneumoniae</i> following macrolide treatment Death: not reported	
Funding sources	Study funded by the Health Research Council of New Zealand and the Auckland District Health Board Charitable Trust	
Notes	Concomitant medication: yes	
Risk of bias		
Bias	Authors' judgement	Support for judgement
Random sequence generation (selection bias)	Low risk	Computer-generated randomisation
Allocation concealment (selection bias)	Low risk	Central allocation

Wong 2012 (Continued)

Blinding of participants and personnel (performance bias) All outcomes	Low risk	Identical-appearing placebo
Blinding of outcome assessment (detection bias) All outcomes	Low risk	Participants, clinicians, and investigators blinded.
Incomplete outcome data (attrition bias) All outcomes	Low risk	6% in macrolide group versus 10% in placebo group withdrew. However, reasons for dropout are clearly presented
Selective reporting (reporting bias)	Unclear risk	Adverse events stated as an outcome, standardised ascertainment, and adverse events reported. Note that only adverse events with an incidence of more than 2.5% in either group were presented
Other bias	Low risk	None were identified.

Yang 2013

Methods	Design: randomised, placebo-controlled, parallel-group trial
Participants	Number assigned: 180 children, adults, and elderly (macrolide n = 89, placebo n = 91) Age in years (mean (range)): 41 (9 to 87) Setting: secondary care
Interventions	Indication: bacterial conjunctivitis Type of macrolide: azithromycin Route: topical Dose: a 1% drop of gel twice a day for 2 days, then 1 drop once a day for the next 3 to 7 days Duration of treatment: 7 days Total treatment dose: N/A
Outcomes	Adverse events stated as an outcome in trial registration/protocol/paper: yes Adverse events ascertainment: participants asked + clinical examination (swabs) Adverse events: incomplete reporting, author contacted Antimicrobial resistance: not reported Death: not reported
Funding sources	None stated.
Notes	Concomitant medication: unclear
<i>Risk of bias</i>	

Yang 2013 (Continued)

Bias	Authors' judgement	Support for judgement
Random sequence generation (selection bias)	Unclear risk	Sequence generation not described in detail.
Allocation concealment (selection bias)	Low risk	Central allocation
Blinding of participants and personnel (performance bias) All outcomes	Low risk	Identical-appearing placebo
Blinding of outcome assessment (detection bias) All outcomes	Low risk	Participants and clinicians blinded. No outcomes reported.
Incomplete outcome data (attrition bias) All outcomes	Low risk	No dropouts
Selective reporting (reporting bias)	High risk	Adverse events stated as an outcome, standardised ascertainment. However, incomplete reporting of adverse events
Other bias	Low risk	None were identified.

Yeo 1993

Methods	Design: randomised, placebo-controlled, parallel-group trial
Participants	Number assigned: 128 adults and elderly (macrolide n = 58, placebo n = 60) Age in years (mean \pm SD): macrolide: 65.6 \pm 1.6, placebo: 63.7 \pm 1.4 Setting: secondary care
Interventions	Indication: gastric emptying after pancreaticoduodenectomy Type of macrolide: erythromycin lactobionate Route: intravenous Dose per day: 800 mg Duration of treatment: 8 days Total treatment dose: 6400 mg
Outcomes	Adverse events stated as an outcome in trial registration/protocol/paper: unclear Adverse events ascertainment: participant asked Adverse events: data reported Antimicrobial resistance: not reported Death: no deaths reported
Funding sources	None stated.
Notes	Concomitant medication: yes

<i>Risk of bias</i>		
Bias	Authors' judgement	Support for judgement
Random sequence generation (selection bias)	Unclear risk	Sequence generation not described in detail.
Allocation concealment (selection bias)	Unclear risk	Allocation not described.
Blinding of participants and personnel (performance bias) All outcomes	Low risk	Identical-appearing placebo
Blinding of outcome assessment (detection bias) All outcomes	Low risk	Nursing staff, physicians, and participants blinded.
Incomplete outcome data (attrition bias) All outcomes	Low risk	10 participants (8%) excluded from analysis, unclear which group. However, reasons given
Selective reporting (reporting bias)	Low risk	Adverse events not clearly stated as an outcome. However, standardised ascertainment and adverse events reported
Other bias	Low risk	None were identified.

Zahn 2003

Methods	Design: randomised, placebo-controlled, parallel-group trial
Participants	Number assigned: 872 adults and elderly (macrolide n = 433, placebo n = 439) Age in years (mean (IQR)): macrolide: 60.4 (51.3 to 69.1), placebo: 61.0 (52.2 to 68.6) Setting: secondary care
Interventions	Indication: acute myocardial infarction Type of macrolide: roxithromycin Route: per oral Dose per day: 300 mg Duration of treatment: 42 days Total treatment dose: 12,600 mg
Outcomes	Adverse events stated as an outcome in trial registration/protocol/paper: no Adverse events ascertainment: unclear Adverse events: data reported Antimicrobial resistance: not reported Death: data reported (death is reported as a primary outcome)

Funding sources	Supported by Aventis Pharma GmbH	
Notes	Concomitant medication: yes	
<i>Risk of bias</i>		
Bias	Authors' judgement	Support for judgement
Random sequence generation (selection bias)	Low risk	Block randomisation.
Allocation concealment (selection bias)	Low risk	Central allocation.
Blinding of participants and personnel (performance bias) All outcomes	Low risk	Identical-appearing placebo.
Blinding of outcome assessment (detection bias) All outcomes	Low risk	Participants and clinicians blinded.
Incomplete outcome data (attrition bias) All outcomes	Low risk	18% and 11% dropouts in the macrolide and placebo groups, respectively. Reasons given
Selective reporting (reporting bias)	High risk	Adverse events not stated as an outcome, unclear ascertainment. Only adverse events resulting in discontinuation were reported
Other bias	Low risk	None were identified.

AMR: antimicrobial resistance

ECG: electrocardiogram

IQR: interquartile range

N/A: not applicable

PCI: percutaneous coronary intervention

PPROM: preterm pre-labour rupture of membrane

SD: standard deviation

SE: standard error

Characteristics of excluded studies *[ordered by study ID]*

Study	Reason for exclusion
Aboud 2009	Participants in treatment group were randomised to receive both a macrolide (erythromycin) and metronidazole
Ballard 2007	Too-small sample size. 19 infants were allocated to macrolide treatment and 16 infants were allocated to placebo
Batieha 2002	Quasi-randomised trial. Participants were allocated by alternate assignment to either macrolide or placebo group
Doan 2017	Only report on pharmacodynamic outcomes (microbiome)
Ferahbas 2004	Cross-over trial. Adverse events were only reported after cross-over
Figueiredo-Mello 2018	Participants in the intervention group were allocated to 1 of 2 types of macrolides (clarithromycin or azithromycin). However, it was not possible to identify those participants treated with clarithromycin and those treated with azithromycin
Gong 2014	Too-small sample size. Only 17 participants were allocated in each arm
Makkar 2016	Not possible to extract data on participants only treated with placebo. Participants allocated to placebo also received erythromycin if feed failure
Nielsen 2016	Too-small sample size. Only 12 participants were allocated in each arm
Parker 2017	Only report on pharmacodynamic outcomes (microbiome)
Pazoki-Toroudi 2010	Not placebo controlled. Participants allocated to topical macrolide gel were treated for 12 weeks, while participants allocated to topical placebo gel were treated for 4 weeks
Rasi 2008	Not placebo controlled. Participants allocated to macrolides were treated with tablets, while participants allocated to placebo were treated with an emollient cream
Sharma 2000	Quasi-randomised trial. Participants were allocated by alternate assignment to either macrolide treatment or placebo
Stokholm 2016	Asthma-like episodes, not participants, randomised to either macrolide treatment or placebo
Weber 1993	Not placebo controlled. Participants allocated to macrolides were treated with a cream, while participants allocated to placebo were treated with tablets
Yamamoto 1992	Participants were not randomly assigned to treatment or placebo group
Zhang 2006	Quasi-randomised trial. Participants were allocated by alternate assignment to either macrolide treatment or placebo

Characteristics of studies awaiting assessment *[ordered by study ID]*

[ACTRN12617000531314](#)

Methods	Randomised, placebo-controlled clinical trial
Participants	Adults with chronic periodontitis
Interventions	Arm 1: azithromycin (+ non-surgical periodontal scaling and root planing + use of mouthwashes) Arm 2: placebo (+ non-surgical periodontal scaling and root planing + use of mouthwash)
Outcomes	Adverse events, antimicrobial resistance, and death
Notes	

[ChiCTR-INR-17013272](#)

Methods	Randomised, placebo-controlled clinical trial
Participants	Women having Caesarean section
Interventions	Arm 1: azithromycin (+ usual antibiotic regimen = cefuroxime) Arm 2: placebo (+ usual antibiotic regimen = cefuroxime)
Outcomes	Adverse events, antimicrobial resistance, and death
Notes	

[ChiCTR-IOR-16008820](#)

Methods	Randomised, placebo-controlled clinical trial
Participants	Adults with chronic obstructive pulmonary disease
Interventions	Arm 1: erythromycin Arm 2: placebo
Outcomes	Adverse events, antimicrobial resistance, and death
Notes	

[CTRI/2017/07/009017](#)

Methods	Randomised, placebo-controlled clinical trial
Participants	Children with acute diarrhoea
Interventions	Arm 1: azithromycin Arm 2: placebo

Outcomes	Adverse events including data on antimicrobial resistance and death
Notes	

Dicko 2016

Methods	Randomised, placebo-controlled clinical trial
Participants	African children
Interventions	Arm 1: azithromycin (+ usual malaria prevention = sulfadoxine/pyrimethamine + amodiaquine) Arm 2: placebo (+ usual malaria prevention = sulfadoxine/pyrimethamine + amodiaquine)
Outcomes	Adverse events including data on antimicrobial resistance and death
Notes	

EUCTR2011-004351-39-IT

Methods	Randomised, placebo-controlled clinical trial
Participants	Adolescents and adults with primary immunodeficiency and chronic obstructive pulmonary disease
Interventions	Arm 1: azithromycin Arm 2: placebo
Outcomes	Adverse events including data on antimicrobial resistance and death
Notes	

EUCTR2012-002792-34-GB

Methods	Randomised, placebo-controlled clinical trial
Participants	Adults and elderly with bronchiectasis
Interventions	Arm 1: erythromycin Arm 2: placebo
Outcomes	Adverse events including data on antimicrobial resistance and death
Notes	

[EUCTR2015-004306-42-SI](#)

Methods	Randomised, placebo-controlled clinical trial
Participants	Adults with chronic periodontitis
Interventions	Arm 1: azithromycin Arm 2: placebo
Outcomes	Adverse events including data on antimicrobial resistance and death
Notes	

[Gregersen 2017](#)

Methods	Randomised, placebo-controlled clinical trial
Participants	Adults and elderly with multiple myeloma
Interventions	Arm 1: clarithromycin Arm 2: placebo
Outcomes	Adverse events including data on antimicrobial resistance and death
Notes	Extended abstract identified. However, we could not identify a peer-reviewed publication of this study

[IRCT2015052322383N1](#)

Methods	Randomised, placebo-controlled clinical trial
Participants	Adults residing in endemic area of leptospirosis and working in the paddy field
Interventions	Arm 1: azithromycin Arm 2: doxycycline Arm 3: placebo
Outcomes	Adverse events including data on antimicrobial resistance and death
Notes	

[KCT0002373](#)

Methods	Randomised, placebo-controlled clinical trial
Participants	<i>Ureaplasma</i> -positive preterm infants
Interventions	Arm 1: azithromycin Arm 2: placebo

KCT0002373 (Continued)

Outcomes	Adverse events including data on antimicrobial resistance and death
Notes	

Milito 2017

Methods	Randomised, placebo-controlled clinical trial
Participants	Children and adults with primary antibody deficiency and chronic obstructive pulmonary disease with recurrent exacerbations
Interventions	Arm 1: azithromycin Arm 2: placebo
Outcomes	Adverse events including data on antimicrobial resistance and death
Notes	

NCT01270074

Methods	Randomised, placebo-controlled clinical trial
Participants	Children with cystic fibrosis
Interventions	Arm 1: azithromycin Arm 2: placebo
Outcomes	Adverse events including data on antimicrobial resistance and death
Notes	

NCT01778634

Methods	Randomised, placebo-controlled clinical trial
Participants	Preterm infants with indwelling intravenous line for drug administration
Interventions	Arm 1: azithromycin Arm 2: placebo
Outcomes	Adverse events including data on antimicrobial resistance and death
Notes	Study results posted on ClinicalTrials.gov in May 2018. However, we could not identify a peer-reviewed publication of this study

NCT02003911

Methods	Randomised, placebo-controlled clinical trial
Participants	Children hospitalised with acute asthma exacerbations
Interventions	Arm 1: azithromycin Arm 2: placebo
Outcomes	Adverse events including data on antimicrobial resistance and death
Notes	

NCT02307825

Methods	Randomised, placebo-controlled clinical trial
Participants	Adults with chronic rhinosinusitis
Interventions	Arm 1: azithromycin Arm 2: placebo
Outcomes	Adverse events including data on antimicrobial resistance and death
Notes	

NCT02336516

Methods	Randomised, placebo-controlled clinical trial
Participants	Children diagnosed with postdiarrhoeal haemolytic and uraemic syndrome
Interventions	Arm 1: azithromycin Arm 2: placebo
Outcomes	Adverse events including data on antimicrobial resistance and death
Notes	

NCT02677701

Methods	Randomised, placebo-controlled clinical trial
Participants	Children and adults with cystic fibrosis and chronic airway infection with <i>Pseudomonas aeruginosa</i>
Interventions	Arm 1: azithromycin + tobramycin Arm 2: placebo + tobramycin
Outcomes	Adverse events including data on antimicrobial resistance and death

NCT02677701 (Continued)

Notes	
-------	--

NCT02756403

Methods	Randomised, placebo-controlled clinical trial
Participants	Women having a first trimester abortion
Interventions	Arm 1: azithromycin Arm 2: doxycycline Arm 3: metronidazole Arm 4: placebo
Outcomes	Adverse events including data on antimicrobial resistance and death
Notes	

NCT02911935

Methods	Randomised, placebo-controlled clinical trial
Participants	Children hospitalised with respiratory syncytial virus bronchiolitis
Interventions	Arm 1: azithromycin Arm 2: placebo
Outcomes	Adverse events including data on antimicrobial resistance and death
Notes	

NCT02960503

Methods	Randomised, placebo-controlled clinical trial
Participants	Adults with sickle cell disease
Interventions	Arm 1: azithromycin Arm 2: placebo
Outcomes	Adverse events including data on antimicrobial resistance and death
Notes	

NCT03130114

Methods	Randomised, placebo-controlled clinical trial
Participants	Children with severe diarrhoea
Interventions	Arm 1: azithromycin Arm 2: placebo
Outcomes	Adverse events including data on antimicrobial resistance and death
Notes	

NCT03233880

Methods	Randomised, placebo-controlled clinical trial
Participants	Healthy primigravidae: prevention of pre-eclampsia
Interventions	Arm 1: azithromycin Arm 2: placebo
Outcomes	Adverse events including data on antimicrobial resistance and death
Notes	

NCT03248297

Methods	Randomised, placebo-controlled clinical trial
Participants	High-risk labouring women in low-income countries
Interventions	Arm 1: azithromycin Arm 2: azithromycin + amoxicillin Arm 3: placebo
Outcomes	Adverse events including data on antimicrobial resistance and death
Notes	

NCT03341273

Methods	Randomised, placebo-controlled clinical trial
Participants	Adults with a suspected lower respiratory tract infection
Interventions	Arm 1: azithromycin (+ procalcitonin test) Arm 2: placebo (+ procalcitonin test)

NCT03341273 (Continued)

Outcomes	Adverse events including data on antimicrobial resistance and death
Notes	

NCT03345992

Methods	Randomised, placebo-controlled clinical trial
Participants	Adults with sepsis and respiratory and multiple organ dysfunction syndrome
Interventions	Arm 1: clarithromycin Arm 2: placebo
Outcomes	Adverse events including data on antimicrobial resistance and death
Notes	

Ramsey 2017

Methods	Randomised, placebo-controlled clinical trial
Participants	Children with cystic fibrosis with early <i>Pseudomonas aeruginosa</i>
Interventions	Arm 1: azithromycin Arm 2: placebo
Outcomes	Adverse events including data on antimicrobial resistance and death
Notes	

RBR-9pqpb

Methods	Randomised, placebo-controlled clinical trial
Participants	Adults with eosinophilic nasosinusinal polyposis
Interventions	Arm 1: azithromycin Arm 2: placebo
Outcomes	Adverse events including data on antimicrobial resistance and death
Notes	

Characteristics of ongoing studies [ordered by study ID]

Chang 2012

Trial name or title	A randomised, double-blind, placebo-controlled trial of azithromycin versus amoxicillin-clavulanic acid to treat mild to moderate respiratory exacerbations in children with non-cystic fibrosis bronchiectasis, study one
Methods	Randomised, double-blind, double-dummy, placebo-controlled, parallel-group trial
Participants	Children aged less than 18 years, diagnosed with non-cystic fibrosis bronchiectasis
Interventions	Arm 1: oral azithromycin 5 mg/kg x 1 for 14 days Arm 2: oral amoxicillin-clavulanic acid 22.5 mg/kg x 2 for 14 days Arm 3: oral placebo for 14 days
Outcomes	Adverse events including data on antimicrobial resistance
Starting date	15 March 2012
Contact information	annechang@ausdoctors.net
Notes	Author reply in April 2018: Dr Anne Chang reports that the trial has completed recruitment and data are being analysed. No publication yet Trial registration: Australia and New Zealand Clinical Trials Register ACTRN12612000011886

Gonzalez-Martinez 2017

Trial name or title	Azithromycin versus placebo for the treatment of HIV-associated chronic lung disease in children and adolescents (BREATHE trial): study protocol for a randomised controlled trial
Methods	Randomised, double-blind, placebo-controlled, parallel-group trial
Participants	Children and adolescents aged 6 to 19 years, diagnosed with HIV-associated chronic lung disease
Interventions	Arm 1: oral azithromycin (10 to 19.9 kg, 250 mg; 20 to 29.9 kg, 500 mg; 30 to 39.9 kg, 750 mg; > 40 kg, 1250 mg) once a week for 12 months Arm 2: oral placebo for 12 months
Outcomes	Adverse events including data on antimicrobial resistance and death
Starting date	June 2016
Contact information	rashida.ferrand@lshtm.ac.uk
Notes	Author reply in June 2018: Dr Rashida Ferrand reports that the trial will be completed shortly and that they plan to publish the results in 2019 Trial registration: ClinicalTrials.gov NCT02426112

Kobbernagel 2016

Trial name or title	Randomised controlled trial to determine the efficacy and safety of azithromycin maintenance for 6 months in participants with primary ciliary dyskinesia - a double-blind, parallel-group study
Methods	Randomised, double-blind, placebo-controlled, parallel-group trial
Participants	Children and adults aged 7 to 50 years, diagnosed with primary ciliary dyskinesia
Interventions	Arm 1: oral azithromycin 250 mg/500 mg (according to body weight) x 1, 3 times a week for 6 months Arm 2: oral placebo for 6 months
Outcomes	Adverse events including data on antimicrobial resistance
Starting date	26 August 2014
Contact information	helene_kobber@hotmail.com
Notes	Author reply in April 2018: Dr Helene Kobbernagel reports that the trial has completed recruitment and data are being analysed. No publication yet Trial registration: EU Clinical Trials Register EudraCT 2013-004664-58

Mosquera 2016

Trial name or title	The anti-inflammatory effect of prophylactic macrolides on children with chronic lung disease
Methods	Randomised, double-blind, placebo-controlled, parallel-group trial
Participants	Children aged 6 months to 6 years with chronic lung disease secondary to bronchopulmonary dysplasia
Interventions	Arm 1: oral azithromycin 5 mg/kg x 1, 3 times a week for 3 to 6 months Arm 2: oral placebo for 3 to 6 months
Outcomes	Adverse events
Starting date	October 2015
Contact information	Richardo.A.Mosquera@uth.tmc.edu
Notes	Author reply in April 2018: Dr Richardo Mosquera reports that the trial has completed recruitment and data are being analysed. No publication yet Trial registration: ClinicalTrials.gov NCT02544984

Pavlinac 2017

Trial name or title	Azithromycin to prevent post-discharge morbidity and mortality in Kenyan children: a protocol for a randomised, double-blind, placebo-controlled trial (the Toto Bora trial)
Methods	Randomised, double-blind, placebo-controlled, parallel-group trial
Participants	Children aged 1 to 59 months discharged from hospitals
Interventions	Arm 1: oral azithromycin, 10 mg/kg on day 1, followed by 5 mg/kg for days 2 to 5 Arm 2: oral placebo for 5 days
Outcomes	Adverse events including data on antimicrobial resistance and death
Starting date	28 June 2016
Contact information	ppav@uw.edu
Notes	Author reply in June 2018: Dr Patricia Pavlinac reports that they are still recruiting patients and anticipate publishing results in late 2019/late 2020 Trial registration: ClinicalTrials.gov NCT02414399

Vermeersch 2016

Trial name or title	Belgian trial with azithromycin during acute COPD exacerbations
Methods	Randomised, double-blind, placebo-controlled, parallel-group trial
Participants	Adults aged 18 years or older hospitalised for an acute exacerbation in chronic obstructive pulmonary disease (COPD)
Interventions	Arm 1: oral azithromycin: 500 mg x 1 for 3 days, followed by 250 mg once every 2 days for the remainder of the 90-day treatment period Arm 2: oral placebo for 90 days
Outcomes	Adverse events including data on deaths
Starting date	1 August 2014
Contact information	wim.janssens@uzleuven.be
Notes	Author reply in April 2018: Dr Wim Janssens reports that the trial has completed recruitment and data are being analysed. No publication yet Trial registration: ClinicalTrials.gov NCT02135354

DATA AND ANALYSES

Comparison 1. Cardiac disorders

Outcome or subgroup title	No. of studies	No. of participants	Statistical method	Effect size
1 Cardiac disorders	7	1715	Odds Ratio (M-H, Random, 95% CI)	0.87 [0.54, 1.40]

Comparison 2. Ear and labyrinth disorders

Outcome or subgroup title	No. of studies	No. of participants	Statistical method	Effect size
1 Hearing loss	4	1369	Odds Ratio (M-H, Random, 95% CI)	1.30 [1.00, 1.70]

Comparison 3. Gastrointestinal disorders

Outcome or subgroup title	No. of studies	No. of participants	Statistical method	Effect size
1 Nausea	28	14983	Odds Ratio (M-H, Random, 95% CI)	1.61 [1.37, 1.90]
2 Nausea - subgroup analysis by macrolide	26	10572	Odds Ratio (M-H, Random, 95% CI)	1.67 [1.39, 2.00]
2.1 Azithromycin	10	5437	Odds Ratio (M-H, Random, 95% CI)	1.66 [1.27, 2.16]
2.2 Erythromycin	13	4625	Odds Ratio (M-H, Random, 95% CI)	1.58 [1.23, 2.04]
2.3 Roxithromycin	3	510	Odds Ratio (M-H, Random, 95% CI)	3.29 [1.15, 9.43]
3 Nausea - subgroup analysis by route of administration	28	14983	Odds Ratio (M-H, Random, 95% CI)	1.61 [1.37, 1.90]
3.1 Intravenous	3	396	Odds Ratio (M-H, Random, 95% CI)	3.04 [0.69, 13.51]
3.2 Peroral	25	14587	Odds Ratio (M-H, Random, 95% CI)	1.57 [1.35, 1.81]
4 Vomiting	15	5328	Odds Ratio (M-H, Random, 95% CI)	1.27 [1.04, 1.56]
5 Vomiting - subgroup analysis by macrolide	13	5147	Odds Ratio (M-H, Random, 95% CI)	1.26 [1.00, 1.60]
5.1 Azithromycin	6	2692	Odds Ratio (M-H, Random, 95% CI)	1.06 [0.76, 1.49]
5.2 Erythromycin	7	2455	Odds Ratio (M-H, Random, 95% CI)	1.46 [1.07, 1.98]
6 Vomiting - subgroup analysis by route of administration	15	5328	Odds Ratio (M-H, Random, 95% CI)	1.27 [1.04, 1.56]
6.1 Intravenous	5	2354	Odds Ratio (M-H, Random, 95% CI)	1.21 [0.88, 1.66]
6.2 Peroral	10	2974	Odds Ratio (M-H, Random, 95% CI)	1.32 [0.97, 1.78]
7 Nausea and vomiting	8	1053	Odds Ratio (M-H, Random, 95% CI)	0.92 [0.60, 1.42]
8 Abdominal pain	23	7776	Odds Ratio (M-H, Random, 95% CI)	1.66 [1.22, 2.26]
9 Abdominal pain - subgroup analysis by macrolide	20	7506	Odds Ratio (M-H, Random, 95% CI)	1.68 [1.21, 2.34]
9.1 Azithromycin	14	6072	Odds Ratio (M-H, Random, 95% CI)	1.47 [1.01, 2.13]

9.2 Erythromycin	6	1434	Odds Ratio (M-H, Random, 95% CI)	3.16 [1.14, 8.75]
10 Diarrhoea	37	23754	Odds Ratio (M-H, Random, 95% CI)	1.70 [1.34, 2.16]
11 Diarrhoea - subgroup analysis by macrolide	37	23754	Odds Ratio (M-H, Random, 95% CI)	1.70 [1.34, 2.16]
11.1 Azithromycin	22	15144	Odds Ratio (M-H, Random, 95% CI)	1.96 [1.37, 2.81]
11.2 Clarithromycin	4	4540	Odds Ratio (M-H, Random, 95% CI)	2.09 [1.70, 2.56]
11.3 Erythromycin	8	3711	Odds Ratio (M-H, Random, 95% CI)	1.36 [0.94, 1.98]
11.4 Roxithromycin	3	359	Odds Ratio (M-H, Random, 95% CI)	0.88 [0.38, 2.07]
12 Gastrointestinal disorders not otherwise specified	23	3295	Odds Ratio (M-H, Random, 95% CI)	2.16 [1.56, 3.00]
13 Gastrointestinal disorders not otherwise specified - subgroup analysis by macrolide	22	3238	Odds Ratio (M-H, Random, 95% CI)	2.19 [1.56, 3.09]
13.1 Azithromycin	13	2396	Odds Ratio (M-H, Random, 95% CI)	1.77 [1.30, 2.42]
13.2 Erythromycin	9	842	Odds Ratio (M-H, Random, 95% CI)	4.00 [1.83, 8.74]

Comparison 4. Nervous system disorders

Outcome or subgroup title	No. of studies	No. of participants	Statistical method	Effect size
1 Dizziness	3	376	Odds Ratio (M-H, Random, 95% CI)	1.83 [0.85, 3.95]
2 Headache	12	1386	Odds Ratio (M-H, Random, 95% CI)	0.81 [0.58, 1.11]
3 Taste disturbance	5	932	Odds Ratio (M-H, Random, 95% CI)	4.95 [1.64, 14.93]

Comparison 5. Skin and subcutaneous tissue disorders

Outcome or subgroup title	No. of studies	No. of participants	Statistical method	Effect size
1 Itching	4	1388	Odds Ratio (M-H, Random, 95% CI)	1.11 [0.73, 1.67]
2 Rash	8	5314	Odds Ratio (M-H, Random, 95% CI)	1.13 [0.91, 1.41]

Comparison 6. General disorders and administration site conditions

Outcome or subgroup title	No. of studies	No. of participants	Statistical method	Effect size
1 Fever	7	2451	Odds Ratio (M-H, Random, 95% CI)	0.73 [0.54, 1.00]

Comparison 7. Hepatobiliary disorders

Outcome or subgroup title	No. of studies	No. of participants	Statistical method	Effect size
1 Hepatobiliary disorders	4	443	Odds Ratio (M-H, Random, 95% CI)	1.04 [0.27, 4.09]

Comparison 8. Infections and infestations

Outcome or subgroup title	No. of studies	No. of participants	Statistical method	Effect size
1 Blood infection	4	356	Odds Ratio (M-H, Random, 95% CI)	0.83 [0.52, 1.34]
2 Respiratory tract infections	11	11062	Odds Ratio (M-H, Random, 95% CI)	0.70 [0.62, 0.80]
3 Skin and soft tissue infections	3	263	Odds Ratio (M-H, Random, 95% CI)	1.57 [0.53, 4.64]

Comparison 9. Investigations

Outcome or subgroup title	No. of studies	No. of participants	Statistical method	Effect size
1 Change in liver enzymes	6	1187	Odds Ratio (M-H, Random, 95% CI)	1.56 [0.73, 3.37]

Comparison 10. Metabolism and nutrition disorders

Outcome or subgroup title	No. of studies	No. of participants	Statistical method	Effect size
1 Appetite lost	5	2183	Odds Ratio (M-H, Random, 95% CI)	1.10 [0.84, 1.43]

Comparison 11. Respiratory, thoracic, and mediastinal disorders

Outcome or subgroup title	No. of studies	No. of participants	Statistical method	Effect size
1 Cough	6	1587	Odds Ratio (M-H, Random, 95% CI)	0.57 [0.40, 0.80]
2 Respiratory symptoms not otherwise specified	8	2176	Odds Ratio (M-H, Random, 95% CI)	1.02 [0.82, 1.25]
3 Wheezing	3	484	Odds Ratio (M-H, Random, 95% CI)	2.20 [0.74, 6.52]

Comparison 12. Deaths

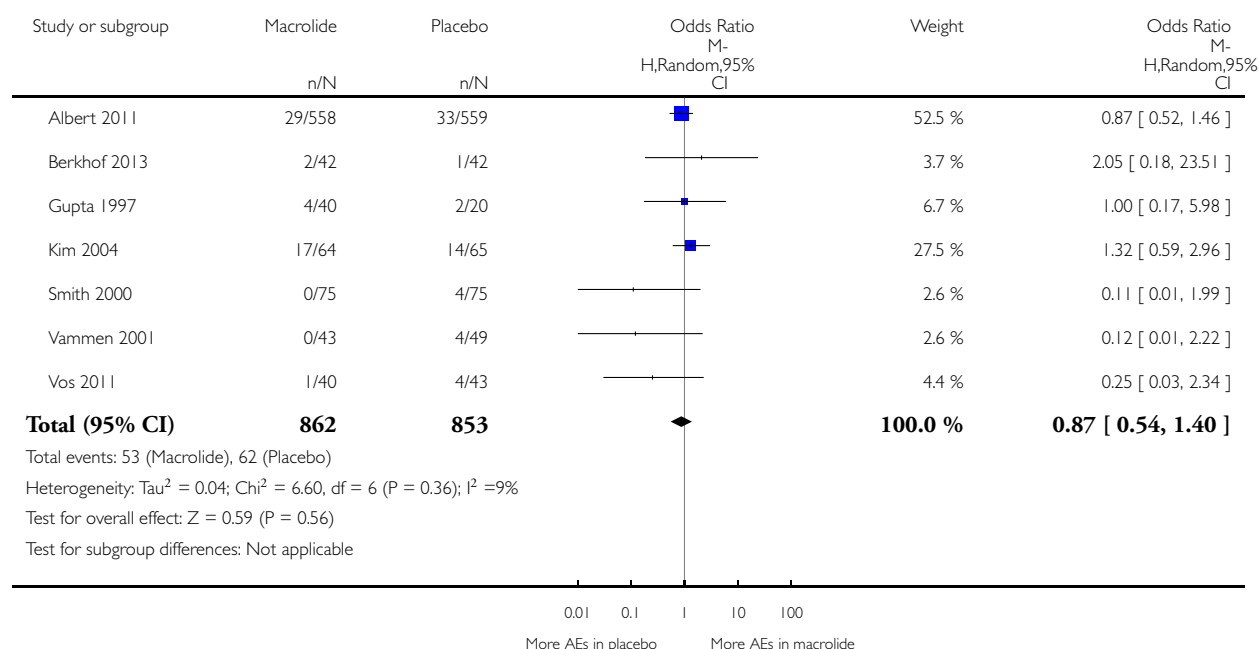
Outcome or subgroup title	No. of studies	No. of participants	Statistical method	Effect size
1 Deaths - overall	52	216246	Odds Ratio (M-H, Random, 95% CI)	0.96 [0.87, 1.06]
2 Deaths - subgroup analysis by type of macrolide	52	216246	Odds Ratio (M-H, Random, 95% CI)	0.96 [0.87, 1.06]
2.1 Azithromycin	24	204719	Odds Ratio (M-H, Random, 95% CI)	0.97 [0.85, 1.10]
2.2 Clarithromycin	8	7216	Odds Ratio (M-H, Random, 95% CI)	0.86 [0.59, 1.24]
2.3 Erythromycin	10	718	Odds Ratio (M-H, Random, 95% CI)	0.73 [0.38, 1.40]
2.4 Roxithromycin	10	3593	Odds Ratio (M-H, Random, 95% CI)	1.03 [0.76, 1.41]
3 Deaths - subgroup analysis by route of administration	51	214875	Odds Ratio (M-H, Random, 95% CI)	0.96 [0.87, 1.06]
3.1 Intravenous	8	1334	Odds Ratio (M-H, Random, 95% CI)	0.83 [0.63, 1.10]
3.2 Peroral	43	213541	Odds Ratio (M-H, Random, 95% CI)	0.98 [0.88, 1.10]

Analysis 1.1. Comparison 1 Cardiac disorders, Outcome 1 Cardiac disorders.

Review: Adverse events in people taking macrolide antibiotics versus placebo for any indication

Comparison: 1 Cardiac disorders

Outcome: 1 Cardiac disorders

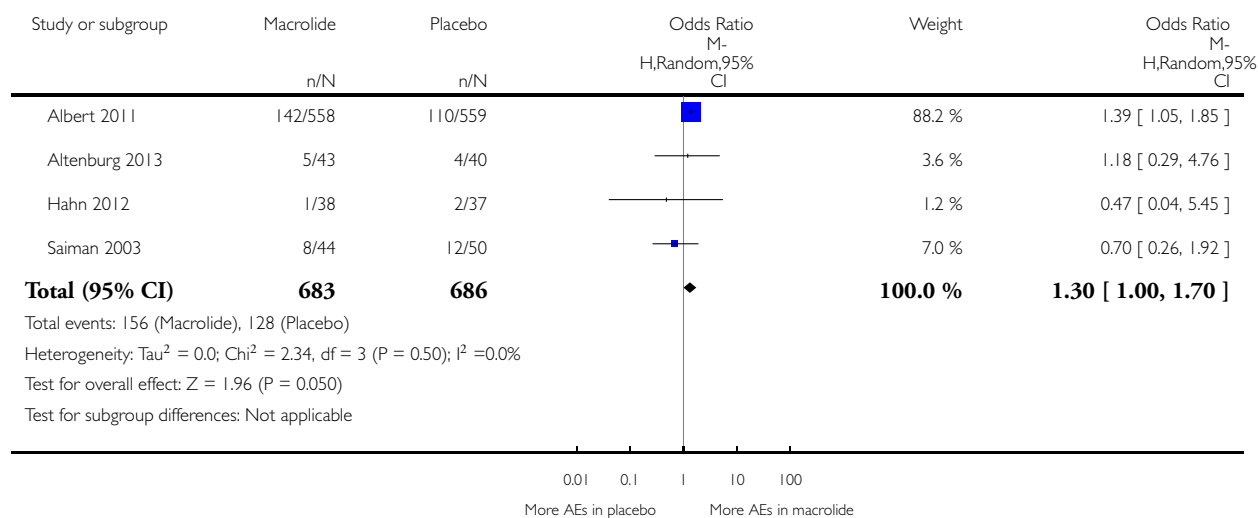


Analysis 2.1. Comparison 2 Ear and labyrinth disorders, Outcome 1 Hearing loss.

Review: Adverse events in people taking macrolide antibiotics versus placebo for any indication

Comparison: 2 Ear and labyrinth disorders

Outcome: 1 Hearing loss

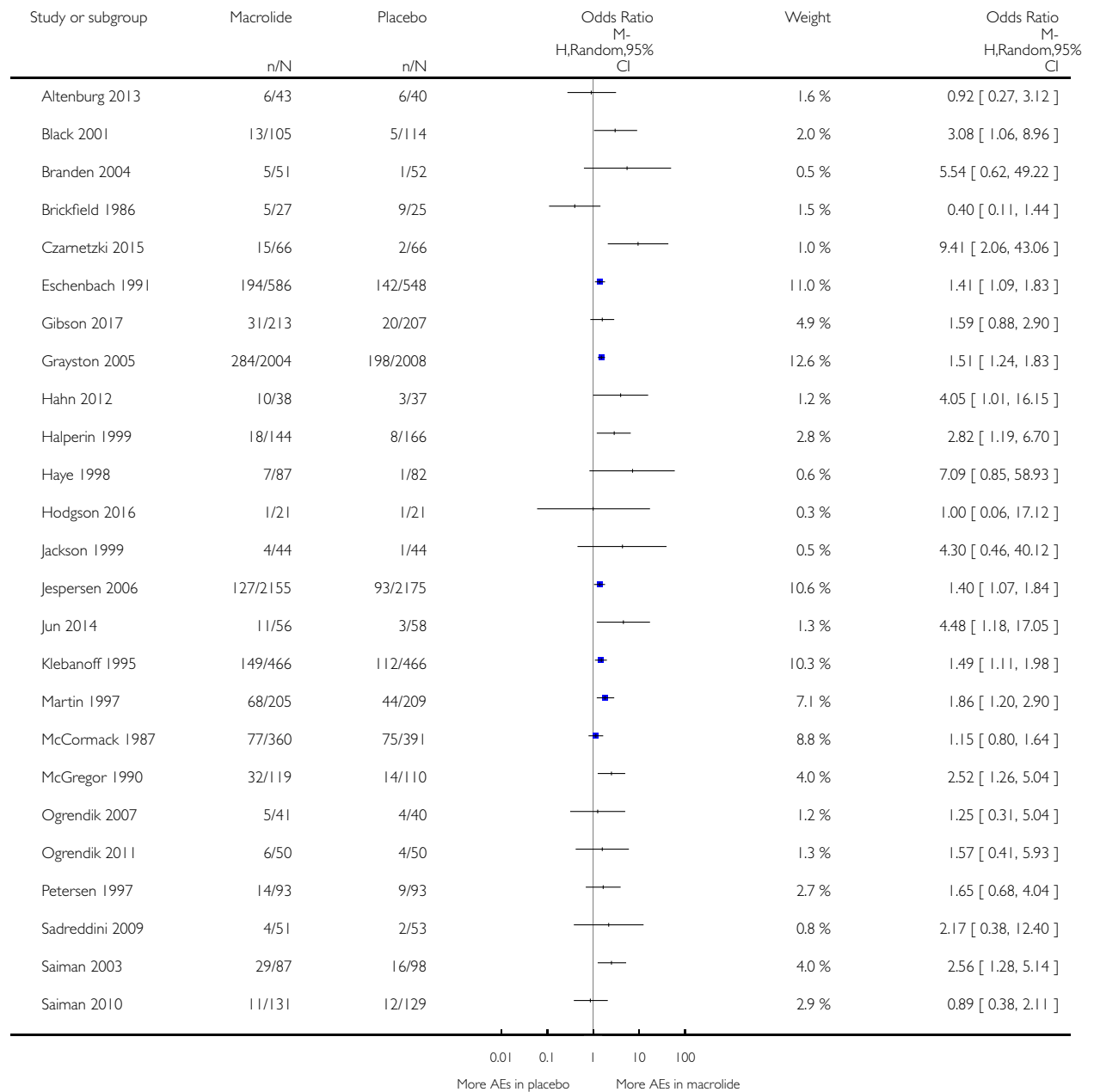


Analysis 3.1. Comparison 3 Gastrointestinal disorders, Outcome 1 Nausea.

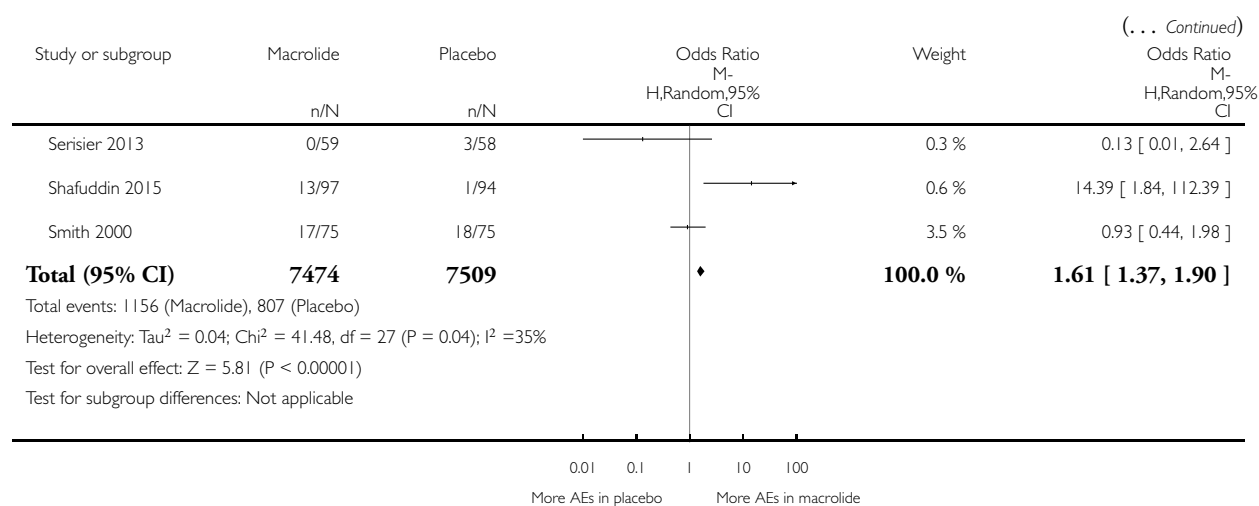
Review: Adverse events in people taking macrolide antibiotics versus placebo for any indication

Comparison: 3 Gastrointestinal disorders

Outcome: 1 Nausea



(Continued ...)

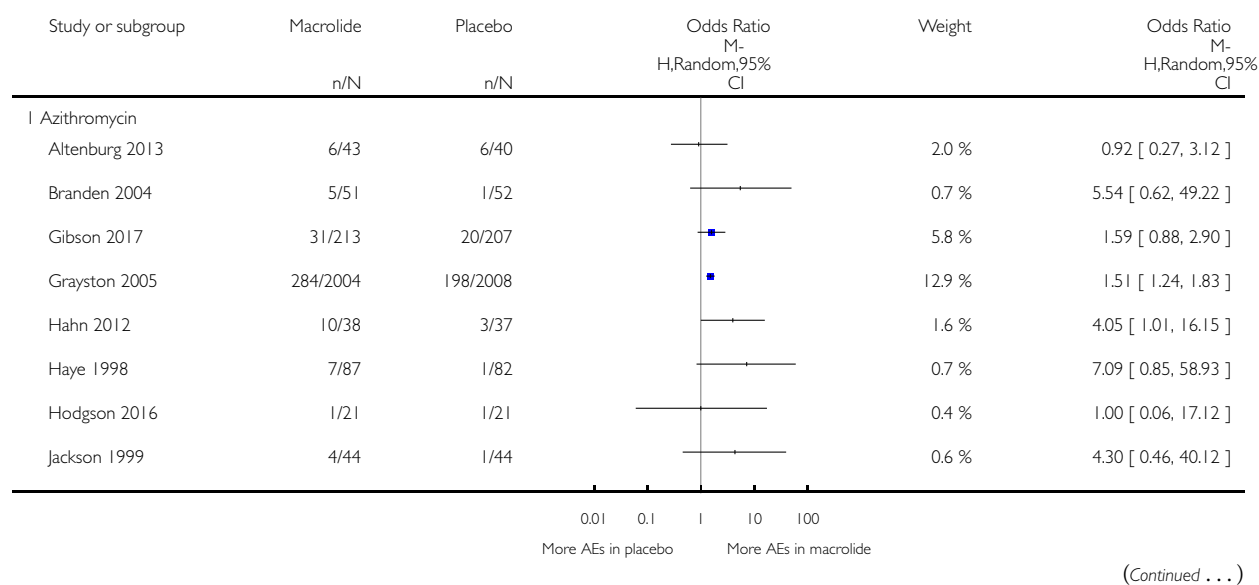


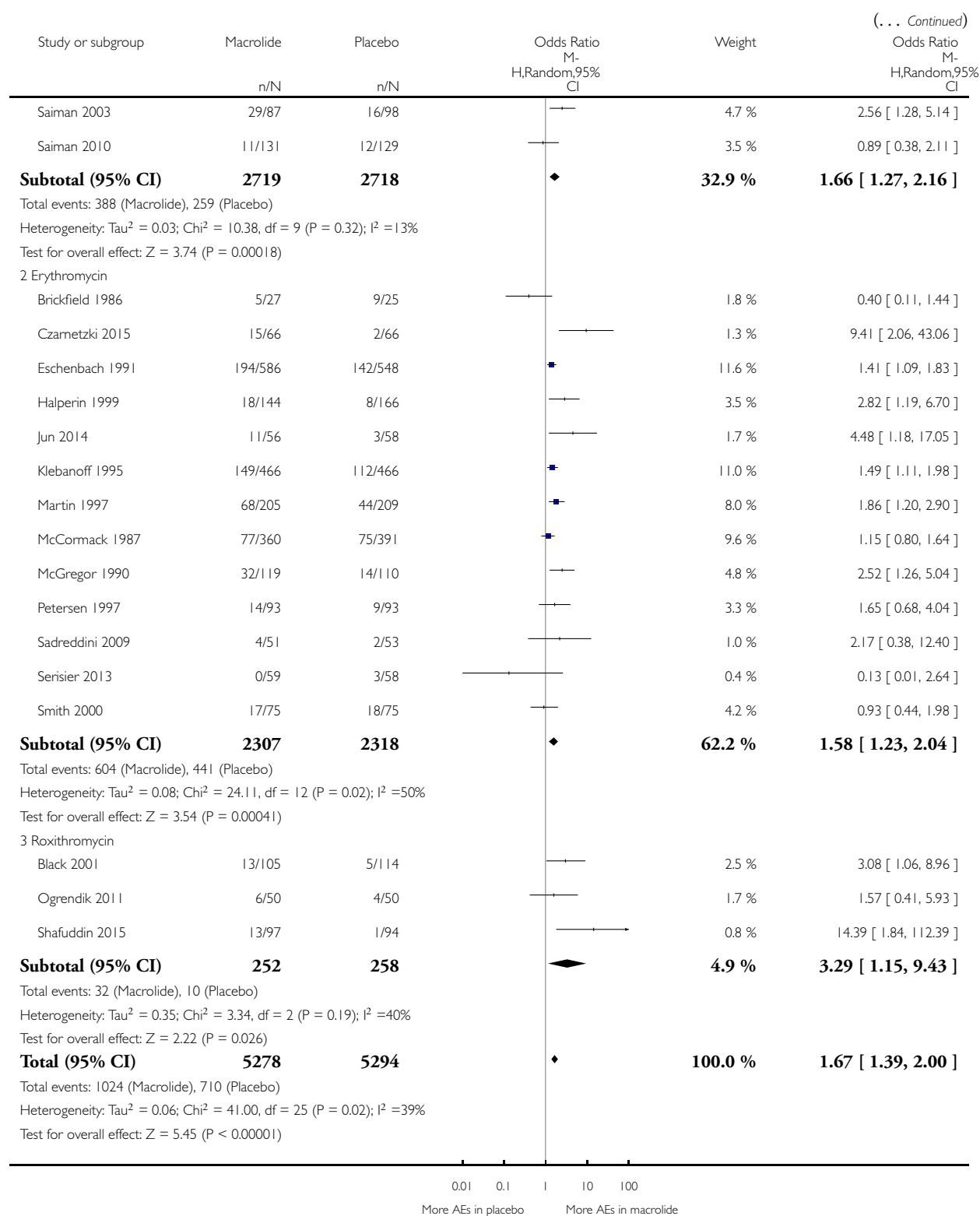
Analysis 3.2. Comparison 3 Gastrointestinal disorders, Outcome 2 Nausea - subgroup analysis by macrolide.

Review: Adverse events in people taking macrolide antibiotics versus placebo for any indication

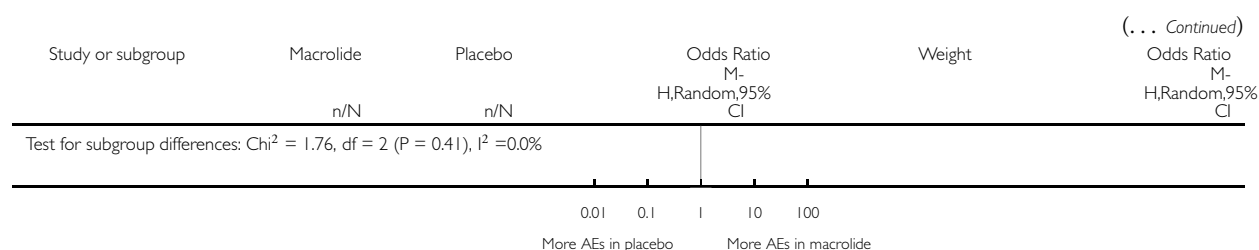
Comparison: 3 Gastrointestinal disorders

Outcome: 2 Nausea - subgroup analysis by macrolide





(Continued . . .)

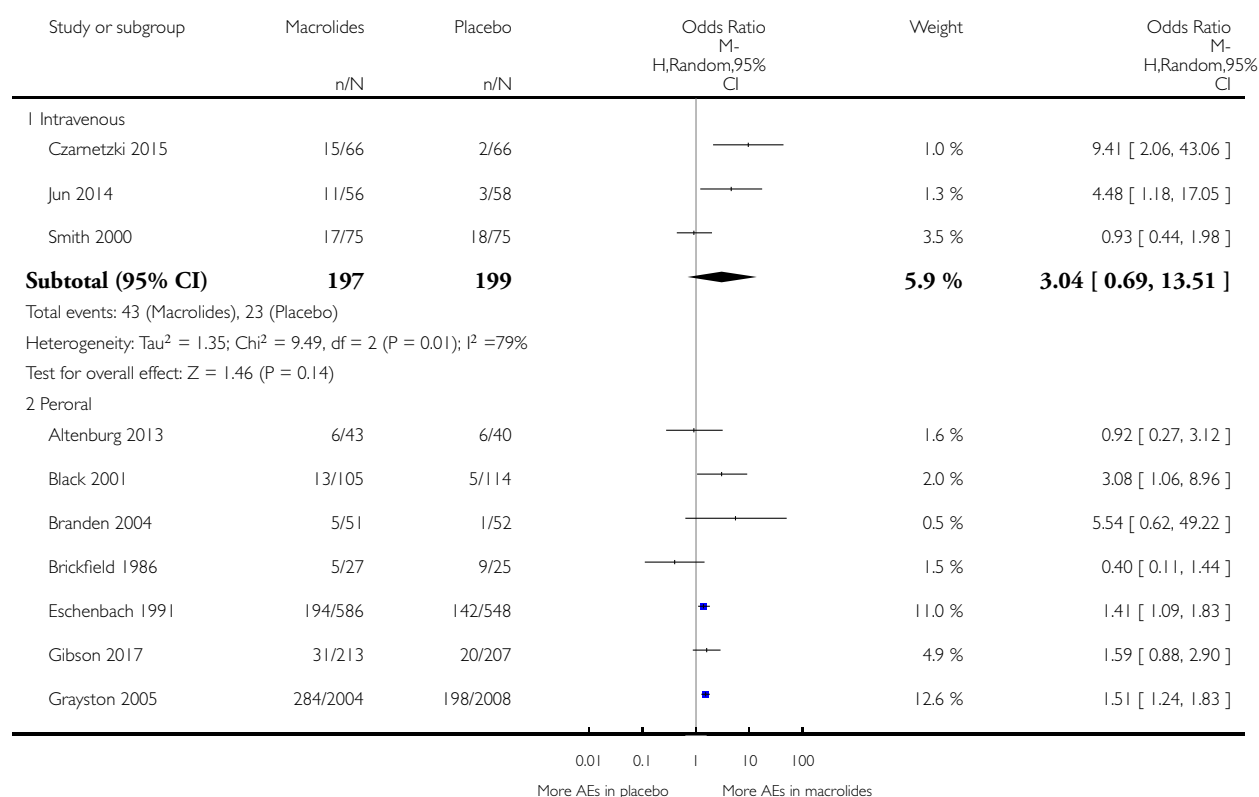


Analysis 3.3. Comparison 3 Gastrointestinal disorders, Outcome 3 Nausea - subgroup analysis by route of administration.

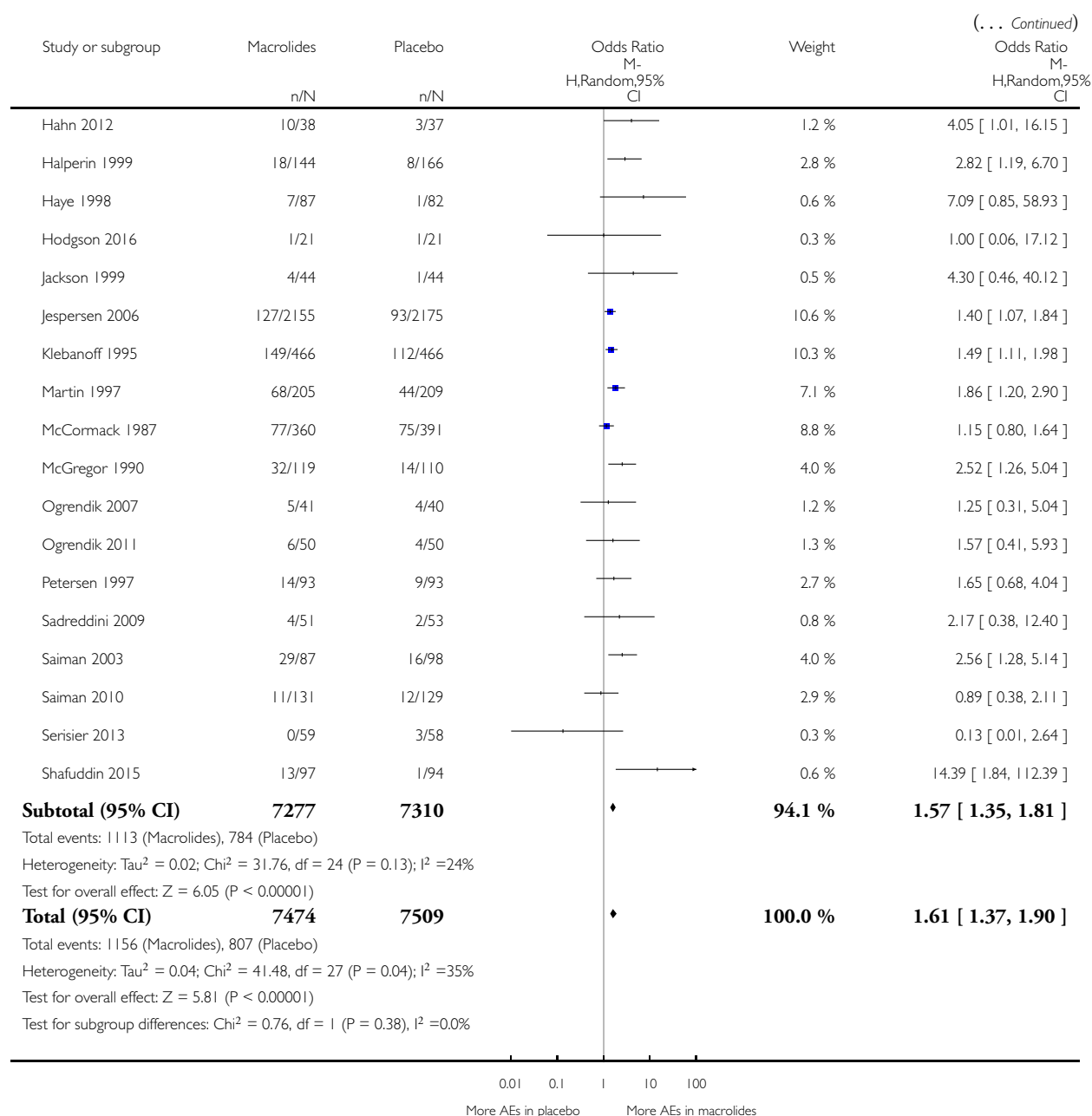
Review: Adverse events in people taking macrolide antibiotics versus placebo for any indication

Comparison: 3 Gastrointestinal disorders

Outcome: 3 Nausea - subgroup analysis by route of administration



(Continued . . .)

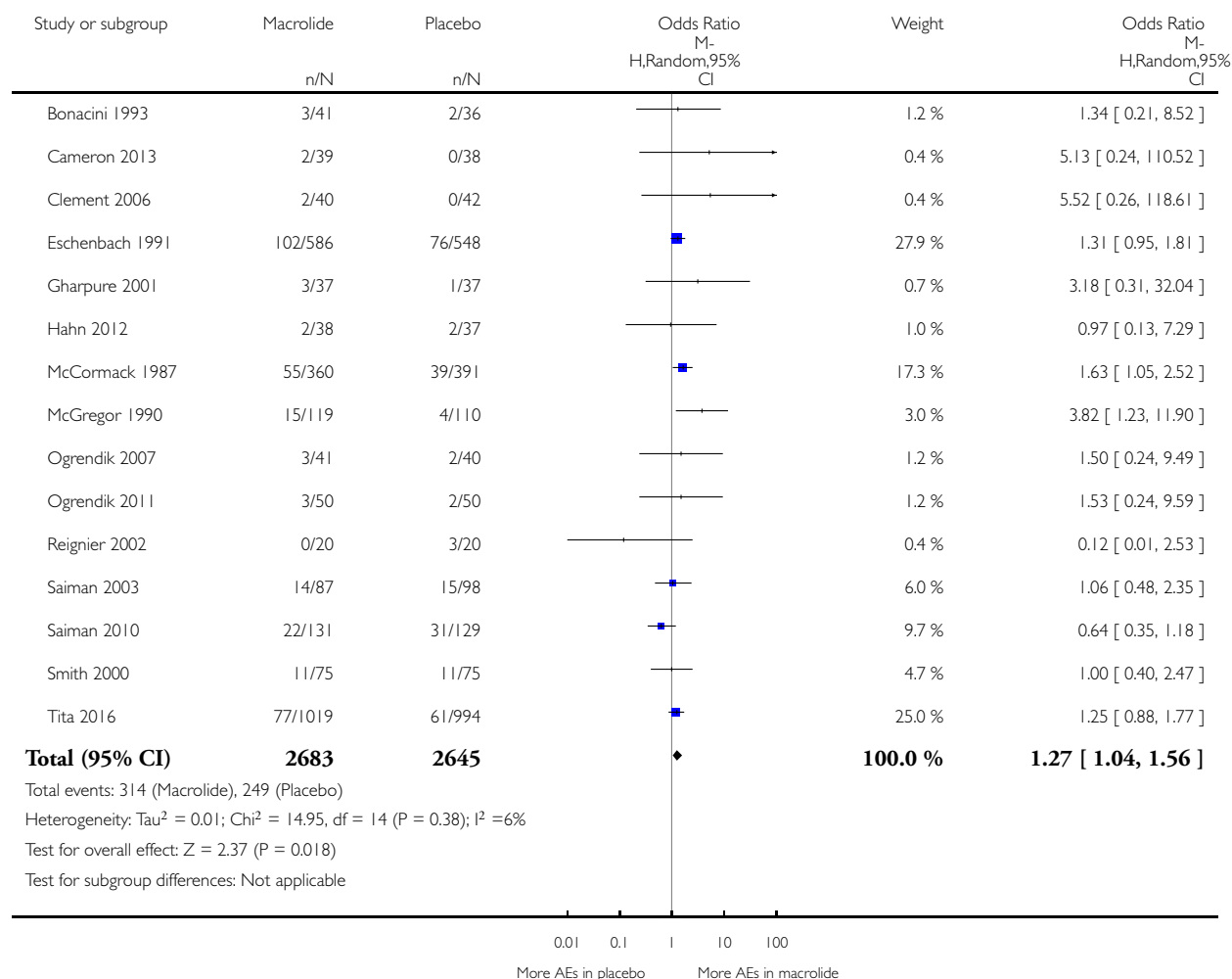


Analysis 3.4. Comparison 3 Gastrointestinal disorders, Outcome 4 Vomiting.

Review: Adverse events in people taking macrolide antibiotics versus placebo for any indication

Comparison: 3 Gastrointestinal disorders

Outcome: 4 Vomiting

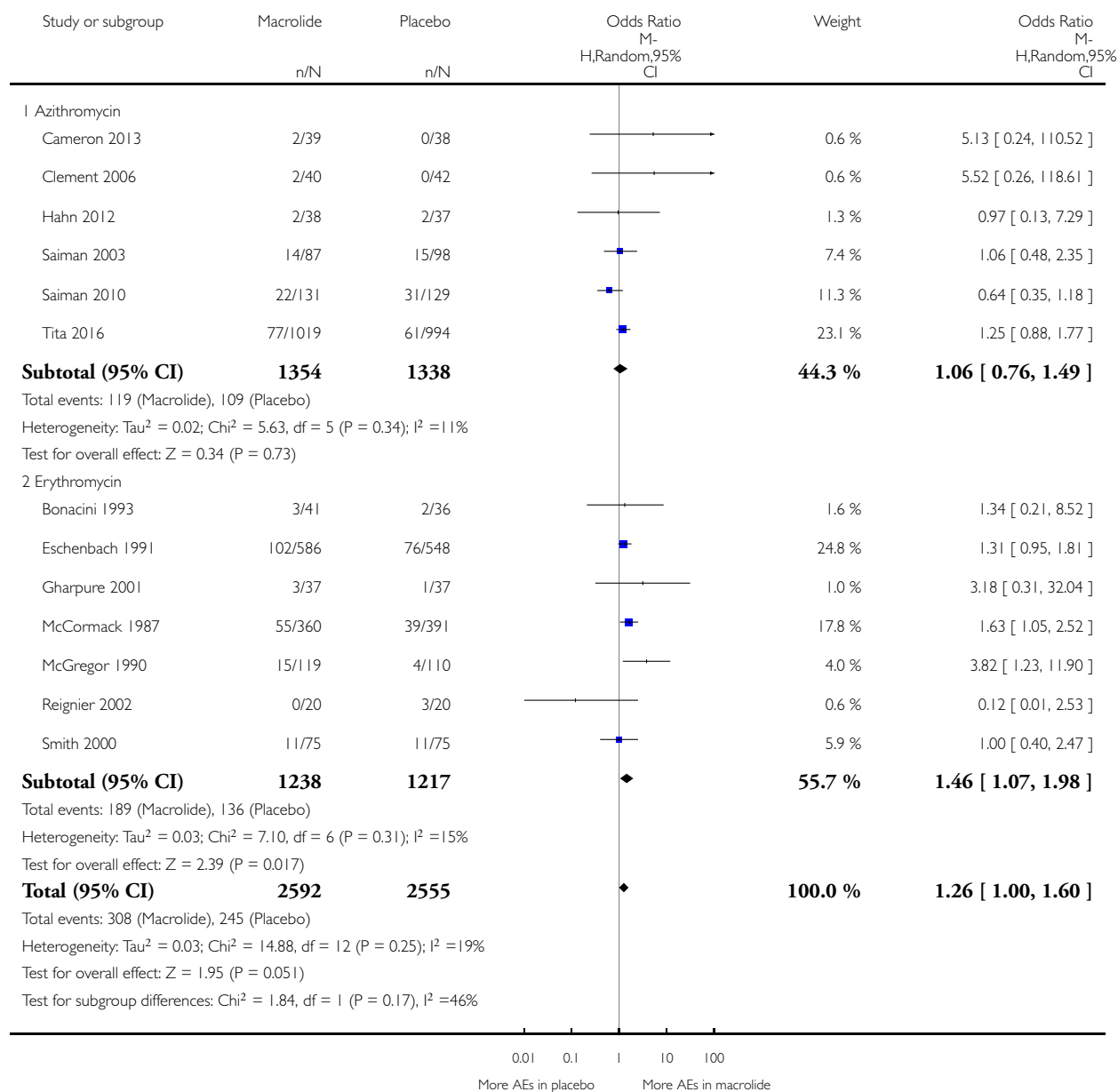


Analysis 3.5. Comparison 3 Gastrointestinal disorders, Outcome 5 Vomiting - subgroup analysis by macrolide.

Review: Adverse events in people taking macrolide antibiotics versus placebo for any indication

Comparison: 3 Gastrointestinal disorders

Outcome: 5 Vomiting - subgroup analysis by macrolide

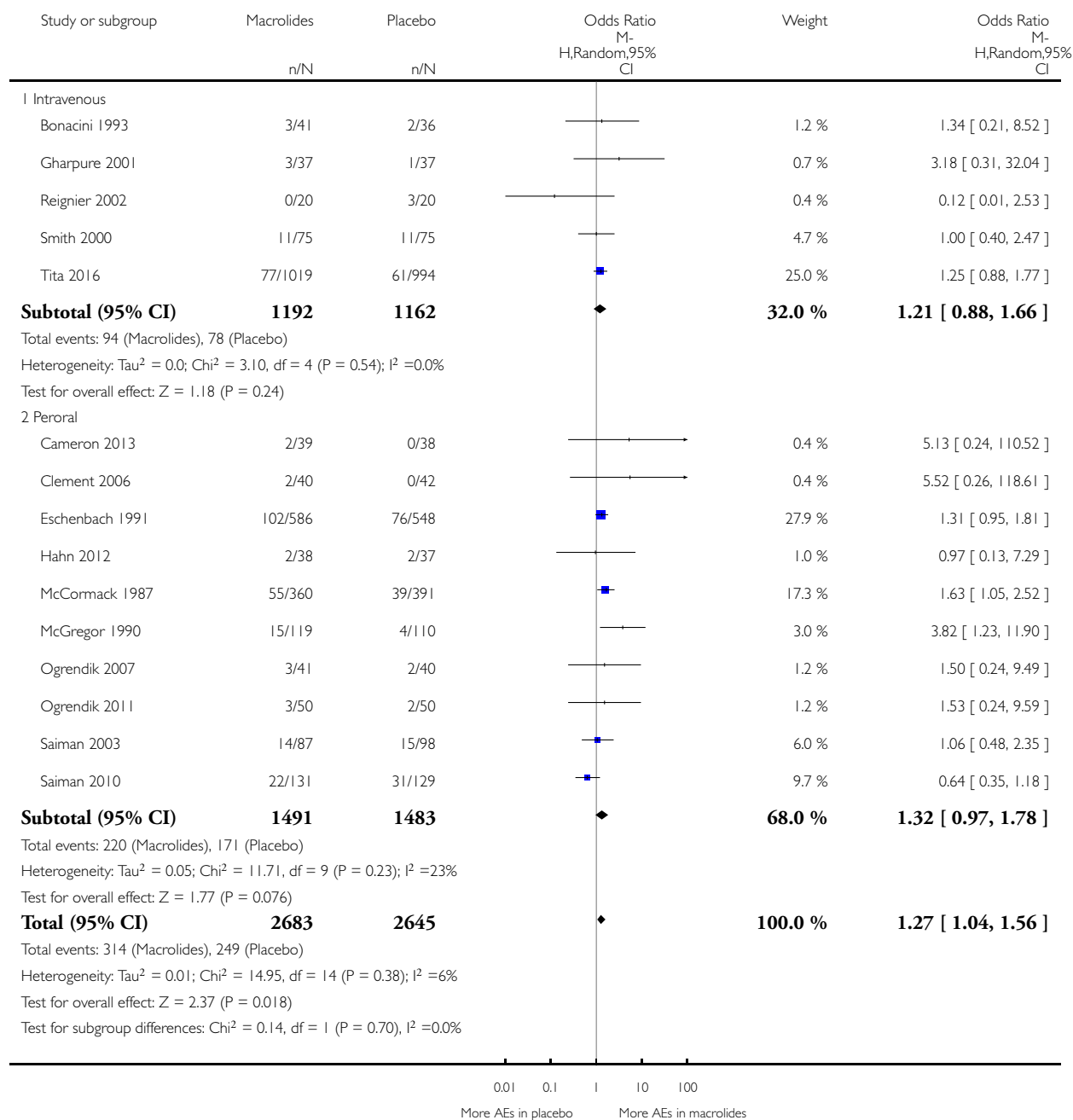


Analysis 3.6. Comparison 3 Gastrointestinal disorders, Outcome 6 Vomiting - subgroup analysis by route of administration.

Review: Adverse events in people taking macrolide antibiotics versus placebo for any indication

Comparison: 3 Gastrointestinal disorders

Outcome: 6 Vomiting - subgroup analysis by route of administration

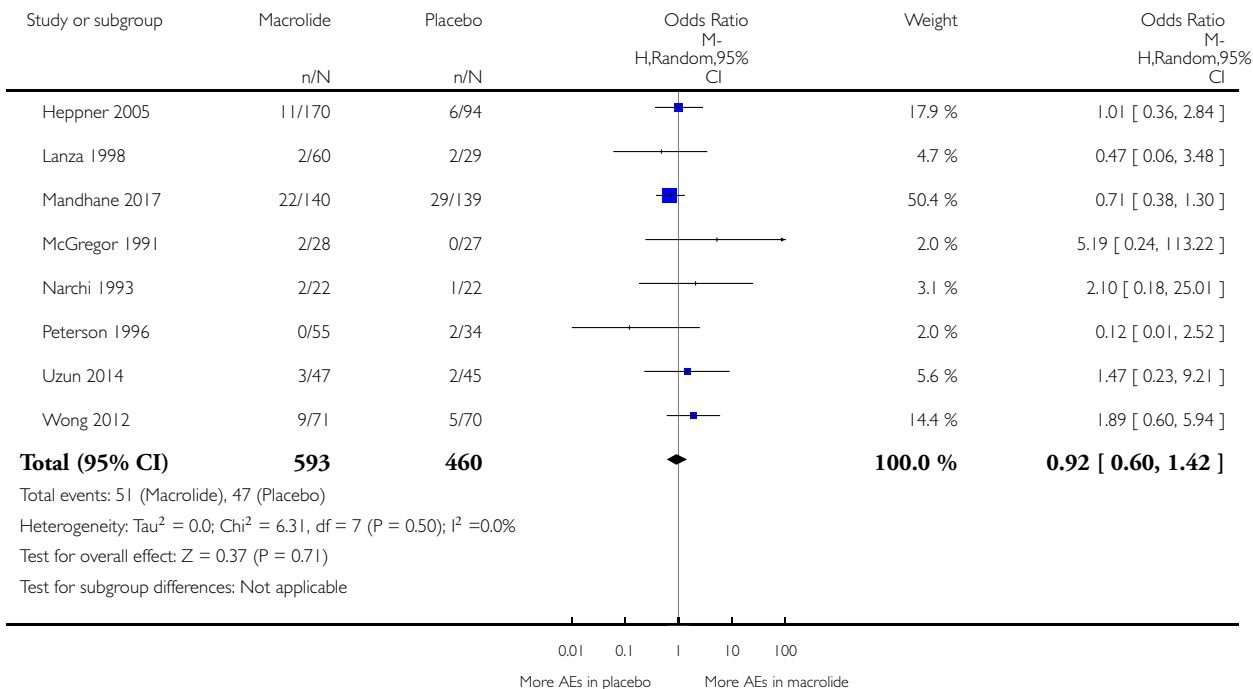


Analysis 3.7. Comparison 3 Gastrointestinal disorders, Outcome 7 Nausea and vomiting.

Review: Adverse events in people taking macrolide antibiotics versus placebo for any indication

Comparison: 3 Gastrointestinal disorders

Outcome: 7 Nausea and vomiting

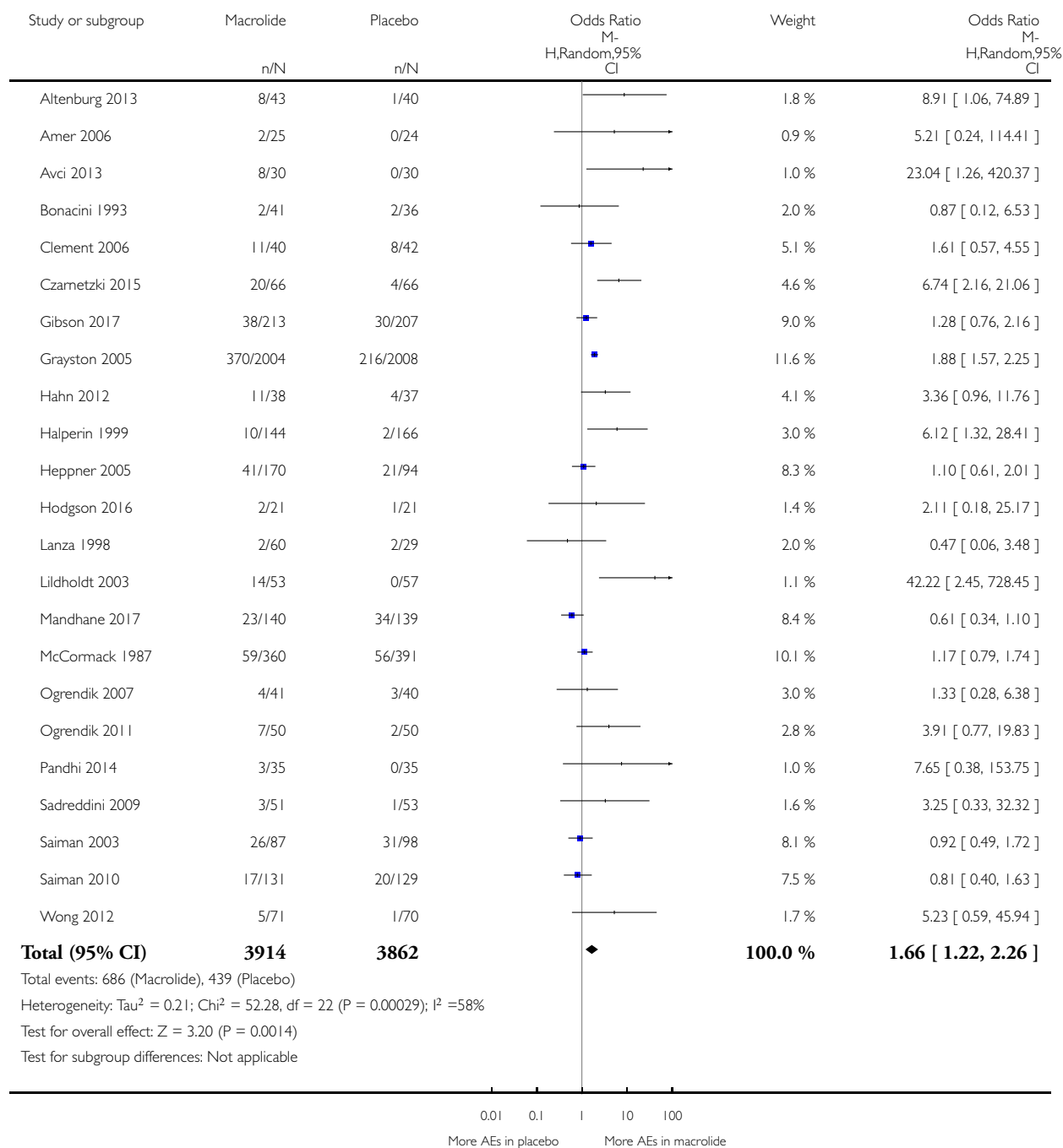


Analysis 3.8. Comparison 3 Gastrointestinal disorders, Outcome 8 Abdominal pain.

Review: Adverse events in people taking macrolide antibiotics versus placebo for any indication

Comparison: 3 Gastrointestinal disorders

Outcome: 8 Abdominal pain

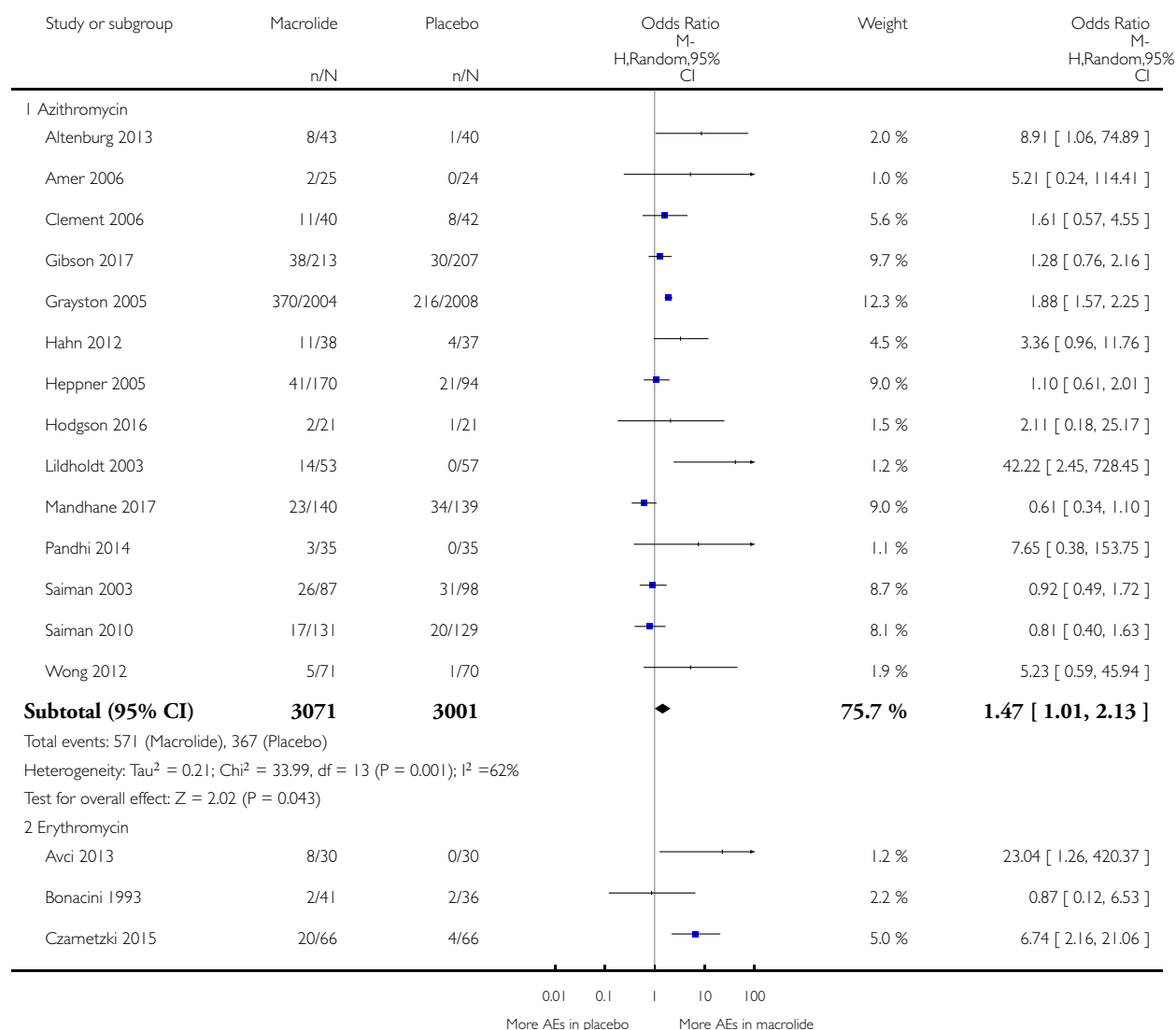


Analysis 3.9. Comparison 3 Gastrointestinal disorders, Outcome 9 Abdominal pain - subgroup analysis by macrolide.

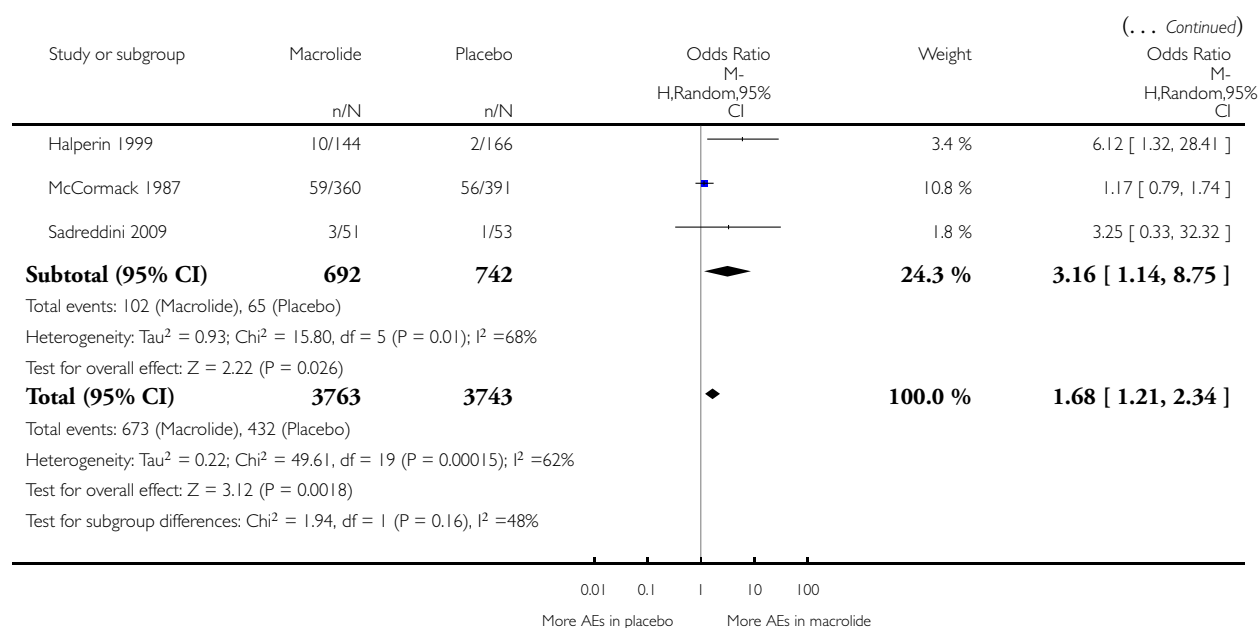
Review: Adverse events in people taking macrolide antibiotics versus placebo for any indication

Comparison: 3 Gastrointestinal disorders

Outcome: 9 Abdominal pain - subgroup analysis by macrolide



(Continued ...)

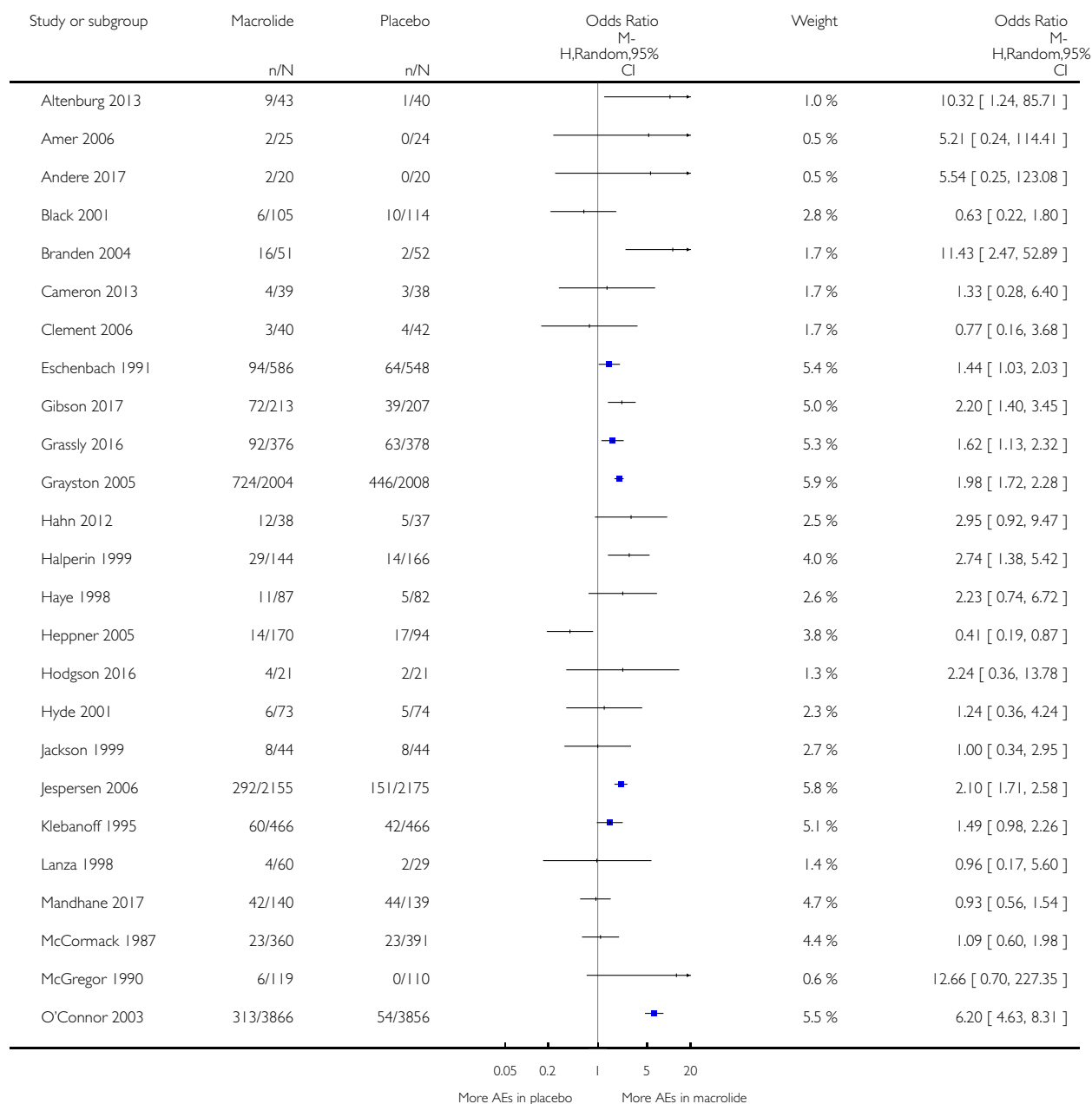


Analysis 3.10. Comparison 3 Gastrointestinal disorders, Outcome 10 Diarrhoea.

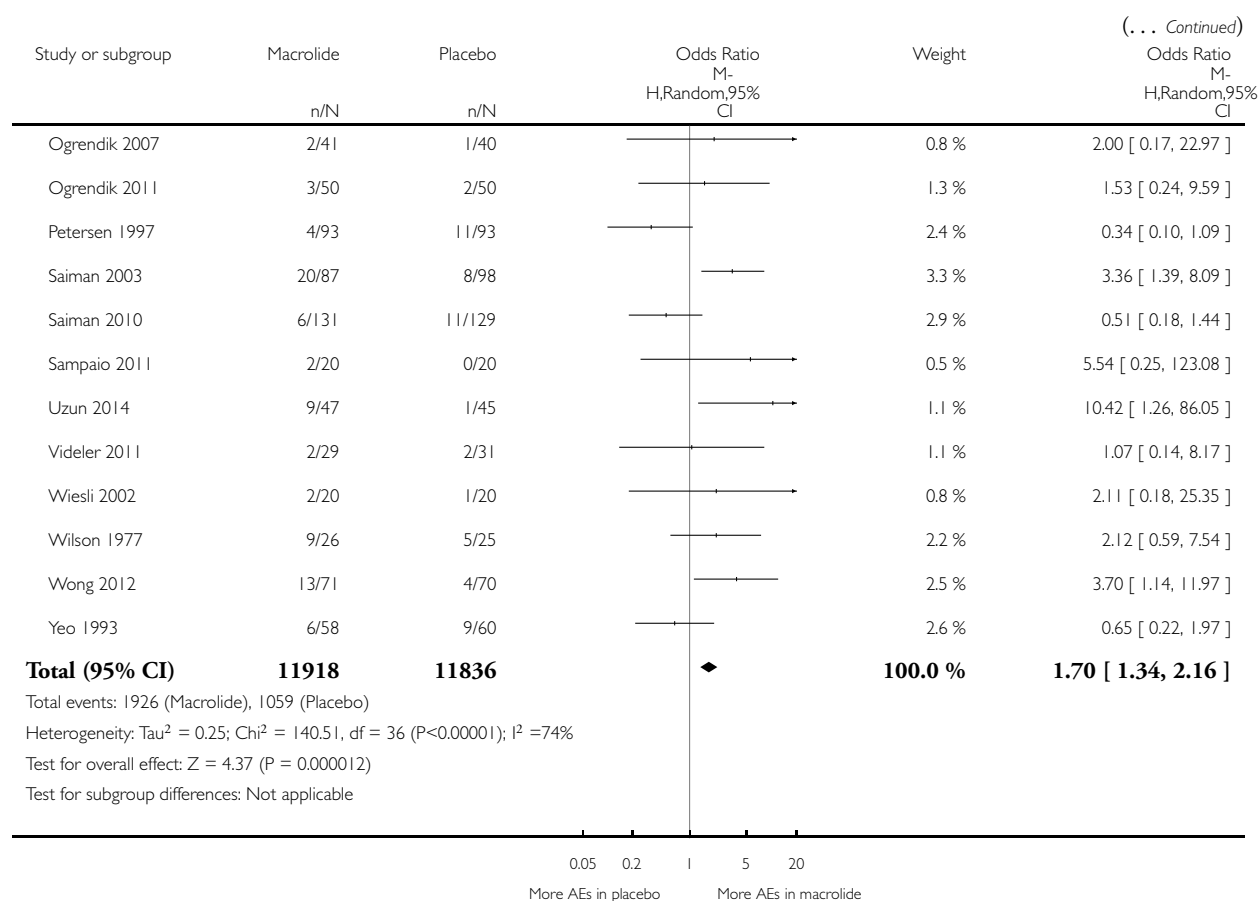
Review: Adverse events in people taking macrolide antibiotics versus placebo for any indication

Comparison: 3 Gastrointestinal disorders

Outcome: 10 Diarrhoea



(Continued ...)

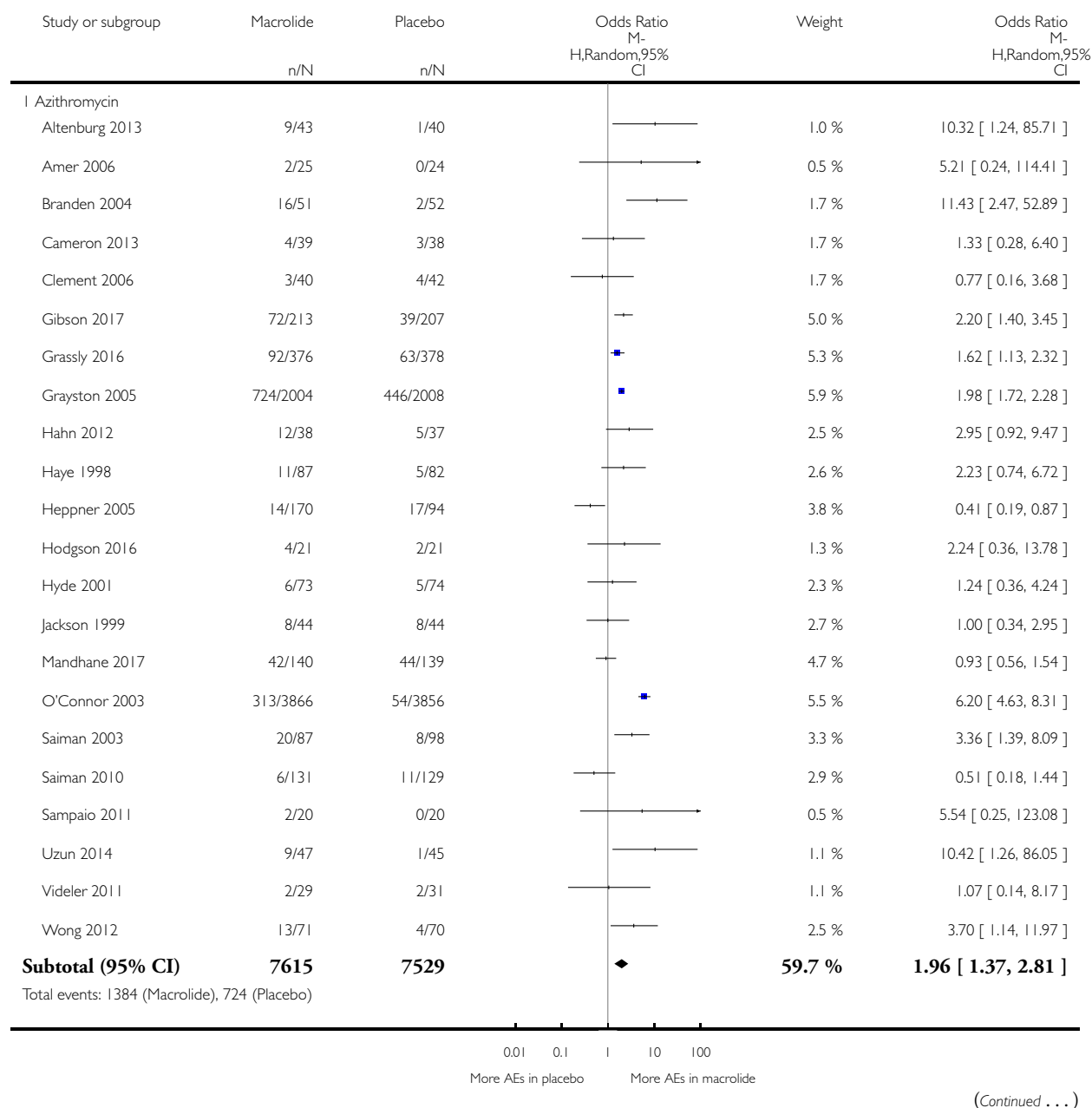


Analysis 3.11. Comparison 3 Gastrointestinal disorders, Outcome 11 Diarrhoea - subgroup analysis by macrolide.

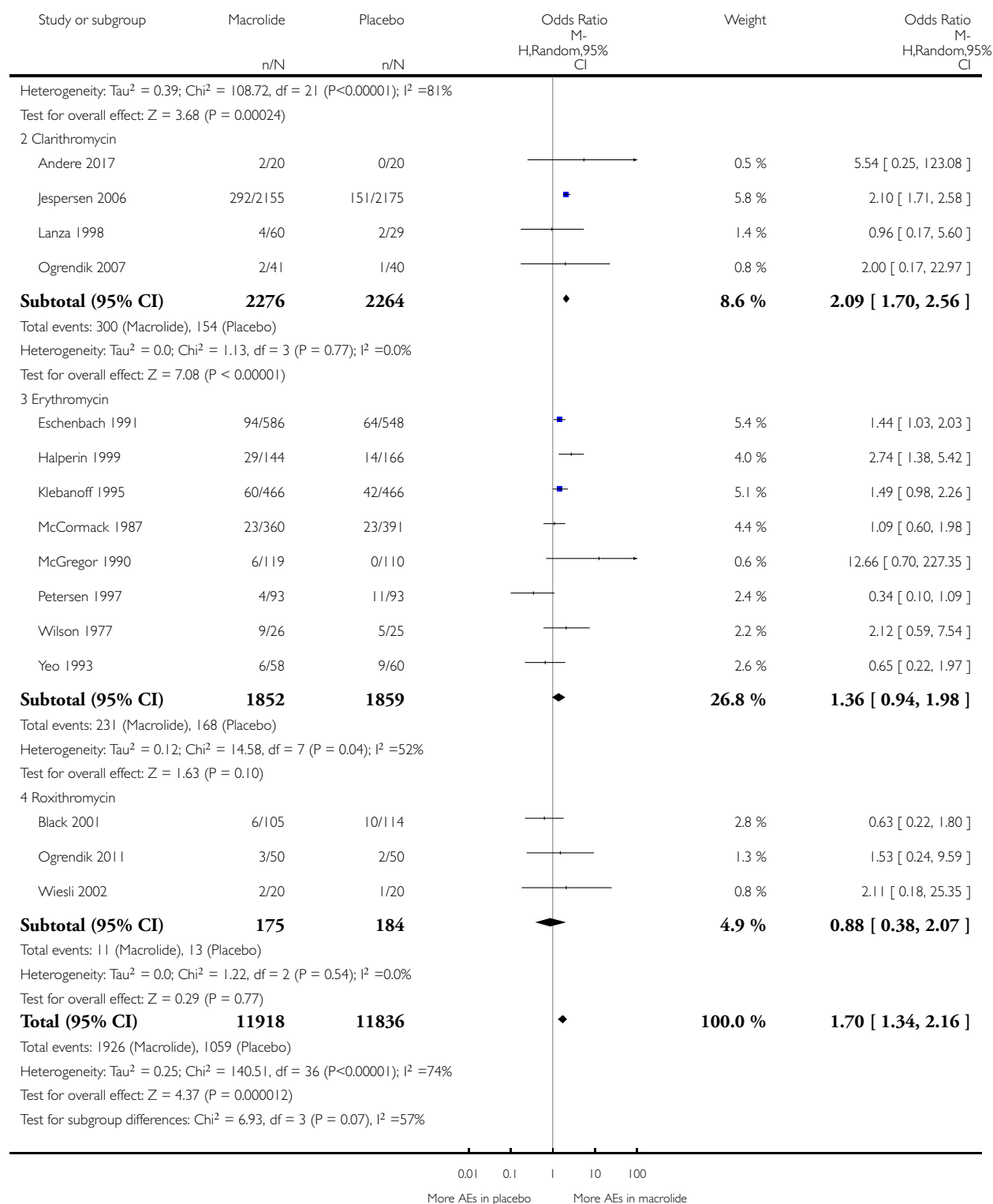
Review: Adverse events in people taking macrolide antibiotics versus placebo for any indication

Comparison: 3 Gastrointestinal disorders

Outcome: 11 Diarrhoea - subgroup analysis by macrolide



(... Continued)

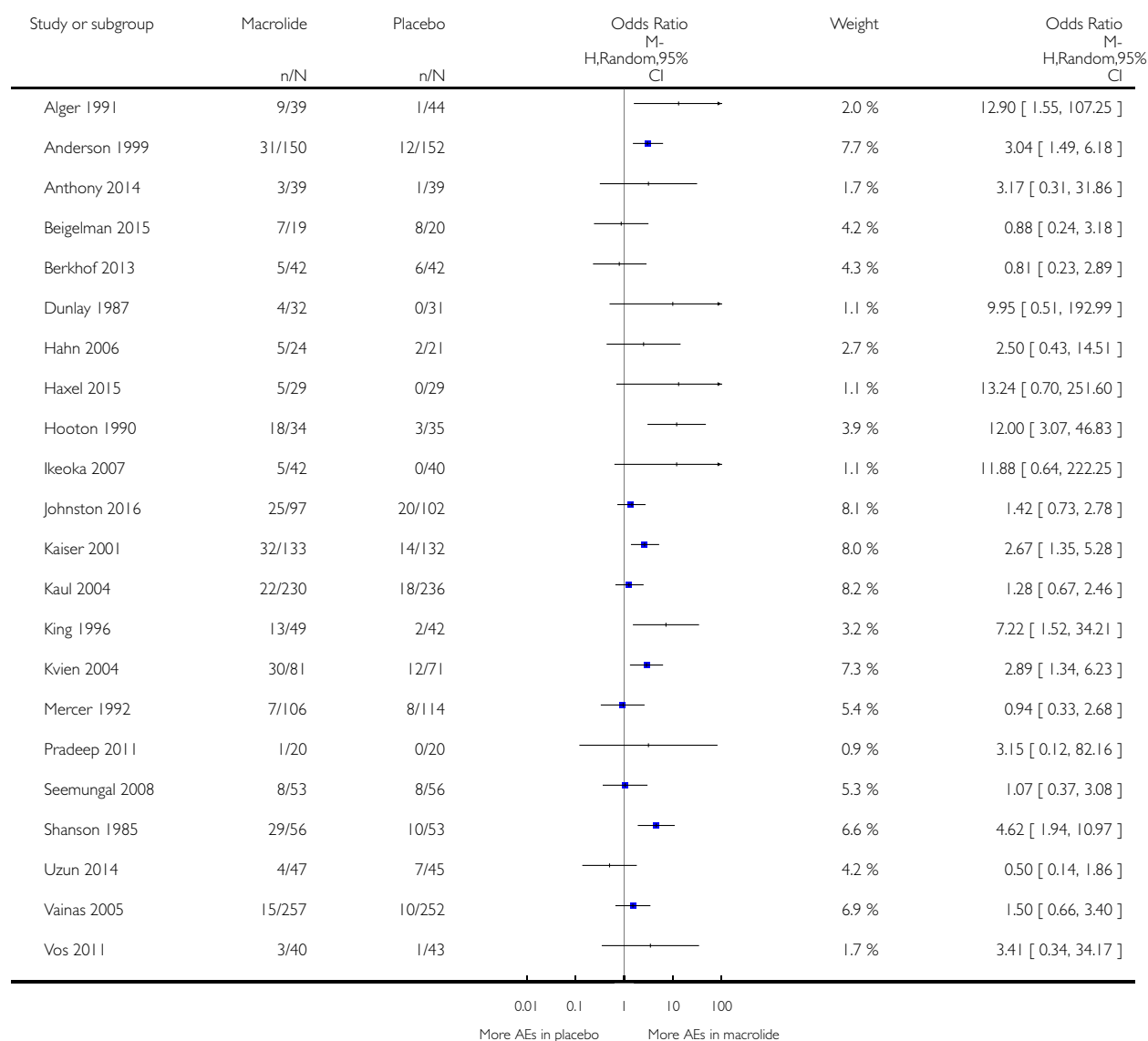


Analysis 3.12. Comparison 3 Gastrointestinal disorders, Outcome 12 Gastrointestinal disorders not otherwise specified.

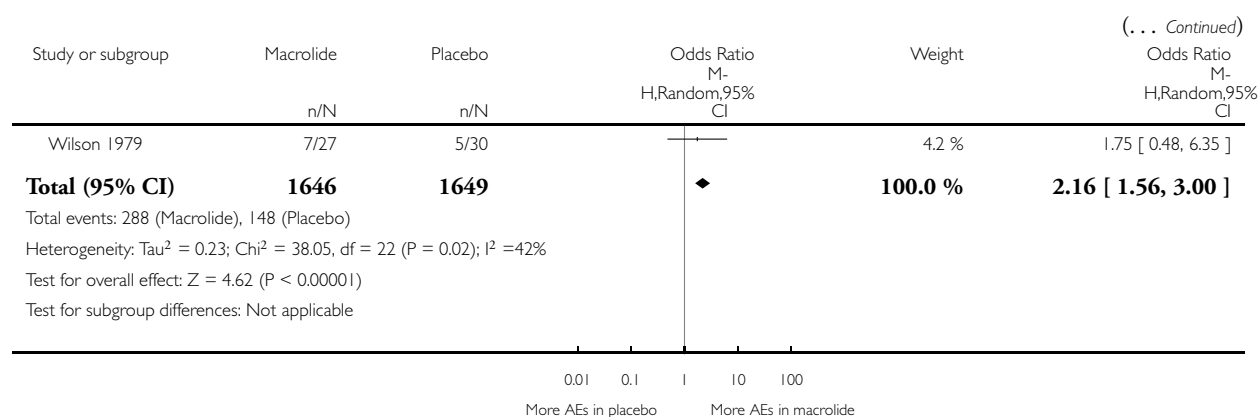
Review: Adverse events in people taking macrolide antibiotics versus placebo for any indication

Comparison: 3 Gastrointestinal disorders

Outcome: 12 Gastrointestinal disorders not otherwise specified



(Continued ...)

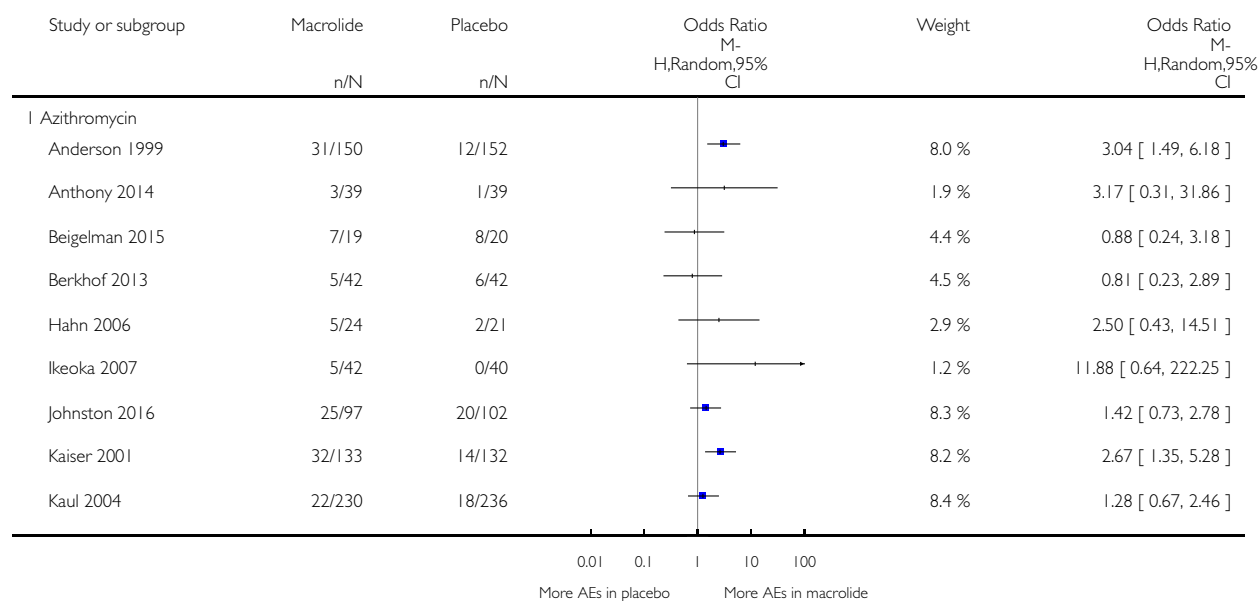


Analysis 3.13. Comparison 3 Gastrointestinal disorders, Outcome 13 Gastrointestinal disorders not otherwise specified - subgroup analysis by macrolide.

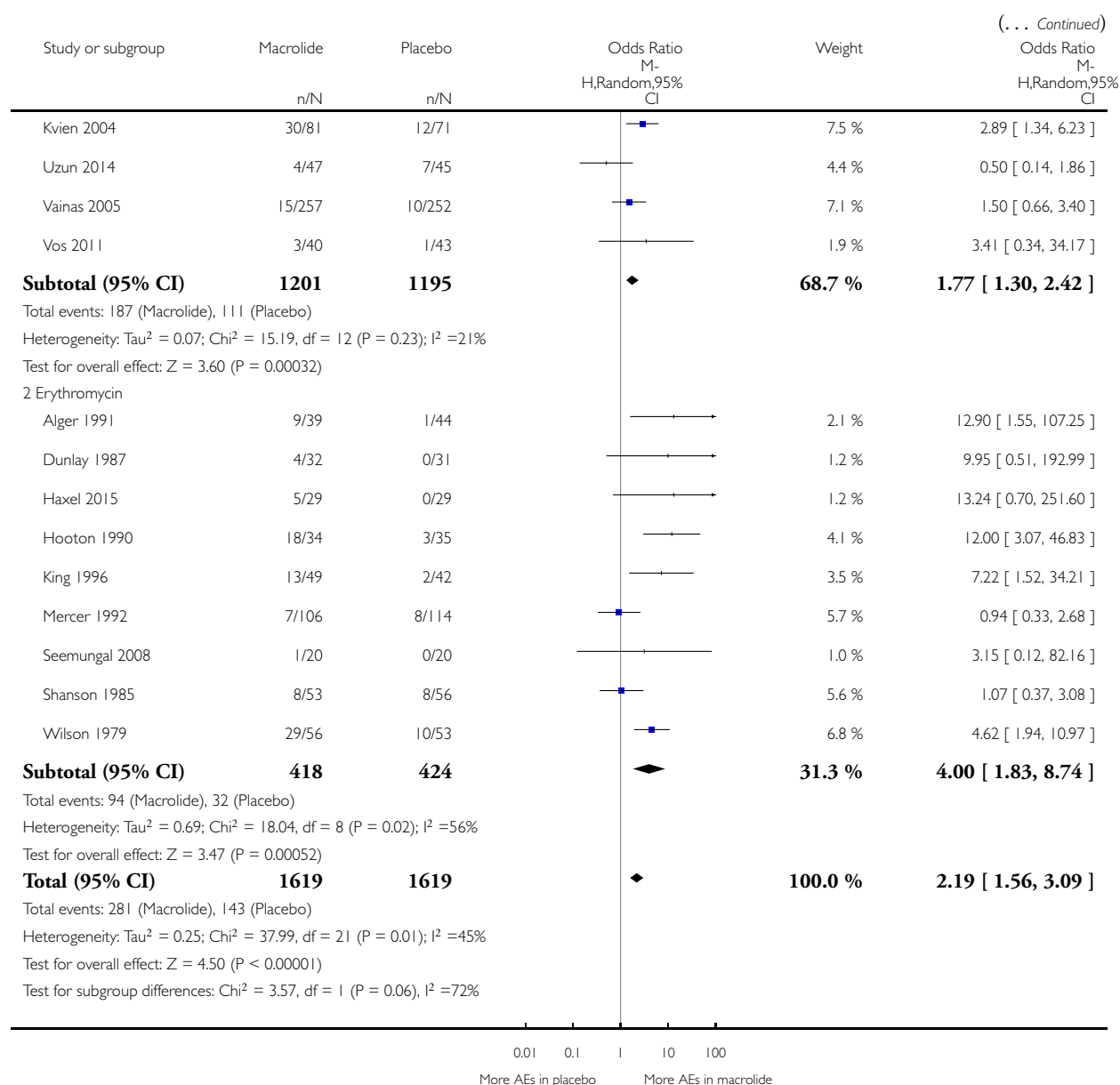
Review: Adverse events in people taking macrolide antibiotics versus placebo for any indication

Comparison: 3 Gastrointestinal disorders

Outcome: 13 Gastrointestinal disorders not otherwise specified - subgroup analysis by macrolide



(Continued . . .)

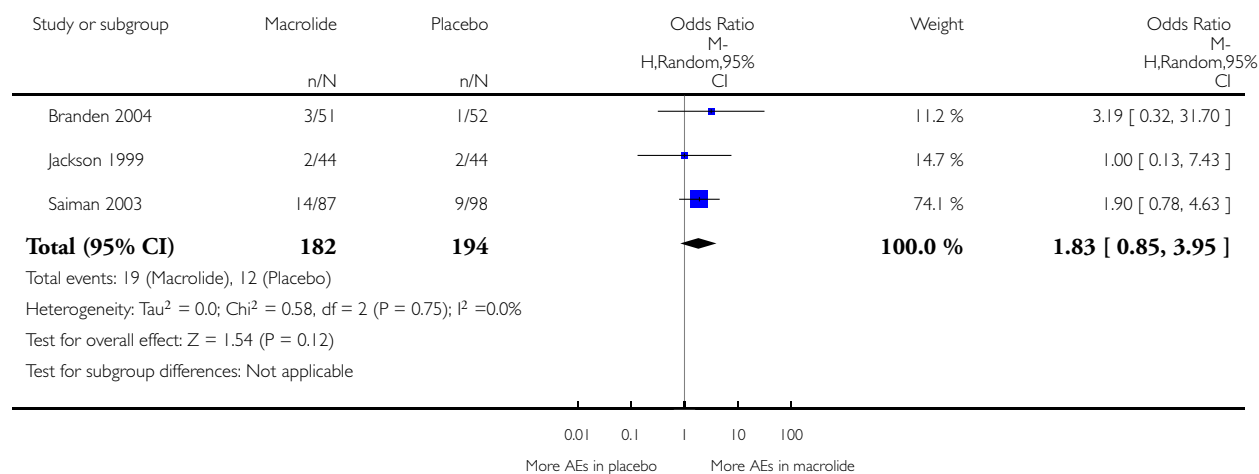


Analysis 4.1. Comparison 4 Nervous system disorders, Outcome 1 Dizziness.

Review: Adverse events in people taking macrolide antibiotics versus placebo for any indication

Comparison: 4 Nervous system disorders

Outcome: 1 Dizziness

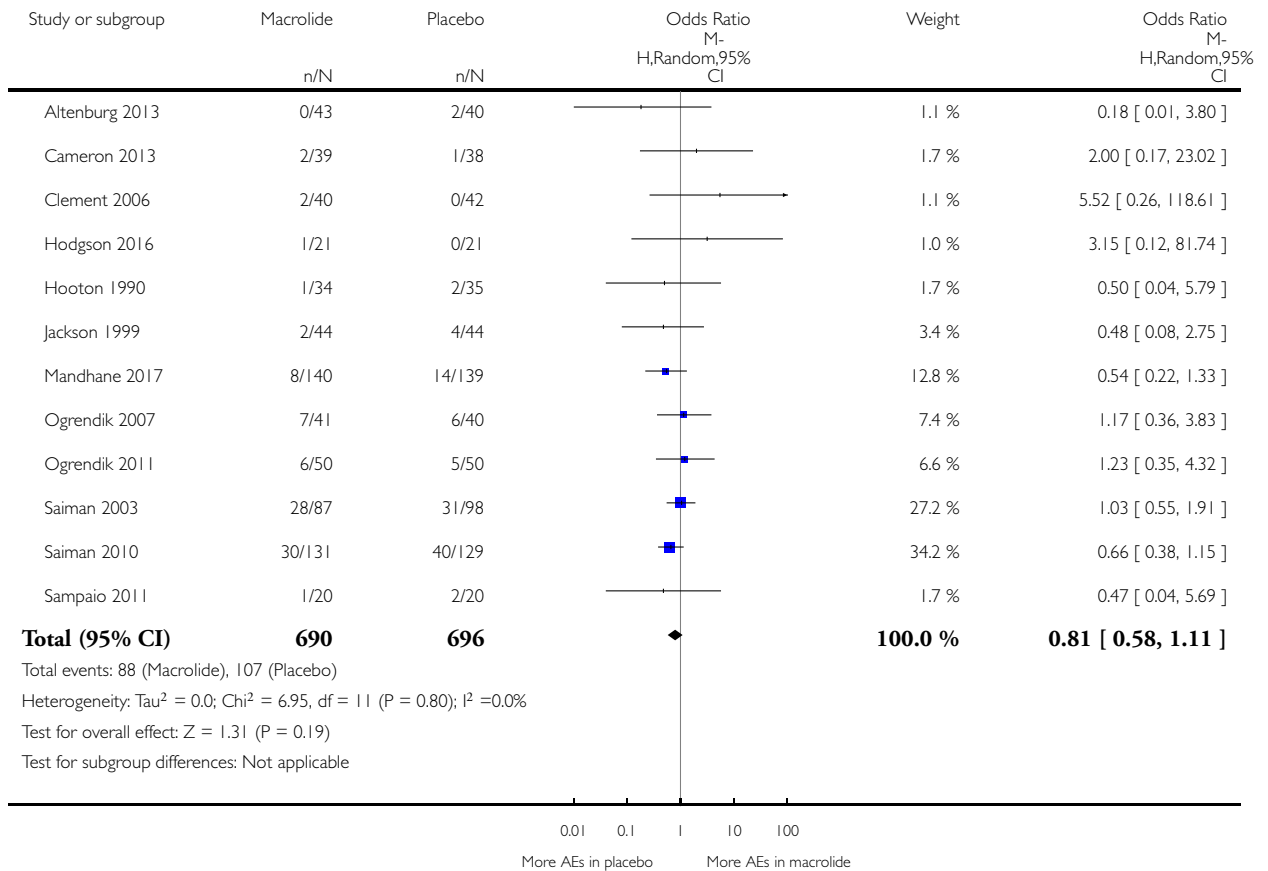


Analysis 4.2. Comparison 4 Nervous system disorders, Outcome 2 Headache.

Review: Adverse events in people taking macrolide antibiotics versus placebo for any indication

Comparison: 4 Nervous system disorders

Outcome: 2 Headache

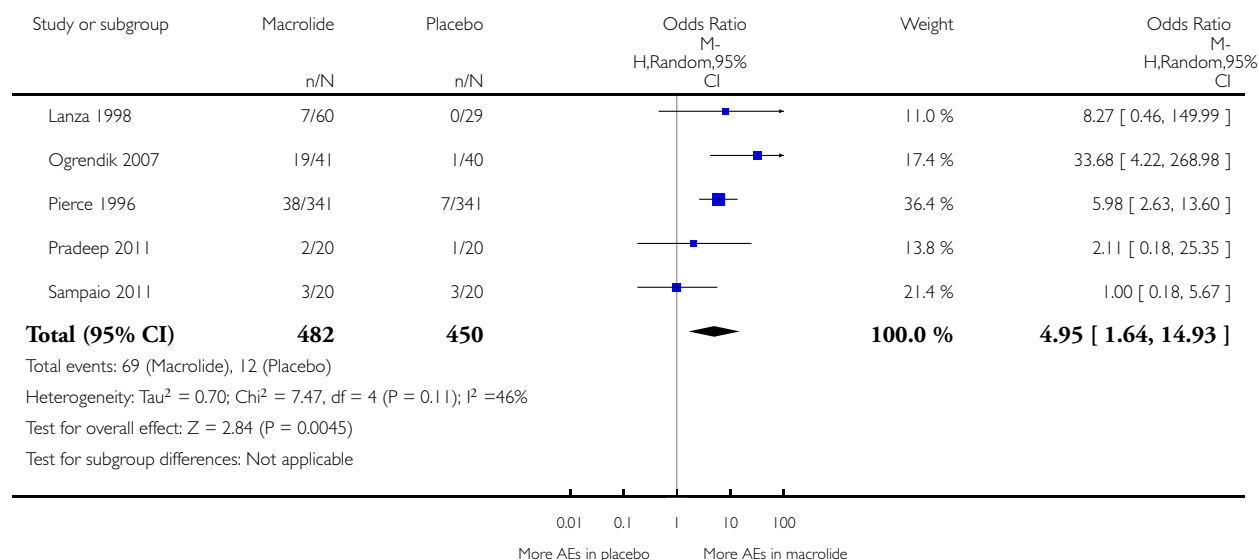


Analysis 4.3. Comparison 4 Nervous system disorders, Outcome 3 Taste disturbance.

Review: Adverse events in people taking macrolide antibiotics versus placebo for any indication

Comparison: 4 Nervous system disorders

Outcome: 3 Taste disturbance

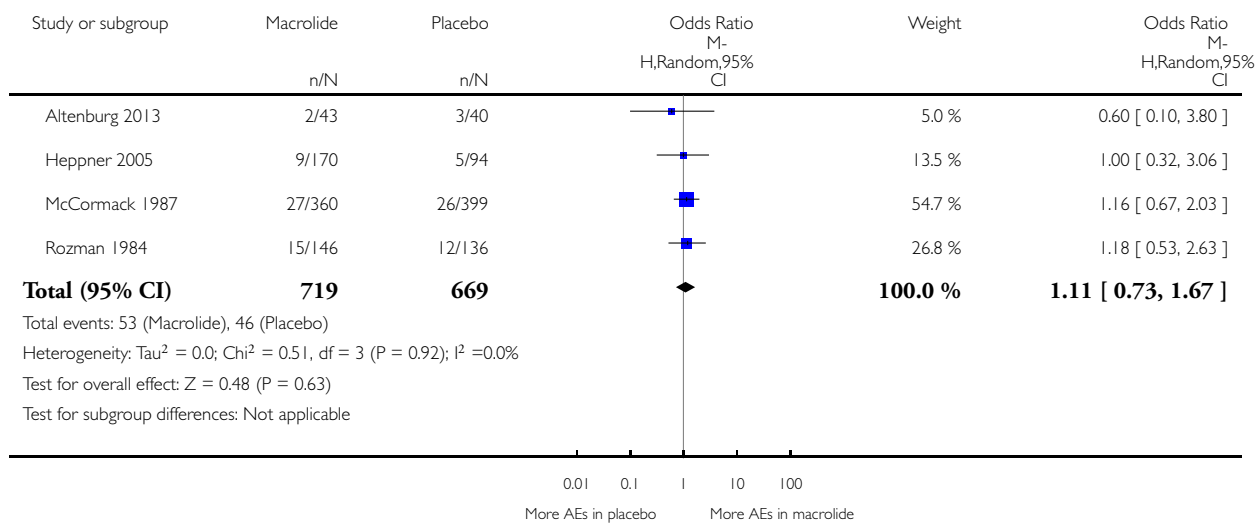


Analysis 5.1. Comparison 5 Skin and subcutaneous tissue disorders, Outcome 1 Itching.

Review: Adverse events in people taking macrolide antibiotics versus placebo for any indication

Comparison: 5 Skin and subcutaneous tissue disorders

Outcome: 1 Itching

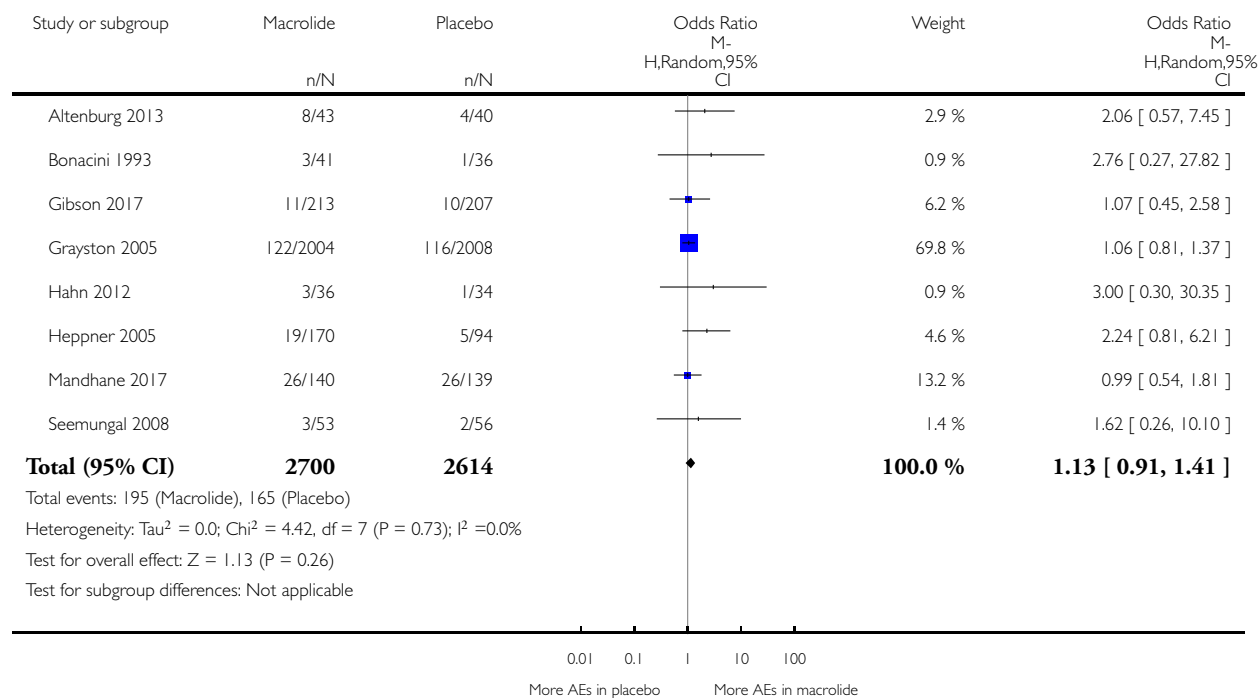


Analysis 5.2. Comparison 5 Skin and subcutaneous tissue disorders, Outcome 2 Rash.

Review: Adverse events in people taking macrolide antibiotics versus placebo for any indication

Comparison: 5 Skin and subcutaneous tissue disorders

Outcome: 2 Rash

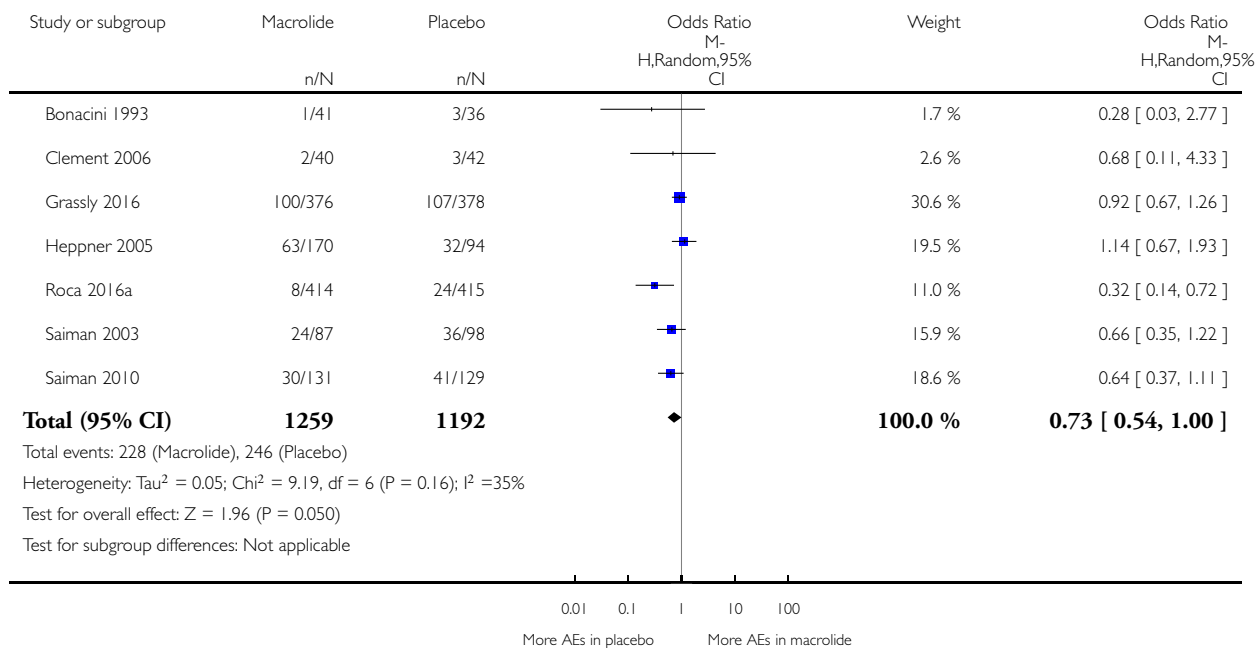


Analysis 6.1. Comparison 6 General disorders and administration site conditions, Outcome 1 Fever.

Review: Adverse events in people taking macrolide antibiotics versus placebo for any indication

Comparison: 6 General disorders and administration site conditions

Outcome: 1 Fever

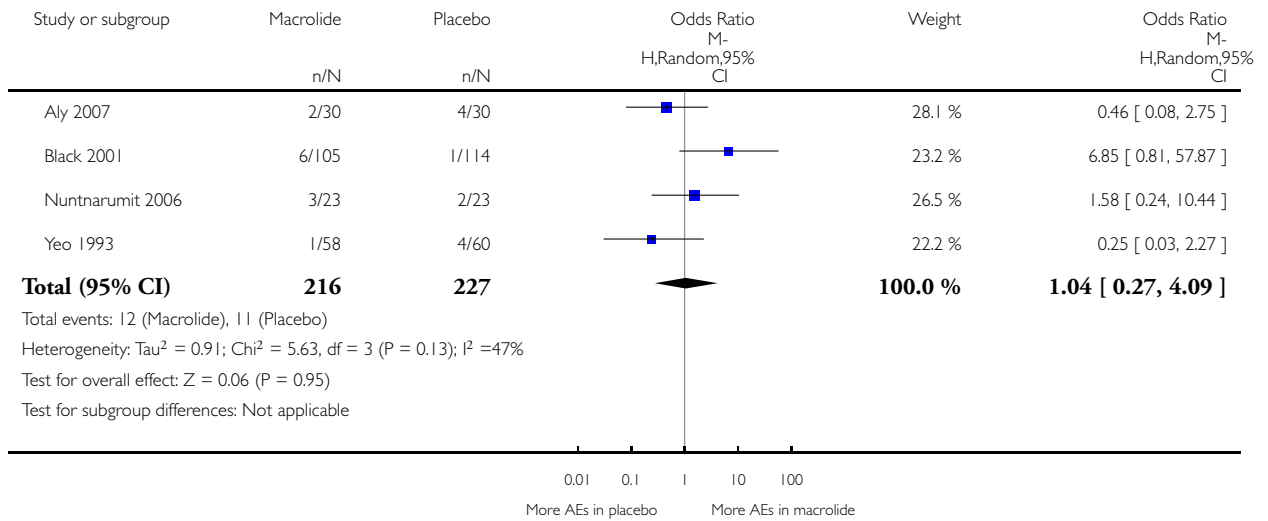


Analysis 7.1. Comparison 7 Hepatobiliary disorders, Outcome 1 Hepatobiliary disorders.

Review: Adverse events in people taking macrolide antibiotics versus placebo for any indication

Comparison: 7 Hepatobiliary disorders

Outcome: 1 Hepatobiliary disorders

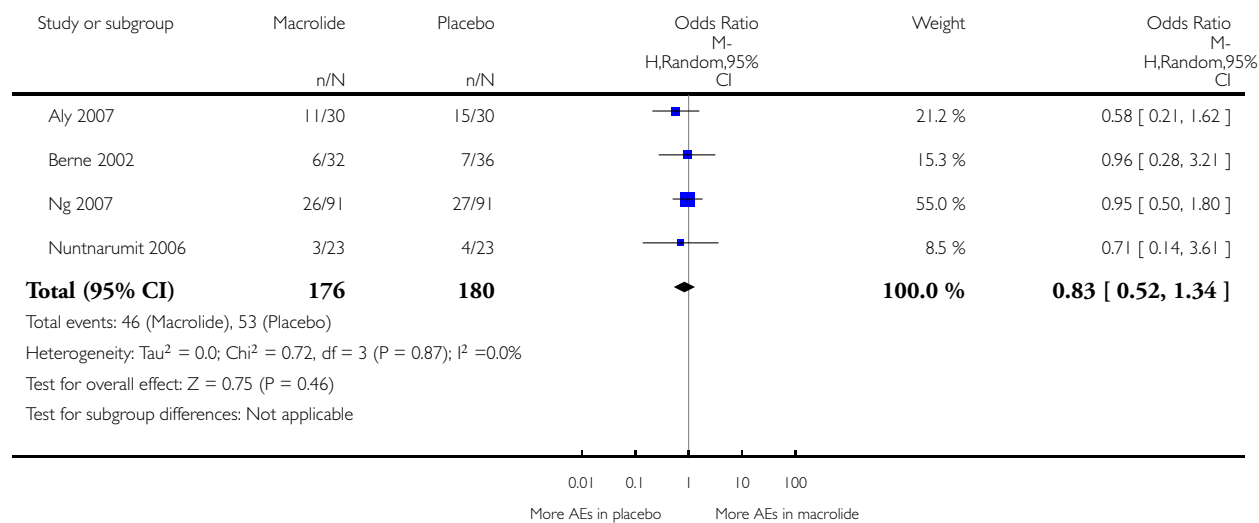


Analysis 8.1. Comparison 8 Infections and infestations, Outcome 1 Blood infection.

Review: Adverse events in people taking macrolide antibiotics versus placebo for any indication

Comparison: 8 Infections and infestations

Outcome: 1 Blood infection

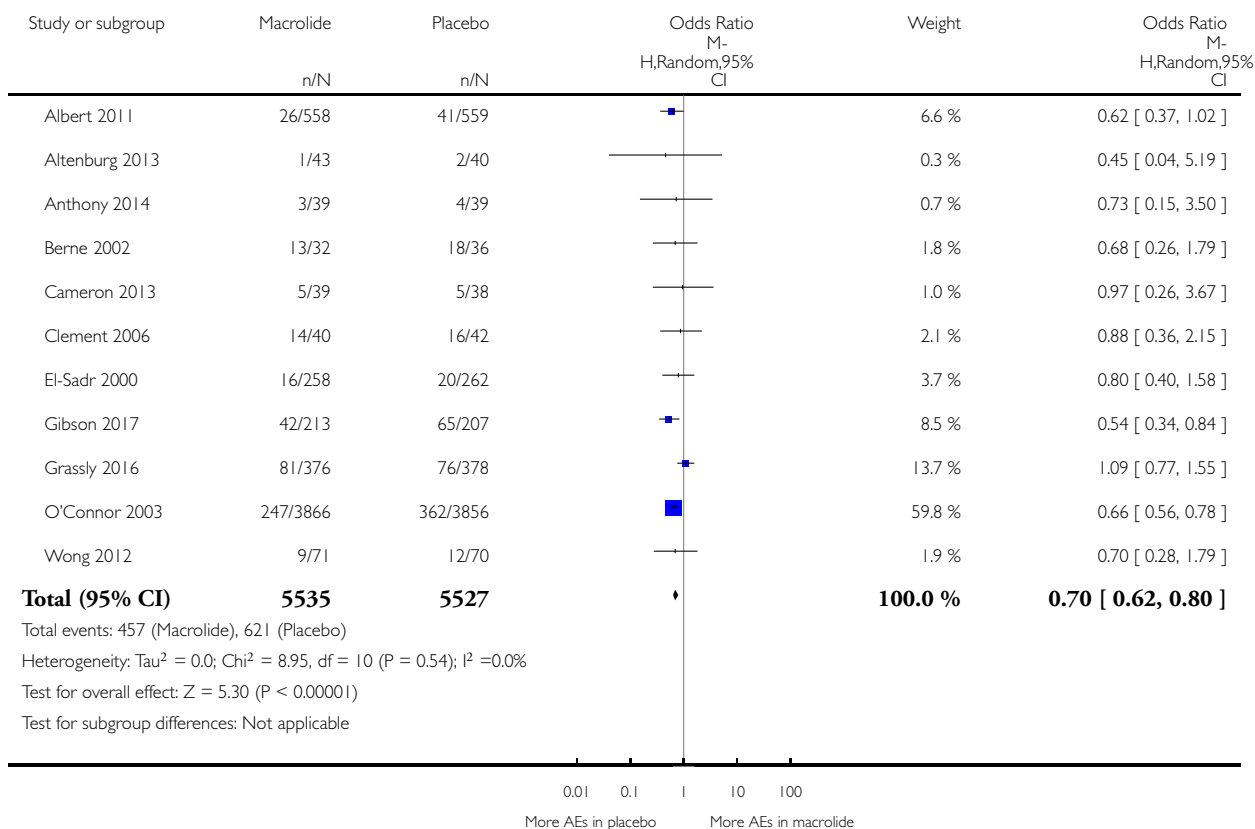


Analysis 8.2. Comparison 8 Infections and infestations, Outcome 2 Respiratory tract infections.

Review: Adverse events in people taking macrolide antibiotics versus placebo for any indication

Comparison: 8 Infections and infestations

Outcome: 2 Respiratory tract infections

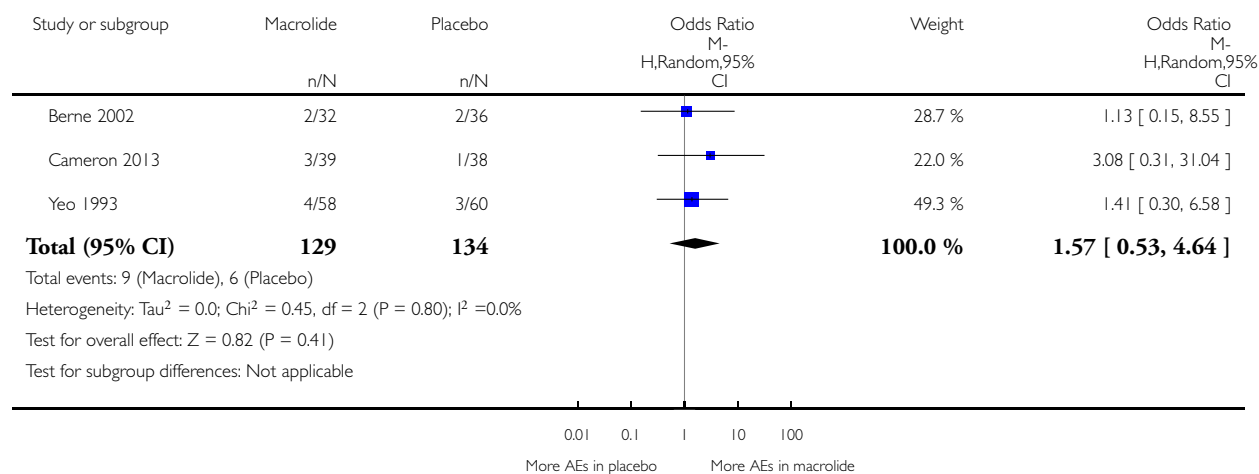


Analysis 8.3. Comparison 8 Infections and infestations, Outcome 3 Skin and soft tissue infections.

Review: Adverse events in people taking macrolide antibiotics versus placebo for any indication

Comparison: 8 Infections and infestations

Outcome: 3 Skin and soft tissue infections

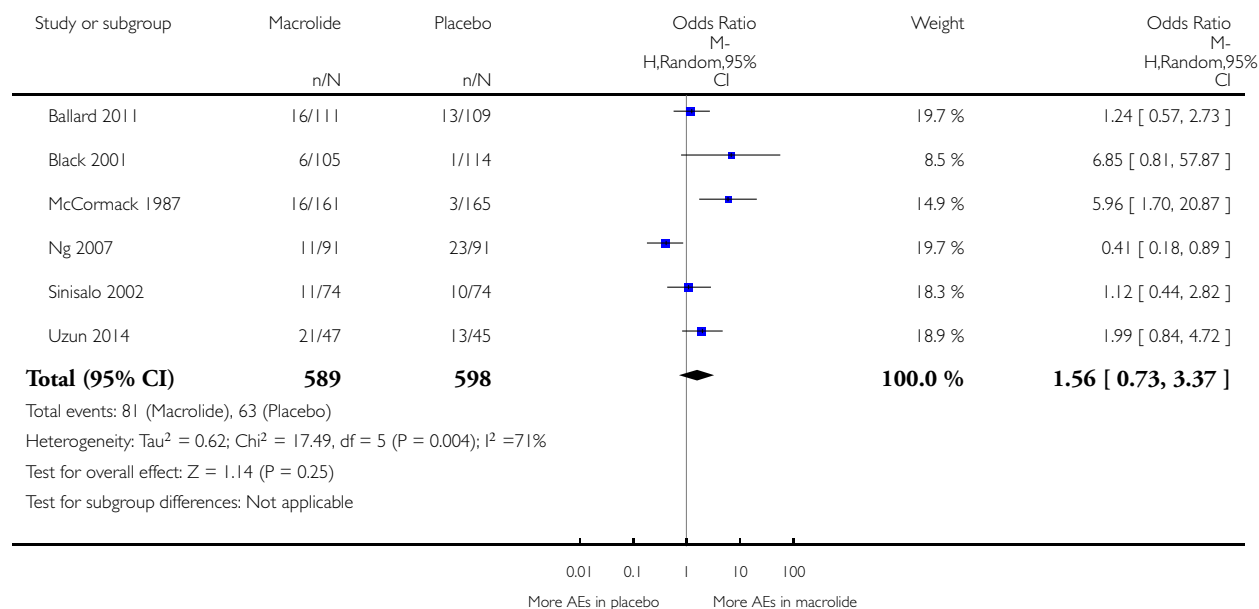


Analysis 9.1. Comparison 9 Investigations, Outcome 1 Change in liver enzymes.

Review: Adverse events in people taking macrolide antibiotics versus placebo for any indication

Comparison: 9 Investigations

Outcome: 1 Change in liver enzymes

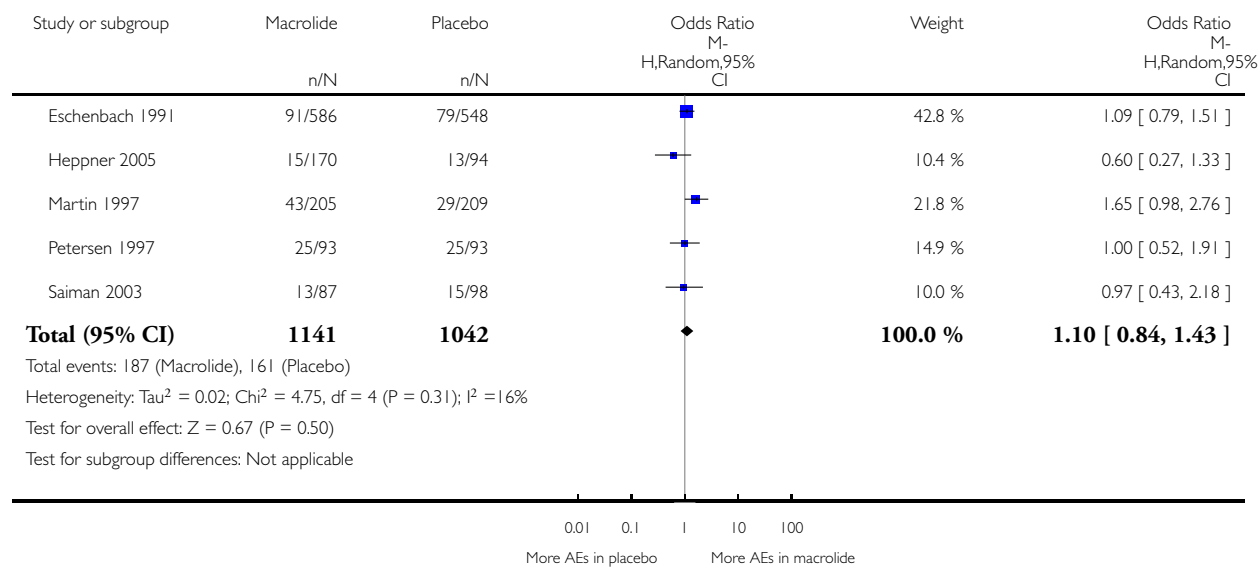


Analysis 10.1. Comparison 10 Metabolism and nutrition disorders, Outcome 1 Appetite lost.

Review: Adverse events in people taking macrolide antibiotics versus placebo for any indication

Comparison: 10 Metabolism and nutrition disorders

Outcome: 1 Appetite lost

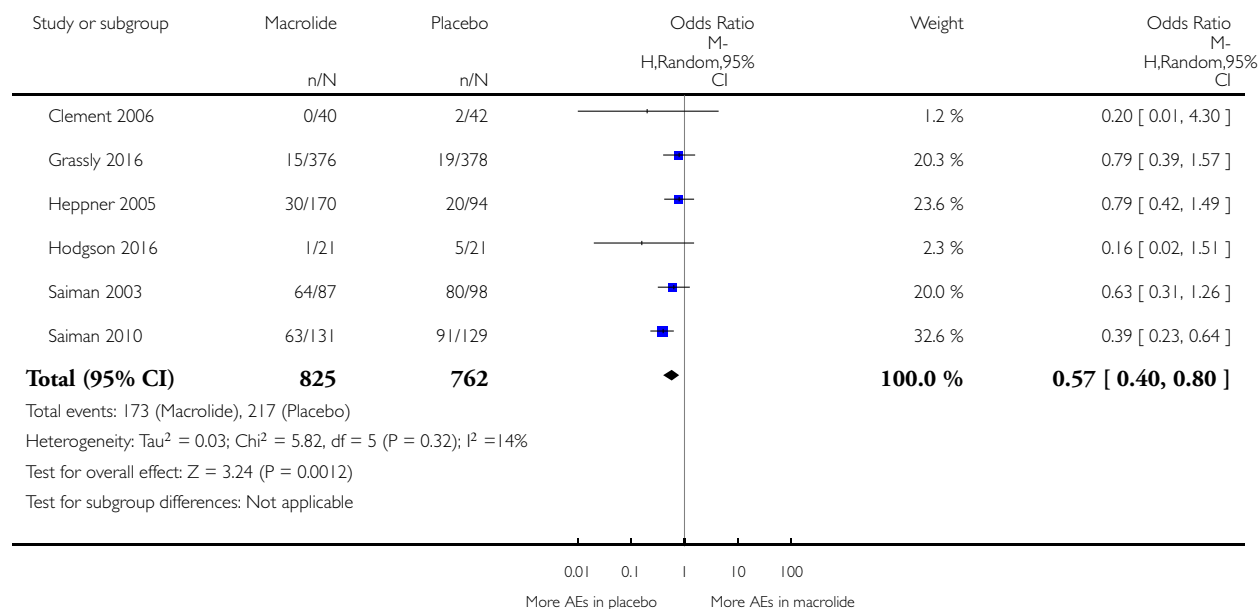


Analysis 11.1. Comparison 11 Respiratory, thoracic, and mediastinal disorders, Outcome 1 Cough.

Review: Adverse events in people taking macrolide antibiotics versus placebo for any indication

Comparison: 11 Respiratory, thoracic, and mediastinal disorders

Outcome: 1 Cough

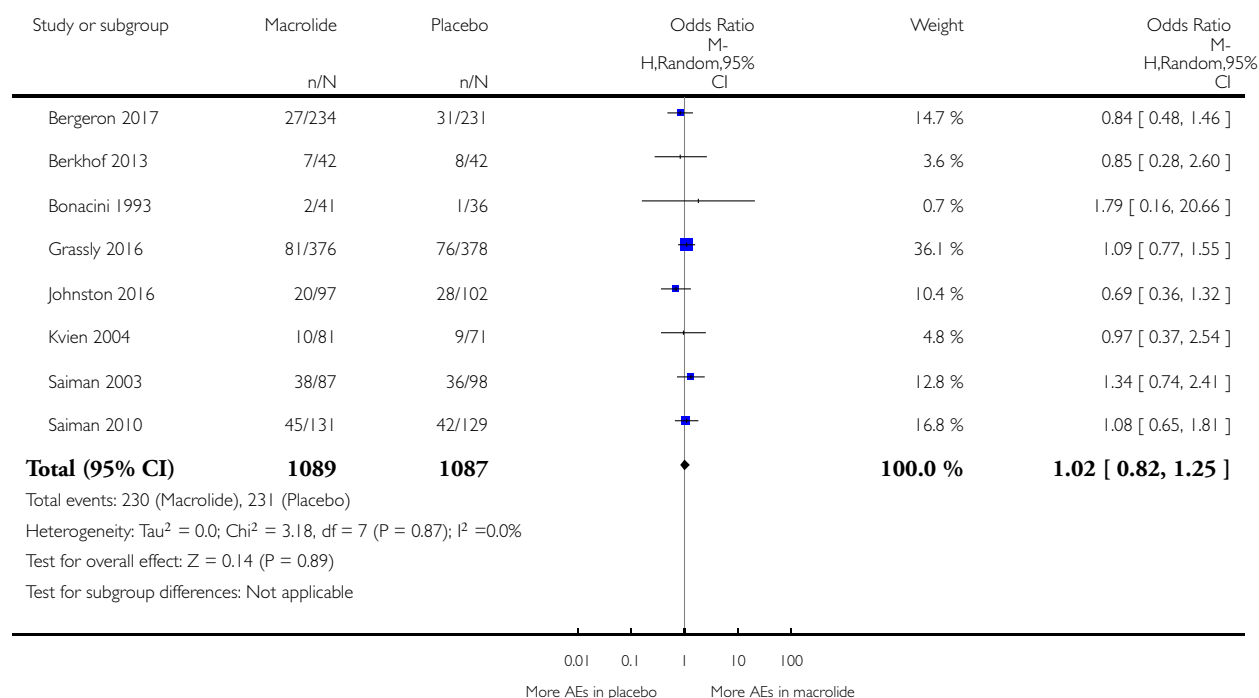


Analysis 11.2. Comparison 11 Respiratory, thoracic, and mediastinal disorders, Outcome 2 Respiratory symptoms not otherwise specified.

Review: Adverse events in people taking macrolide antibiotics versus placebo for any indication

Comparison: 11 Respiratory, thoracic, and mediastinal disorders

Outcome: 2 Respiratory symptoms not otherwise specified

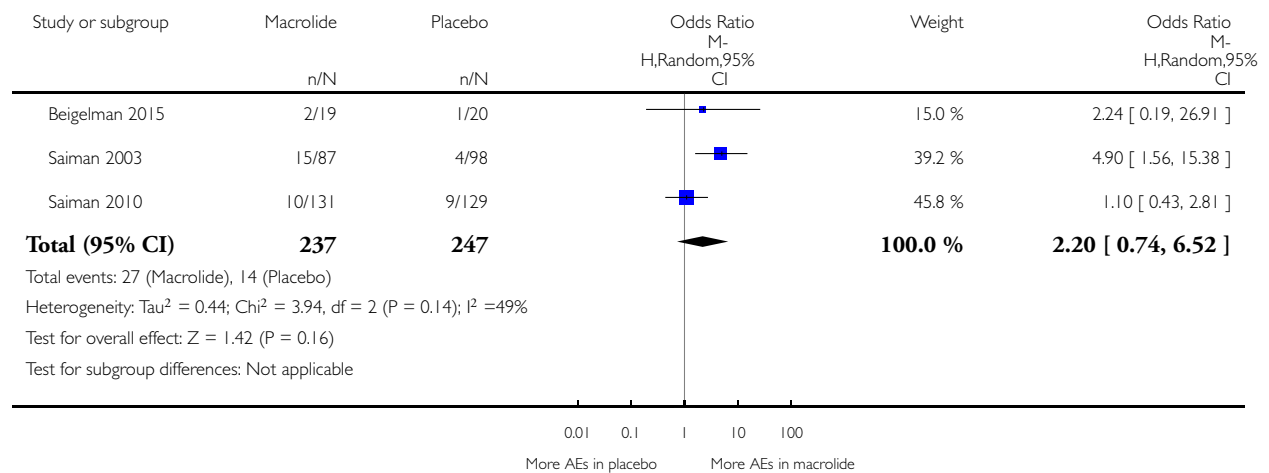


Analysis 11.3. Comparison 11 Respiratory, thoracic, and mediastinal disorders, Outcome 3 Wheezing.

Review: Adverse events in people taking macrolide antibiotics versus placebo for any indication

Comparison: 11 Respiratory, thoracic, and mediastinal disorders

Outcome: 3 Wheezing

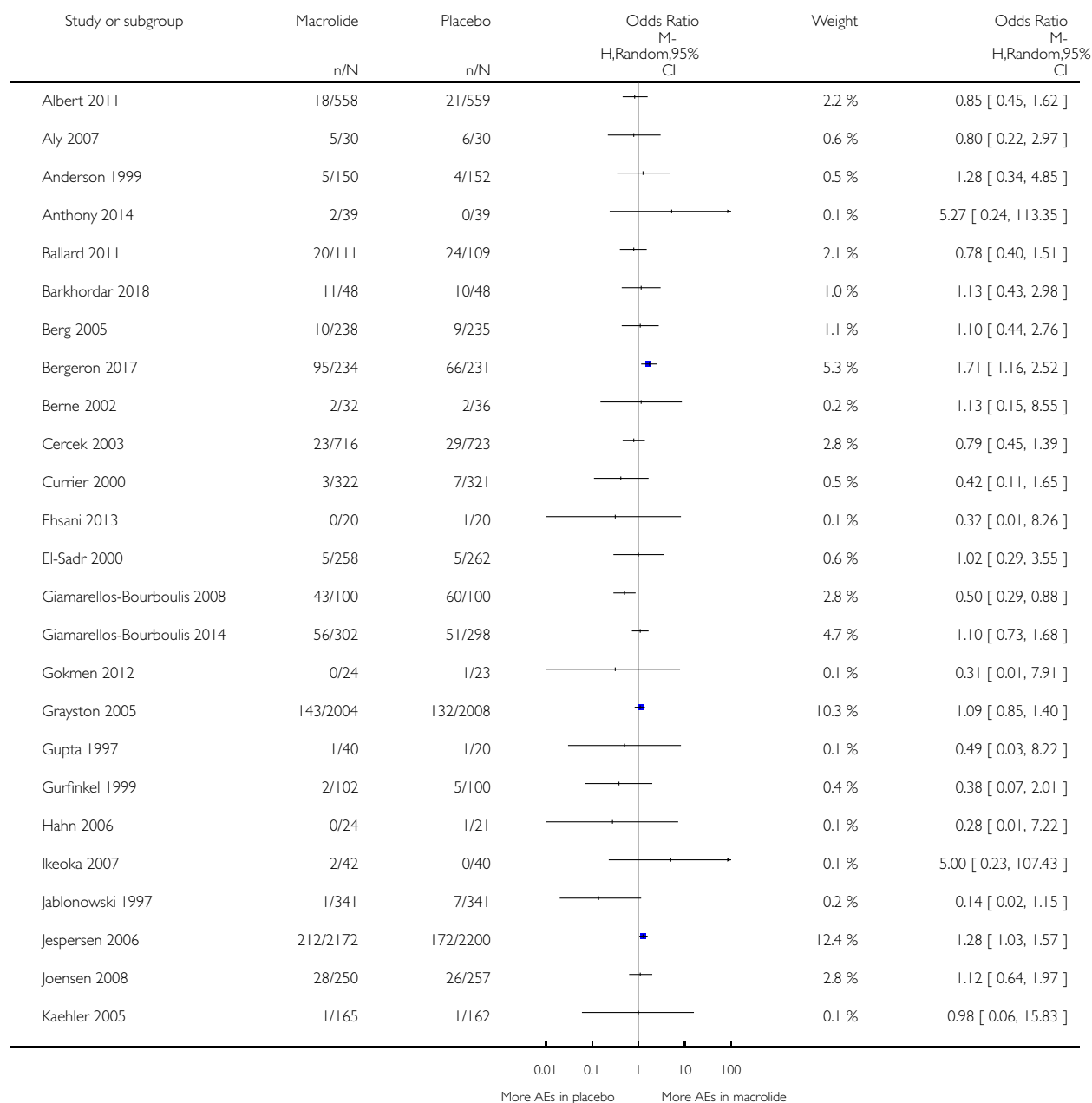


Analysis 12.1. Comparison 12 Deaths, Outcome 1 Deaths - overall.

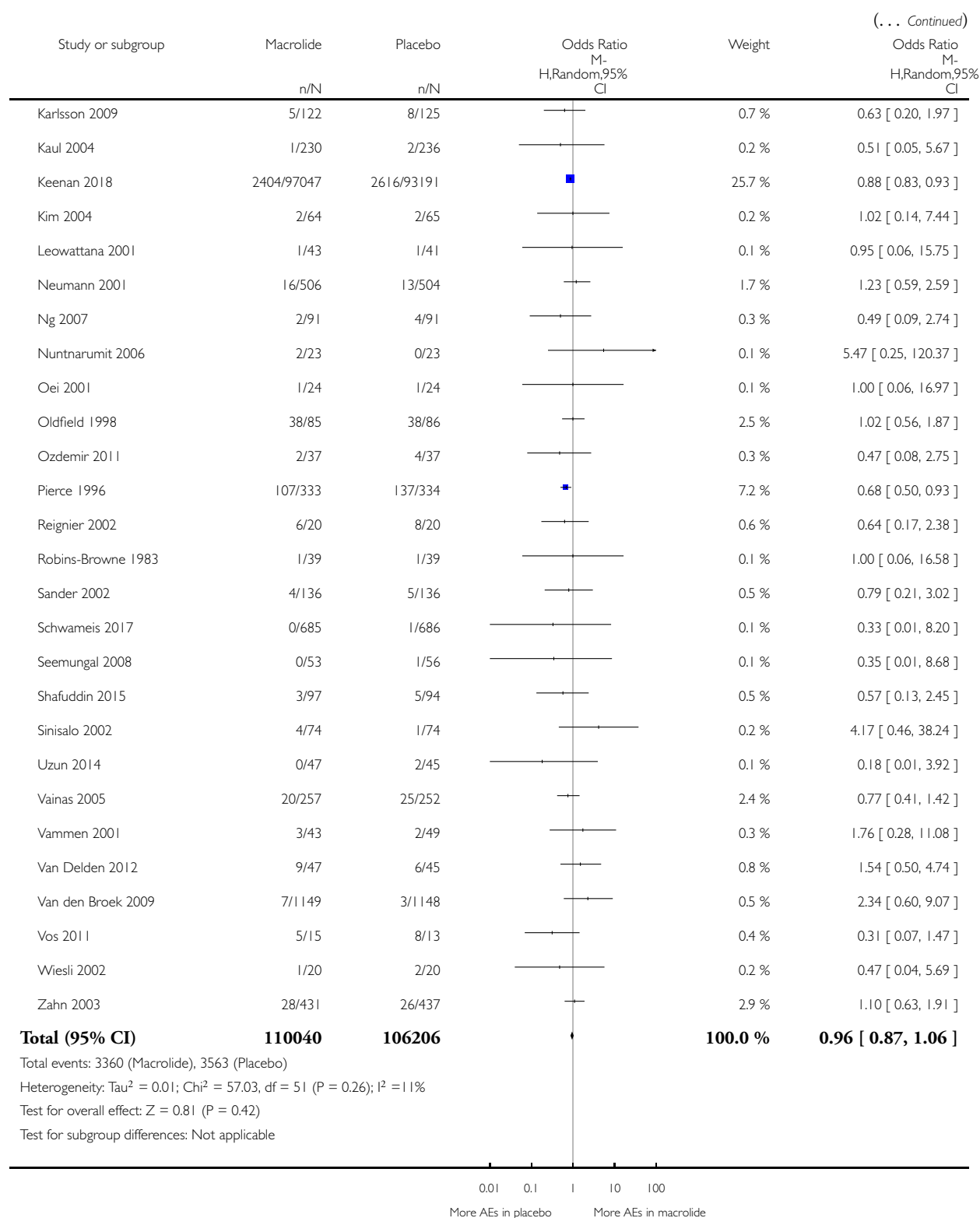
Review: Adverse events in people taking macrolide antibiotics versus placebo for any indication

Comparison: 12 Deaths

Outcome: 1 Deaths - overall



(Continued ...)

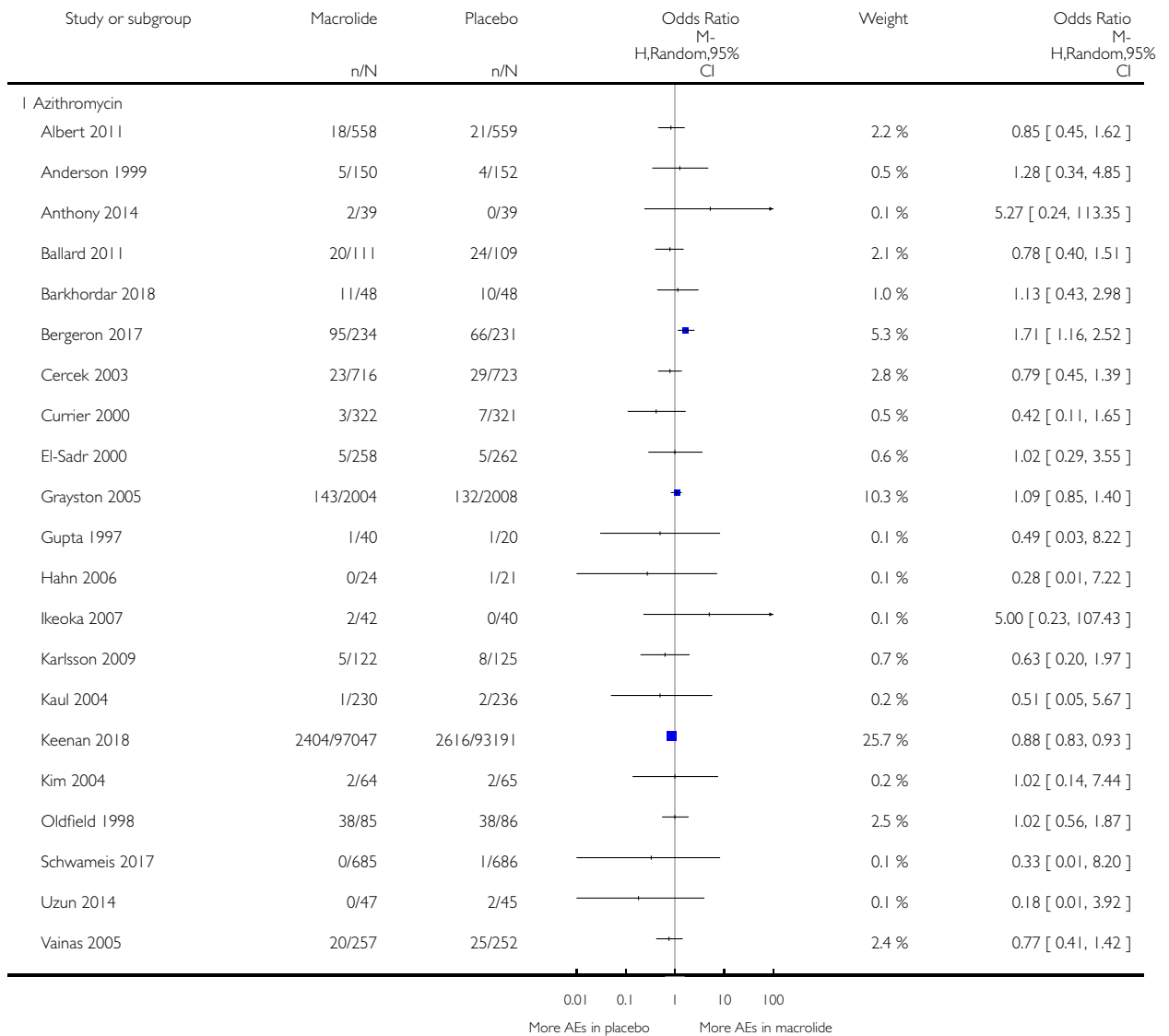


Analysis 12.2. Comparison 12 Deaths, Outcome 2 Deaths - subgroup analysis by type of macrolide.

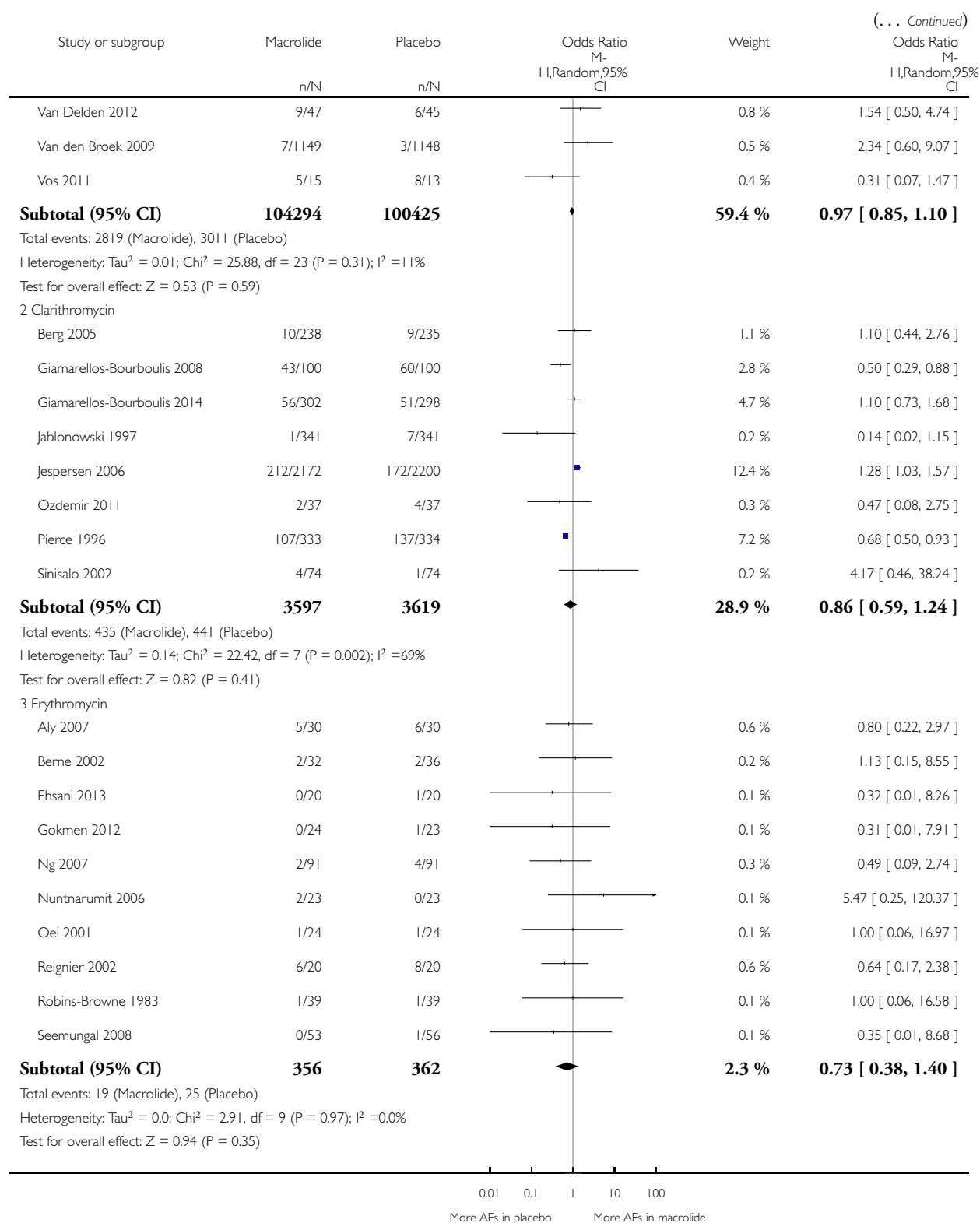
Review: Adverse events in people taking macrolide antibiotics versus placebo for any indication

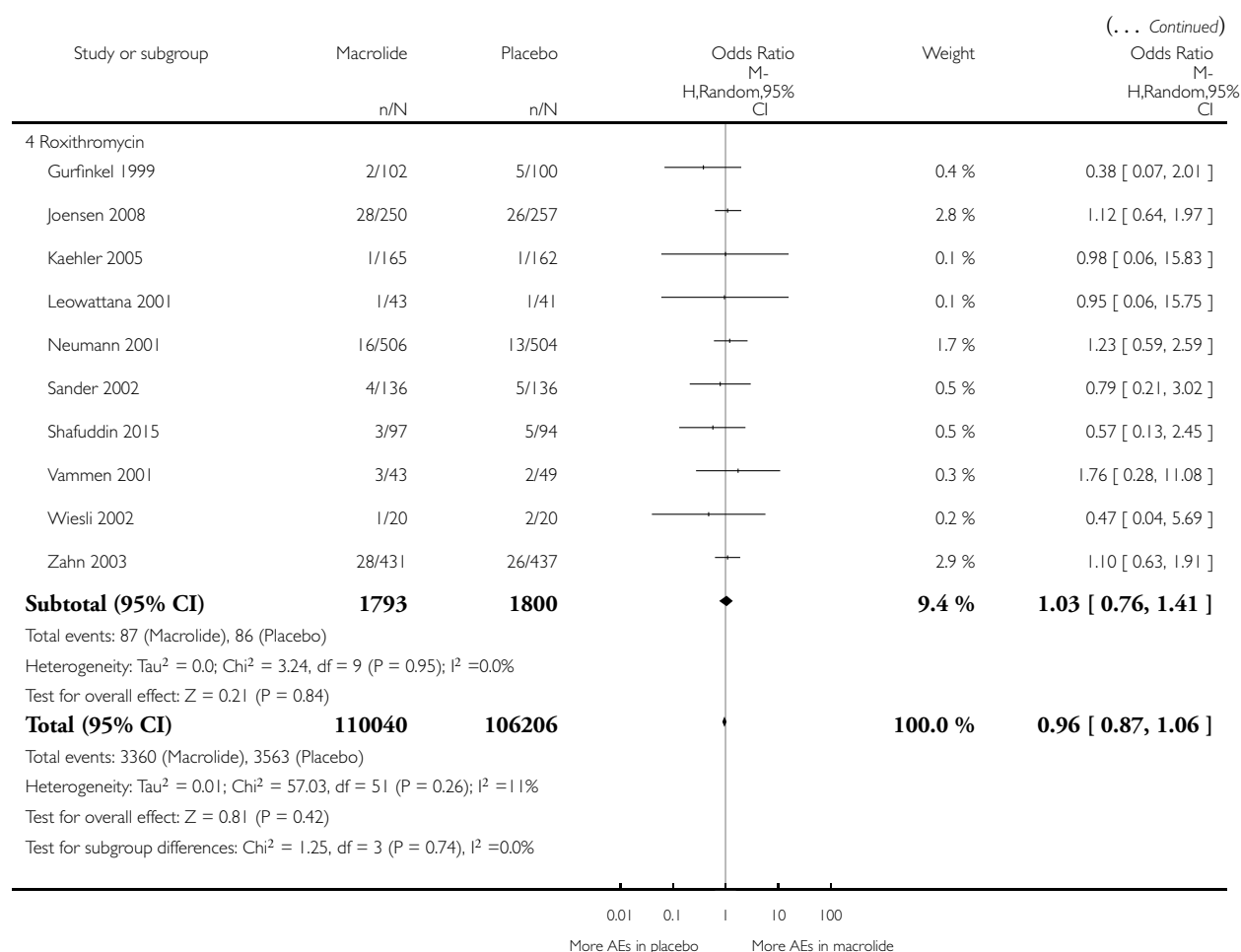
Comparison: 12 Deaths

Outcome: 2 Deaths - subgroup analysis by type of macrolide



(Continued ...)



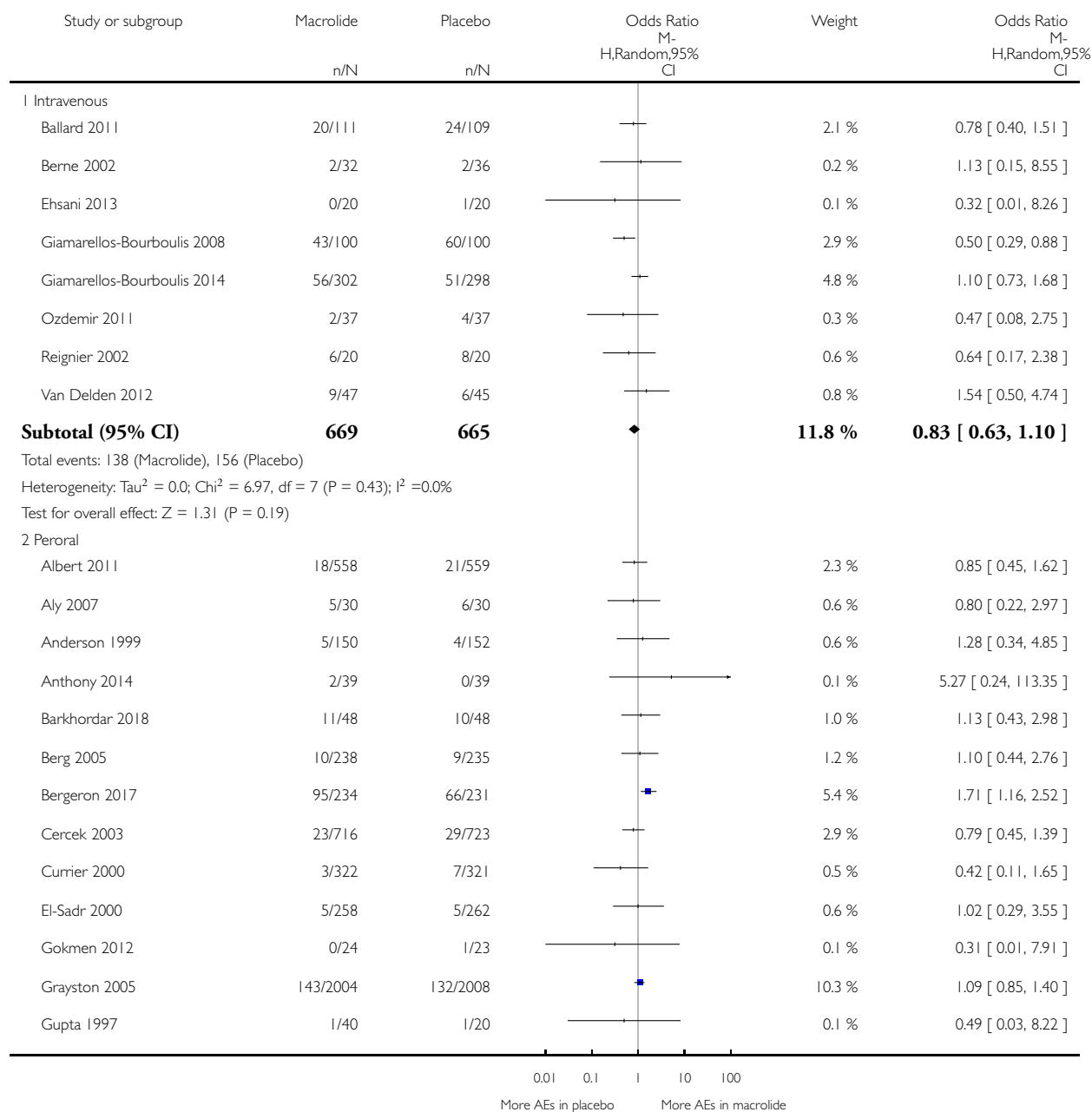


Analysis 12.3. Comparison 12 Deaths, Outcome 3 Deaths - subgroup analysis by route of administration.

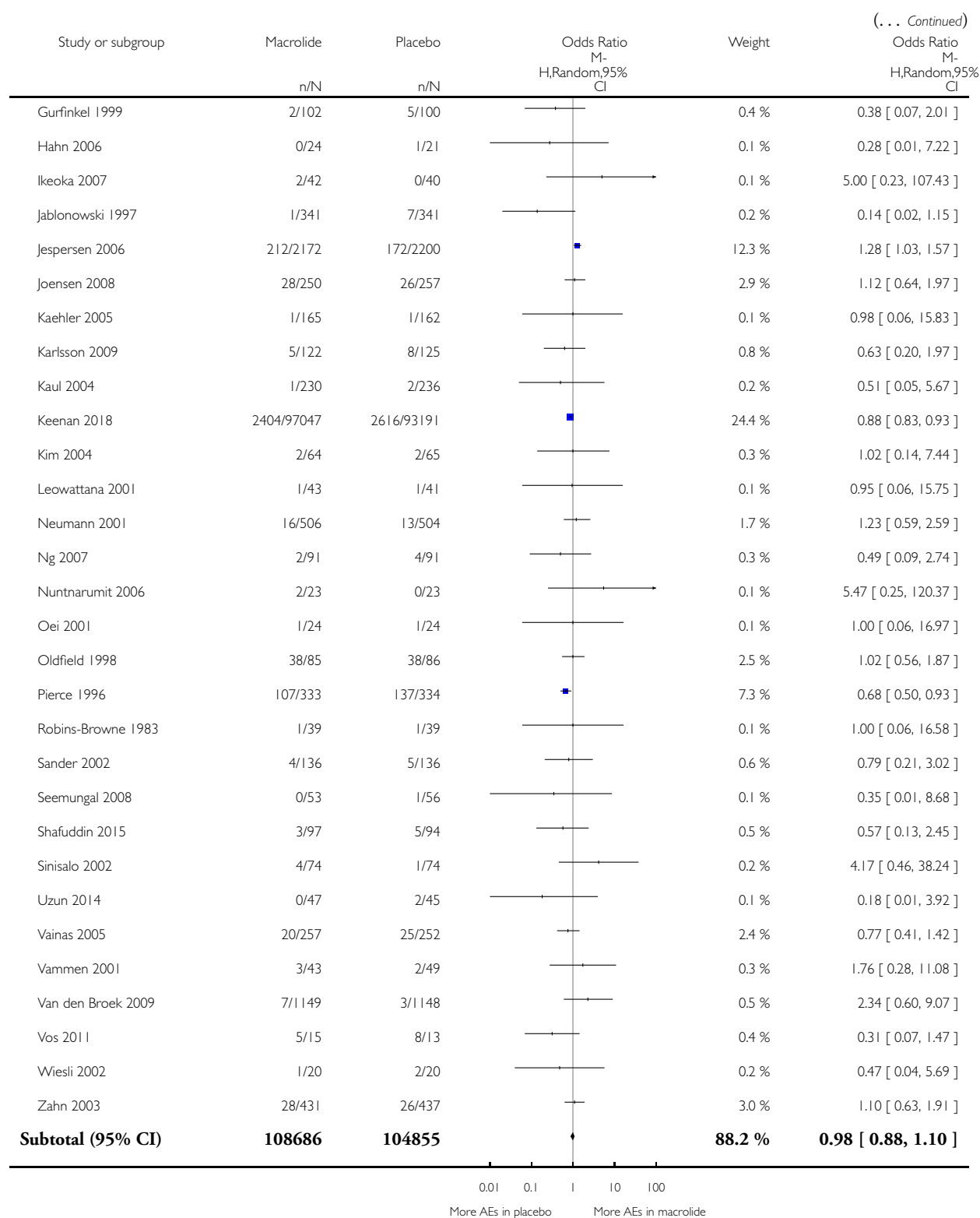
Review: Adverse events in people taking macrolide antibiotics versus placebo for any indication

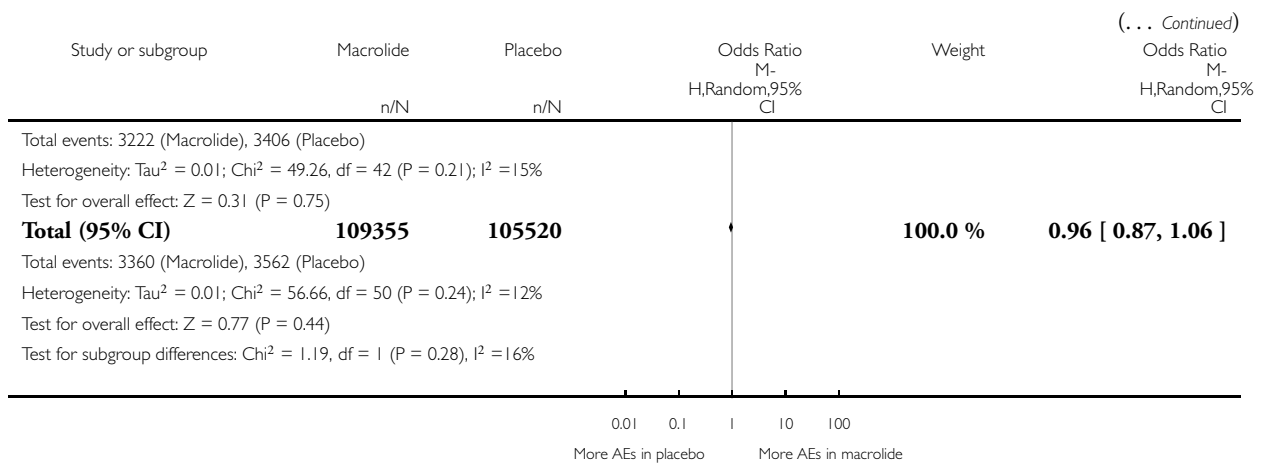
Comparison: 12 Deaths

Outcome: 3 Deaths - subgroup analysis by route of administration



(Continued ...)





ADDITIONAL TABLES

Table 1. Rarely reported adverse events classified according to System Organ Classes

System Organ Class ¹	Adverse event ²	Participants with an event		P value
		Macrolide N (%)	Placebo N (%)	
Blood and lymphatic system disorders	Anaemia (Garcia-Burguillo 1996)	2 (7)	3 (10)	0.640
Gastrointestinal disorders	Dental disorder NOS (Cameron 2013)	0	2 (5)	0.147
	Rectal disorder (Pierce 1996)	27 (8)	10 (3)	0.004
	Dry mouth (Ogrendik 2011)	3 (6)	2 (4)	0.646
	Dyspepsia (Lanza 1998)	0	2 (7)	0.040
	Flatulence (Jespersen 2006)	99 (5)	29 (1)	0.000
	Frequent bowel movement (Frossard 2002)	3 (6)	0	0.071
	Upset stomach (Jespersen 2006)	232 (11)	146 (7)	0.000

Table 1. Rarely reported adverse events classified according to System Organ Classes (Continued)

	Haemorrhoids (Cameron 2013)	0	2 (5)	0.147
	Heartburn (Hodgson 2016)	1 (5)	1 (5)	1.000
	Necrotising enterocolitis (Aly 2007)	3 (10)	4 (13)	0.688
	Necrotising enterocolitis (Nuntnarumit 2006)	1 (4)	3 (13)	0.295
	Pancreatic fistula ³ (Yeo 1993)	5 (9)	10 (17)	0.190
General disorders and administration site conditions	Infusion site pain (Giamarellos-Bourboulis 2014)	26 (9)	1 (0)	0.000
	Swelling (Hahn 2012)	0	2 (5)	0.146
	General disorders (Johnston 2016)	16 (16)	19 (19)	0.693
	Generally unwell (Saiman 2003)	1 (5)	1 (5)	1.000
	Malaise (Cameron 2013)	1 (3)	2 (5)	0.541
	Fatigue (Saiman 2003)	24 (28)	36 (37)	0.185
	Fatigue (Saiman 2010)	9 (7)	13 (10)	0.353
Immune system disorders	Allergic reaction (Hyde 2001)	4 (5)	0	0.041
Infections and infestations	Puerperal pyrexia (Tita 2016)	51 (5)	81 (8)	0.001
	Gastroenteritis (Cameron 2013)	7 (18)	0 (0)	0.006
	Bacterial infection (Haxel 2015)	13 (45)	9 (31)	0.279
	Infection NOS (Roca 2016a)	15 (4)	38 (9)	0.001

Table 1. Rarely reported adverse events classified according to System Organ Classes (Continued)

	Viral infection (Cameron 2013)	0 (0)	2 (5)	0.147
	Chorioamnionitis (Garcia-Burguillo 1996)	3 (10)	1 (3)	0.301
	Endometritis (Garcia-Burguillo 1996)	3 (10)	2 (7)	0.640
	Urinary tract infection (Berne 2002)	4 (13)	8 (22)	0.294
	Vaginal candidiasis (Hahn 2012)	4 (11)	3 (8)	0.719
	Otitis (Cameron 2013)	0 (0)	7 (18)	0.005
Injury, poisoning, and procedural complications	Accident ⁴ (Valery 2013)	2 (4)	2 (5)	0.982
	Drug dosage error (Valery 2013)	3 (7)	1 (2)	0.317
	Fall (Hodgson 2016)	0 (0)	1 (5)	0.312
Investigations	Blood urea nitrogen increased (Uzun 2014)	4 (9)	10 (22)	0.067
	Gastric residuals (Reignier 2002)	7 (35)	11 (55)	0.204
	Decreased lung function (Saiman 2003)	13 (15)	7 (7)	0.088
	Decreased lung function (Saiman 2010)	8 (6)	16 (12)	0.080
	Hearing test abnormal (Ballard 2011)	20 (18)	24 (22)	0.458
	Heart rate irregular (Mandhane 2017)	10 (7)	4 (3)	0.103
	Laboratory test abnormalities ⁵ (Currier 2000)	82 (25)	104 (32)	0.053
Metabolism and nutrition disorders	Hypochloraemia (Uzun 2014)	6 (13)	5 (11)	0.807

Table 1. Rarely reported adverse events classified according to System Organ Classes (Continued)

Musculoskeletal and connective tissue disorders	Back pain (Cameron 2013)	2 (5)	6 (16)	0.125
	Back pain (Hodgson 2016)	0	1 (5)	0.312
	Knee pain (Cameron 2013)	2 (5)	0	0.157
	Myalgia (Heppner 2005)	51 (30)	30 (32)	0.747
	Rib pain (Hodgson 2016)	0	1 (5)	0.312
Nervous system disorders	Nervous system disorder NOS (Johnston 2016)	14 (14)	13 (13)	0.728
	Impaired concentration (Peterson 1996)	0 (0)	2 (6)	0.069
	Sleepiness (Sampaio 2011)	3 (15)	3 (15)	1.000
Psychiatric disorders	Psychiatric symptom NOS (Cameron 2013)	4 (10)	2 (5)	0.414
Renal and urinary disorders	Urine colour abnormal ⁶ (McCormack 1987)	21 (6)	23 (6)	0.977
Reproductive system and breast disorders	Vaginal itching ⁷ (Eschenbach 1991)	55 (9)	48 (9)	0.714
Skin and subcutaneous tissues disorders	Allergic skin reaction ⁸ (Petersen 1997)	7 (8)	7 (8)	1.000
	Cutaneous symptom (Kvien 2004)	5 (6)	3 (4)	0.592
	Dermatitis (Cameron 2013)	1 (3)	2 (5)	0.541
	Hives (Mandhane 2017)	10 (7)	16 (12)	0.210
	Skin ulcer (Heppner 2005)	13 (8)	14 (15)	0.063
Surgical and medical procedures	Sinus operation NOS (Altenburg 2013)	1 (2)	2 (5)	0.514

Table 1. Rarely reported adverse events classified according to System Organ Classes (Continued)

	Surgery ⁹ (Valery 2013)	3 (7)	3 (7)	0.977
--	------------------------------------	-------	-------	-------

Abbreviations:

MedDRA: Medical Dictionary for Regulatory Activities.

NOS: not otherwise specified.

¹System Organ Classes are groupings by aetiology, manifestation site, or purpose defined by MedDRA 2018.

²Best matching term identified in MedDRA 2018.

³Reported as a postoperative complication.

⁴Reported as accident, fracture, or foreign body.

⁵Participants who developed a severe or life-threatening laboratory toxicity.

⁶Treated with erythromycin estolate or erythromycin stearate.

⁷Reported as “vaginal or rectal itching” - coded as vaginal itching.

⁸Adverse events reported at day 3.

⁹Type of surgery not specified.

Table 2. Deaths

Indication for treatment	Study ID	Follow-up period (days)	Participants who died		P value
			Macrolide N (%)	Placebo N (%)	
Acute respiratory tract infection	Van Delden 2012	7 ¹	9 (19)	6 (13)	0.450
Cancer	Barkhordar 2018 ²	n/a	11 (23)	10 (21)	0.804
	Bergeron 2017 ³	730	95 (41)	66 (29)	0.006
Cardiovascular disease	Anderson 1999 ⁴	730	5 (3)	4 (3)	0.720
	Berg 2005	730	10 (4)	9 (4)	0.837
	Cercek 2003	n/a	23 (3)	29 (4)	0.417
	Grayston 2005	1424	143 (7)	132 (7)	0.481
	Gupta 1997 ⁵	n/a	1 (3)	1 (5)	0.611
	Gurfinkel 1999	30	0	2 (2)	0.151
	Gurfinkel 1999	90	0	4 (4)	0.041
	Gurfinkel 1999	180	2 (2)	5 (5)	0.238
	Ikeoka 2007 ⁶	183	2 (5)	0	0.162

Table 2. Deaths (Continued)

	Jespersen 2006 ⁷	949	212 (10)	172 (8)	0.023
	Jespersen 2006 ⁸	2190	497 (23)	426 (19)	0.004
	Jespersen 2006 ⁹	3650	866 (40)	815 (37)	0.055
	Joensen 2008	767	28 (11)	26 (10)	0.693
	Kaehler 2005	365	1 (1)	1 (1)	0.990
	Karlsson 2009	548	5 (4)	8 (6)	0.418
	Kim 2004 ¹⁰	365	2 (3)	2 (3)	0.987
	Leowattana 2001 ¹¹	90	1 (2)	1 (2)	0.973
	Neumann 2001	365	16 (3)	13 (3)	0.579
	Sander 2002 ¹²	730	4 (3)	5 (4)	0.735
	Sinisalo 2002 ¹³	555	4 (5)	1 (1)	0.172
	Vainas 2005	730	20 (8)	25 (10)	0.396
	Vammen 2001	767	3 (7)	2 (4)	0.541
	Wiesli 2002	986	1 (5)	2 (10)	0.548
	Zahn 2003	365	28 (6)	26 (6)	0.739
Chronic respiratory disease	Albert 2011 ¹⁴	344	18 (3)	21 (4)	0.629
	Anthony 2014 ¹⁵	168	2 (5)	0	0.152
	Ballard 2011 ¹⁶	n/a ¹⁷	20 (18)	24 (22)	0.458
	Hahn 2006 ¹⁸	n/a	0	1 (5)	0.280
	Ozdemir 2011 ¹⁹	n/a	2 (5)	4 (11)	0.394
	Seemungal 2008	365	0	1 (2)	0.328
	Shafuddin 2015	420	3 (3)	5 (5)	0.443
	Uzun 2014 ²⁰	365	0	2 (4)	0.144
	Vos 2011 ²¹	2555	5 (33)	8 (62)	0.136

Table 2. Deaths (Continued)

Gastrointestinal condition	Aly 2007	n/a	5 (17)	6 (20)	0.739
	Berne 2002	n/a	2 (6)	2 (6)	0.903
	Ehsani 2013	n/a	0	1 (5)	0.311
	Gokmen 2012	14	0	1 (4)	0.302
	Ng 2007	n/a	2 (2)	4 (4)	0.406
	Nuntnarumit 2006 ²²	n/a	2 (9)	0	0.148
	Oei 2001 ²³	n/a	1 (4)	1 (4)	1.000
	Reignier 2002	n/a	6 (30)	8 (40)	0.507
	Robins-Browne 1983	7	1 (3)	1 (3)	1.000
HIV	Currier 2000	483	3 (1)	7 (2)	0.201
	El-Sadr 2000 ²⁴	386	5 (2)	5 (2)	0.980
	Jablonowski 1997	n/a	1 (< 1)	7 (2)	0.033
	Oldfield 1998	n/a	38 (45)	38 (44)	0.946
	Pierce 1996	427/402 ²⁵	107 (32)	137 (41)	0.017
Prevention of childhood mortality	Keenan 2018	7 ²⁶	4 (< 1)	1 (< 1)	0.195
	Keenan 2018	621 ²⁷	2404 (2)	2616 (3)	0.000
Sepsis	Giamarellos-Bourboulis 2008	28	31 (31)	28 (28)	0.642
	Giamarellos-Bourboulis 2008	90	43 (43)	60 (60)	0.016
	Giamarellos-Bourboulis 2014	28	56 (19)	51 (17)	0.648
Skin and soft tissue complaints	Schwameis 2017	30	0	1 (< 1)	0.318
Urogynaecological conditions	Kaul 2004 ²⁸	801/764 ²⁹	1 (< 1)	2 (1)	0.578

Table 2. Deaths (Continued)

Van den Broek 2009	n/a ³⁰	1 (< 1)	2 (< 1)	0.563
Van den Broek 2009	42 ³¹	7 (1)	3 (< 1)	0.205

Abbreviation:

HIV: human immunodeficiency virus.

n/a: not available.

¹Post-treatment.

²Death caused by relapse, infection, and other reasons. Relapse caused five and seven deaths in the macrolide and placebo groups, respectively.

³Relapse caused 52 and 23 deaths in the macrolide and placebo groups, respectively.

⁴Cardiovascular death.

⁵Cardiovascular death.

⁶Death caused by respiratory complications of chronic obstructive pulmonary disease or sepsis after limb revascularising surgery.

⁷All-cause mortality.

⁸All-cause mortality.

⁹All-cause mortality. Data obtained by e-mail correspondence with authors (Winkel 2017 [pers comm]).

¹⁰Cardiac death.

¹¹Cardiac death.

¹²Incomplete reporting of death at 4-year follow-up. We contacted the authors but received no reply.

¹³Death caused by ischaemic heart disease or cancer.

¹⁴Death caused by chronic obstructive pulmonary disease, cardiovascular attacks, neoplasm, or other/unknown causes. Report on data from Sadatsafavi 2016, a secondary study of Albert 2011.

¹⁵Death caused by bronchopneumonia with underlying coronary artery disease.

¹⁶Death caused by hypoxic respiratory failure, confirmed sepsis and/or necrotising enterocolitis, pulmonary haemorrhage, or withdrawal of life support due to intraventricular haemorrhage.

¹⁷Data collected at days 3, 5, 7, then weekly for the duration of the study, and at discharge.

¹⁸Death caused by asthma-related cause.

¹⁹Death caused by sepsis or necrotising enterocolitis.

²⁰Death caused by respiratory failure due to exacerbation in chronic obstructive pulmonary disease.

²¹Report on patients that never received open-label azithromycin. Report on data from Ruttens 2015, a secondary study of Vos 2011.

²²Death caused by severe bronchopulmonary dysplasia or from necrotising enterocolitis.

²³Death caused by necrotising enterocolitis and septicemia.

²⁴Death caused by liver failure, cardiovascular disease, cancer, an overdose of methadone, or wasting.

²⁵Follow-up reported separately for clarithromycin and placebo group.

²⁶Deaths reported within one week of study drug administration.

²⁷Follow-up period estimated as person-years (N = 323,302)/total number of children randomised (N = 190,238).

²⁸Deaths caused by trauma.

²⁹Follow-up period reported separately for azithromycin and placebo groups.

³⁰During pregnancy.

³¹During six weeks after delivery.

Table 3. Participants with macrolide-resistant bacteria

Participants with macrolide-resistant bacteria ¹ : 13 studies								
Study ID	Type of macrolide (days of treatment)	Time for follow-up swabs	Macrolide-resistant bacteria at baseline N (%)		Macrolide-resistant bacteria after treatment ² N (%)		Absolute increase in resistance with antibiotic (%)	Relative increase in resistance with antibiotic (%)
			Macrolide	Placebo	Macrolide	Placebo		
Bacharier 2015 ³	AZM (5)	≥ 14 days postintervention	5 (12)	4 (9)	8 (20)	7 (17)	0	1
Berg 2005 ⁴	CLM (16*)	Week 2	50 (34)	50 (34)	102 (69)	46 (31)	38	N/A
		Week 8			96 (65)	55 (37)	28	N/A
Berkhof 2013 ⁵	AZM (84)	Week 12	0	1 (2)	1 (3)	0	1	-2
Brusselle 2013 ⁶	AZM (182)	Week 26	11 (48)	9 (39)	20 (87)	8 (35)	43	6
Gibson 2017 ⁷	AZM (336)	Week 48	14 (22)	18 (26)	20 (51)	17 (41)	6	-3
McCallum 2015 ^{7,8}	AZM (21)	Day 23	8 (8)	13 (12)	7 (7)	13 (12)	1	1
Pierce 1996 ^{8,9}	CLM (315*)	Not specified	N/A	N/A	11 (58)	0	N/A	N/A
Roca 2016a ^{9,10}	AZM (1)	Day 3	12 (3)	11 (3)	19 (5)	9 (2)	3	N/A
		Day 6			25 (6)	17 (4)	2	N/A
		Day 14			41 (11)	15 (4)	7	N/A
		Day 28			56 (15)	13 (3)	12	N/A
Saiman 2010 ^{10,11}	AZM (168)	Day 168	38 (29)	50 (39)	43 (N/A)	9 (N/A)	N/A	N/A
Sirinavin 2003 ^{11,12}	AZM (5)	Day 7	5 (5)	4 (4)	1 (33)	5 (24)	8	9
		Day 30			3 (18)	0	17	18
		Day 60			1 (4)	3 (14)	9	-10

Table 3. Participants with macrolide-resistant bacteria (Continued)

		Day 90			10 (42)	7 (37)	4	5
Uzun 2014 12,13	AZM (365)	1 year	5 (23)	4 (20)	3 (12)	11 (41)	26	-10
Valery 2013 13,14	AZM (621*)	End of study	10 (24)	8 (22)	19 (46)	4 (11)	33	18
		> 30 days and ≤ 12 months postinter- vention ^{14,15}			6 (17)	3 (12)	3	3
Wilson 1977	ERY (7)	Post-treatment	0	1 (4)	0	1 (4)	0	1

[Brill 2016 \[pers comm\]](#) reported via email correspondence on both number of participants with resistant bacteria and the number of resistant isolates (unpublished data). We contacted the author again for information on what type of resistant bacteria they report on (macrolide-resistant or 'others'), and are awaiting author reply.

[Smith 2002](#) present the mean number of colony forming units of azithromycin-resistant streptococci per sample, and state that the number of streptococci resistant to 2 mg/L azithromycin was significantly higher in people who had taken azithromycin compared to placebo even at 22 weeks (data from Sefton 1996, a secondary study of [Smith 2002](#)). We contacted the author, but did not receive any reply.

[Wallwork 2006](#) report on nasal swabs from participants treated with roxithromycin and state that no macrolide-resistant organisms were noted to have developed. Data not given for placebo group.

[Wong 2012](#) state that macrolide resistance testing was not routinely undertaken, but two (4%) participants in the azithromycin group developed macrolide-resistant *Streptococcus pneumoniae* at six months.

Abbreviations:

AZM: azithromycin.

CLM: clarithromycin.

ERY: erythromycin.

N/A: not available.

*Mean duration of treatment.

¹Bacterial isolates tested vary between studies. The most common ones were: *Streptococcus pneumoniae*, *Haemophilus influenzae*, *Moraxella catarrhalis*, *Pseudomonas aeruginosa*, and *Staphylococcus aureus*.

²Some studies report on macrolide-resistant bacteria during treatment.

³A subsample of participants (14%) was tested for resistant bacteria. The authors also report on the number of participants acquiring azithromycin-resistant bacteria (6 in AZM group versus 4 in placebo group).

⁴Data from Figure 2 in [Berg 2005](#). Only the percentages of participants with macrolide-resistant bacteria are reported. We used the number of participants randomised and screened for culture of pathogens (N = 148 in both groups) to calculate the number of participants in each group.

⁵Data from Table 4 in [Berkhof 2013](#).

⁶A subsample of participants (42%) was tested for resistant bacteria.

⁷Data from Table S8 and Table S9 in [Gibson 2017](#). We only present data from nose swabs, as the same bacteria may be identified in the various samples (sputum, throat, nose). A subsample of participants was tested for resistant bacteria.

⁸Data from Table 3 in [McCallum 2015](#). We have reported on any of the macrolide-resistant bacteria.

⁹Report on people who contracted *Mycobacterium avium* complex infections.

¹⁰Data on mothers from Table 3 in [Roca 2016a](#). We only present data from mothers' nasopharyngeal swabs, as the same bacteria may be identified in the various samples (nasopharynx, milk, vagina).

¹¹Data from Table 4 in [Saiman 2010](#). Report on treatment-emergent bacteria at day 168. Not possible to calculate the percentage of resistant bacteria at day 168, as the given denominator varies for each reported micro-organism.

¹²Data from Table 4 in [Sirinavin 2003](#). Report on participants with a *Salmonella* isolate. The denominator (number with available data) varied significantly (range 3 to 98) at days 7, 30, 60, and 90.

¹³Data from supplementary Table 2 in [Uzun 2014](#). Number of participants with sputum samples used as denominator.

¹⁴Data from Table 4 in [Valery 2013](#).

¹⁵Data on post-intervention macrolide-resistant bacteria are from Table 3 in Hare 2015, a secondary study of [Valery 2013](#).

Table 4. Isolates with macrolide-resistant bacteria

Isolates with macrolide-resistant bacteria ¹ : 8 studies								
Study ID	Type of macrolide (days of treatment)	Time for follow-up swabs	Macrolide-resistant bacteria at baseline N (%)		Macrolide-resistant bacteria after treatment ² N (%)		Absolute increase in resistance with antibiotic (%)	Relative increase in resistance with antibiotic (%)
			Macrolide	Placebo	Macrolide	Placebo		
Albert 2011 ³	AZM (365)	At enrolment and every 3 months	23 (52)	28 (57)	38 (81)	44 (41)	35	-8
Altenburg 2013 ⁴	AZM (365)	Week 12 and 64 + exacerbations	7 (35)	8 (28)	53 (88)	29 (26)	55	9
Berg 2005 ⁵	CLM (16*)	"After therapy"	27 (35)	33 (38)	51 (66)	40 (45)	18	-7
Lildholdt 2003 ⁶	AZM (183)	Week 26	1 (2)	0	2 (14)	0	12	7
		Week 43			1 (6)	0	6	3
		Week 60			1 (9)	0	9	5
		Week 78			0	0	0	0
Seemungal 2008 ⁷	ERY (365)	12 months	0	0	1 (4)	0	4	N/A
Tita 2016	AZM (1)	Postpartum	N/A	N/A	3	4	N/A	N/A
Videler 2011	AZM (84)	Day 84	2 (4)	1 (2)	1 (2)	3 (7)	3	-3
Wilson 1979	ERY (7)	"Post-treatment"	0	0	0	0	0	N/A

Brill 2016 [pers comm] report via email correspondence on both the number of participants with resistant bacteria and the number of resistant isolates (unpublished data). We contacted the author again for information on what type of resistant bacteria they report on (macrolide-resistant or 'others'), and are awaiting author reply.

Van Delden 2012 state that azithromycin exposure did not lead to an MIC increase comparing the initial and last *Pseudomonas aeruginosa* isolates. Data not shown.

Abbreviations:

AZM: azithromycin.

CLM: clarithromycin.

ERY: erythromycin.

MIC: minimum inhibitory concentration.

N/A: not available.

*Mean duration of treatment.

¹Bacterial isolates tested vary between studies. The most common ones were: *Staphylococcus aureus*, *Streptococcus pneumoniae*, *Moraxella catarrhalis*, and *Haemophilus influenzae*.

²Some studies report on macrolide-resistant bacteria during treatment.

³The denominator varies. At baseline: cultures from participants who had selected respiratory pathogens cultured at enrolment. During course: cultures from participants who became colonised with selected respiratory pathogens during the course of the study. Note: a much larger number of participants were colonised in the placebo group compared to the azithromycin group during the course of treatment (range: 44 to 108).

⁴Data from supplementary online content, eResults from Altenburg 2013. Number of pathogens tested is used as denominator.

⁵Data from Table 3 in Berg 2005. Denominator: total number of oropharyngeal *Haemophilus parainfluenzae* strains (sensitive, intermediate, resistant).

⁶Data from Table 2 in Lildholdt 2003. Denominator: number of positive cultures (range: 6 to 47).

⁷Report on one resistant *Streptococcus pneumoniae*, and state that all *Haemophilus influenzae* were resistant or assumed constitutionally resistant to erythromycin.

Table 5. Proportion of macrolide-resistant streptococci

Proportion of macrolide-resistant streptococci ¹ isolates: 3 studies								
Study ID	Type of macrolide (days of treatment)	Time for follow-up of swabs	Proportion of resistant streptococci at baseline		Proportion of resistant streptococci after treatment		Absolute increase in resistance with antibiotic (%)	Relative increase in resistance with antibiotic (%)
			Macrolide	Placebo	Macrolide	Placebo		
Brusselle 2013 ²	AZM (182)	Day 30	18	11	52	10	35	6
		Day 180			74	18	49	8
		Day 210			44	12	25	5
Malhotra-Kumar 2007a ³	AZM (3)	Day 4	26	28	87	33	52	-27
		Day 8			83	34	47	-25
		Day 14			83	34	47	-25
		Day 28			80	33	45	-24

Table 5. Proportion of macrolide-resistant streptococci (Continued)

		Day 42			67	36	29	-16
		Day 180			46	23	21	-12
Malhotra-Kumar 2007b ⁴	CLM (7)	Day 8	30	25	81	31	45	10
		Day 14			71	31	35	8
		Day 28			63	30	28	7
		Day 42			59	28	26	6
		Day 180			43	21	17	4
Serisier 2013 ⁵	ERY (336)	Week 48	N/A	N/A	29	0	N/A	N/A

Abbreviations:

AZM: azithromycin.

CLM: clarithromycin.

ERY: erythromycin.

N/A: not available.

¹Denominator: number of streptococci.²Data from Figure S3 in Brusselle 2013. A subsample of participants (42%) was tested for resistant bacteria.³Data from Figure 2 in Malhotra-Kumar 2007a. Note that only about 47% of participants attended follow-up on day 180.⁴Data from Figure 2 in Malhotra-Kumar 2007b. Note that only about 47% of participants attended follow-up on day 180.⁵Data from eTable 2 in Serisier 2013. Results are presented for the intention-to-treat population. Report on median change in the proportion of macrolide-resistant streptococci.**APPENDICES****Appendix I. MEDLINE (Ovid) and Cochrane Central Register of Controlled Trials (CENTRAL) search strategy**

1 exp Macrolides/

2 macrolide*.tw,nm,ot.

3 (azithromycin* or clarithromycin* or erythromycin* or roxithromycin*).tw,nm,ot.

4 or/1-3

5 exp Placebos/

6 placebo*.tw,nm,ot.

7 5 or 6

8 4 and 7

Appendix 2. Embase (Elsevier) search strategy

#13 #8 AND #11 AND [1-1-2010]/sd NOT [22-8-2015]/sd (690)
 #12 #8 AND #11 (2,267)
 #11 #9 OR #10 (1,401,271)
 #10 random*:ab,ti OR placebo*:ab,ti OR crossover*:ab,ti OR 'cross-over':ab,ti OR factorial:ab,ti OR volunteer*:ab,ti OR allocat*:ab,ti OR assign*:ab,ti OR ((singl* OR doubl*) NEAR/2 blind*):ab,ti AND [embase]/lim (1,246,381)
 #9 'single blind procedure'/de OR 'double blind procedure'/de OR 'crossover procedure'/exp OR 'randomized controlled trial'/de (421,654)
 #8 #4 AND #7 (5,008)
 #7 #5 OR #6 (328,717)
 #6 placebo*:ab,ti AND [embase]/lim (204,119)
 #5 'placebo'/de AND [embase]/lim (263,844)
 #4 #1 OR #2 OR #3 (129,809)
 #3 azithromycin*:ab,ti OR clarithromycin*:ab,ti OR erythromycin*:ab,ti OR roxithromycin*:ab,ti AND [embase]/lim (31,108)
 #2 macrolide*:ab,ti AND [embase]/lim (14,020)
 #1 'macrolide'/exp AND [embase]/lim (126,714)

Appendix 3. CINAHL (EBSCO) search strategy

S19	S8 AND S18
S18	S9 OR S10 OR S11 OR S12 OR S13 OR S14 OR S15 OR S16 OR S17
S17	(MH "Quantitative Studies")
S16	TI placebo* OR AB placebo*
S15	(MH "Placebos")
S14	(MH "Random Assignment")
S13	TI random* OR AB random*
S12	TI ((singl* or doubl* or tripl* or trebl*) W1 (blind* or mask*)) OR AB ((singl* or doubl* or tripl* or trebl*) W1 (blind* or mask*))
S11	TI clinic* trial* OR AB clinic* trial*
S10	PT clinical trial
S9	(MH "Clinical Trials+")
S8	S4 AND S7
S7	S5 OR S6
S6	TI placebo* OR AB placebo*

(Continued)

S5	(MH "Placebos")
S4	S1 OR S2 OR S3
S3	TI (azithromycin* or clarithromycin* or erythromycin* or roxithromycin*) OR AB (azithromycin* or clarithromycin* or erythromycin* or roxithromycin*)
S2	TI macrolide* OR AB macrolide*
S1	(MH "Antibiotics, Macrolide+")

Appendix 4. LILACS (BIREME) search strategy

(mh:macrolides OR macrolide* OR macrólidos OR macrolídeos or mh:d02.540.505* OR mh:d02.540.576.500* OR mh:d04.345.674.500* OR mh:azithromycin OR azithromycin* OR azitromicina OR mh:d02.540.505.250.050* OR mh:clarithromycin OR clarithromycin* OR mh:claritromicina* OR mh:d02.540.505.250.100* OR mh:erythromycin OR erythromycin* OR eritromicina or mh:d02.540.505.250* OR mh:roxithromycin OR roxithromycin* OR roxitromicina OR mh:d02.540.505.250.630*) AND (mh:placebos OR placebo*)

Appendix 5. Web of Science (Clarivate Analytics) search strategy

#6	71	#4 AND #3 Refined by: publication years: (2015 OR 2016) Indexes = SCI-EXPANDED, SSCI,A&HCI, CPCI-S, CPCI-SSH, BKCI-S, BKCI-SSH, ESCI, CCR-EXPANDED, IC Timespan = 1985-2016
#5	1254	#4 AND #3 Indexes = SCI-EXPANDED, SSCI, A&HCI, CPCI-S, CPCI-SSH, BKCI-S, BKCI-SSH, ESCI, CCR-EXPANDED, IC Timespan = 1985-2016
#4	1,797,642	TOPIC: (random* or placebo* or crossover* or "cross over" or allocat* or ((doubl* or singl*) NEAR/1 blind*)) OR TITLE: (trial) Indexes = SCI-EXPANDED, SSCI, A&HCI, CPCI-S, CPCI-SSH, BKCI-S, BKCI-SSH, ESCI, CCR-EXPANDED, IC Timespan = 1985-2016
#3	1254	#2 AND #1 Indexes = SCI-EXPANDED, SSCI, A&HCI, CPCI-S, CPCI-SSH, BKCI-S, BKCI-SSH, ESCI, CCR-EXPANDED, IC Timespan = 1985-2016
#2	198,122	TOPIC: (placebo*) Indexes = SCI-EXPANDED, SSCI, A&HCI, CPCI-S, CPCI-SSH, BKCI-S, BKCI-SSH, ESCI, CCR-EXPANDED, IC Timespan = 1985-2016

(Continued)

#1	40,012	TOPIC: (macrolide* or azithromycin* or clarithromycin* or erythromycin* or roxithromycin*) Indexes = SCI-EXPANDED, SSCI, A&HCI, CPCI-S, CPCI-SSH, BKCI-S, BKCI-SSH, ESCI, CCR-EXPANDED, IC Timespan = 1985-2016
----	--------	---

CONTRIBUTIONS OF AUTHORS

Malene Plejdrup Hansen (MPH) contributed to the selection of studies, data extraction, 'Risk of bias' assessment, data analysis, and was responsible for drafting the review.

Anna M Scott (AMS) contributed to the selection of studies, data extraction, 'Risk of bias' assessment, data analysis, and the drafting of the review.

Amanda McCullough (AMcC) contributed to the selection of studies, data extraction, 'Risk of bias' assessment, and contributed to the final version of the review.

Sarah Thorning (ST) and Justin Clark (JC) performed the searches. ST contributed to the selection of studies, and both ST and JC contributed to the final version of the review.

Jeffrey K Aronson (JKA) provided methodological expertise on dealing with adverse events, and contributed to the final version of the review.

Elaine M Beller (EMB) provided statistical expertise and contributed to the final version of the review.

Paul P Glasziou (PG) and Tammy C Hoffmann (TH) contributed to the final version of the review.

Chris B Del Mar (CDM) conceived the original idea for this review. CDM resolved disagreements at any stage in the review process and contributed to the writing of the review.

DECLARATIONS OF INTEREST

Malene Plejdrup Hansen: senior research fellow at the Research Unit for General Practice in Aalborg funded by the Research Foundation of General Practice in Denmark. From 2014 to 2016 she was a postdoctoral fellow at the Centre for Research Excellence in Minimising Antibiotic Resistance from Acute Respiratory Infections (CREMARA) funded by the National Health and Medical Research Council (NHMRC), Australia (1044904).

Anna M Scott: senior research fellow at the Centre for Research Excellence in Minimising Antibiotic Resistance from Acute Respiratory Infections (CREMARA) funded by the National Health and Medical Research Council (NHMRC), Australia (1044904).

Amanda McCullough: postdoctoral fellow at the Centre for Research Excellence in Minimising Antibiotic Resistance from Acute Respiratory Infections (CREMARA) funded by the National Health and Medical Research Council (NHMRC), Australia (1044904).

Sarah Thorning: none known.

Jeffrey K Aronson: is a President Emeritus of the British Pharmacological Society and a member of the Advisory Board of the British National Formulary; was until recently a member of a Technology Appraisal Committee of the UK's National Institute for Health and Care Excellence (NICE); and is editor of textbooks on adverse drug reactions, including *Meyler's Side Effects of Drugs: The International Encyclopedia of Adverse Drug Reactions and Interactions*. He has published in peer-reviewed journals on different aspects of adverse drug reactions.

Elaine M Beller: co-investigator on the National Health and Medical Research Council (NHMRC)-funded Centre for Research Excellence grant on Antibiotic Resistance.

Paul P Glasziou: co-investigator on the National Health and Medical Research Council (NHMRC)-funded Centre for Research Excellence grant on Antibiotic Resistance.

Tammy C Hoffmann: co-investigator on the National Health and Medical Research Council (NHMRC)-funded Centre for Research Excellence grant on Antibiotic Resistance.

Justin Clark: Information Specialist of the Cochrane Acute Respiratory Infections Group and partly funded by the Centre for Research Excellence in Minimising Antibiotic Resistance from Acute Respiratory Infections (CREMARA) funded by the National Health and Medical Research Council (NHMRC), Australia (1044904).

Chris B Del Mar: Co-ordinating Editor of the Cochrane Acute Respiratory Infections Group and chief investigator at the Centre for Research Excellence in Minimising Antibiotic Resistance from Acute Respiratory Infections (CREMARA), both funded by the National Health and Medical Research Council (NHMRC), Australia. He has received royalties from BMJ Books and Elsevier for activities unrelated to this submitted work.

SOURCES OF SUPPORT

Internal sources

- Bond University, Gold Coast, Australia.
- Copenhagen University, Copenhagen, Denmark.
- Aalborg University, Aalborg, Denmark.

External sources

- National Health and Medical Research Council (1044904), Australia.
- Cochrane Review Support Programme, UK.

DIFFERENCES BETWEEN PROTOCOL AND REVIEW

The review differs from the protocol, [Hansen 2015](#), in the following ways.

Objectives and **Types of outcome measures:** while conducting this review we realised that it would be most appropriate to present each of the specific reported adverse events separately. Consequently, instead of handling the adverse events as adverse effects, adverse reactions, and serious adverse events, as stated in the protocol, we have presented each of the adverse events separately. We have reported on adverse events that occurred in $\geq 5\%$ in any of the groups (macrolide or placebo) ([Zarin 2016](#)). However, all reported adverse events are available: adverse events by System Organ Classes: threshold $\geq 5\%$, [Hansen 2018a](#), and adverse events by System Organ Classes $< 5\%$, [Hansen 2018b](#).

Trial authors very seldom referred to a specific definition of how they classified severe adverse events, and consequently we did not find it appropriate to report these as a composite outcome labelled 'severe adverse events'. However, every single adverse event reported in all of the included studies, regardless of how it was labelled by the trial authors, was extracted, and data are available ([Hansen 2018a](#); [Hansen 2018b](#)).

'Subsequent carriage of resistant bacteria' has been refined to 'subsequent carriage of macrolide-resistant bacteria'.

Types of studies: we clarified that we included trials with more than two intervention arms, if it was possible to identify a macrolide arm and a placebo arm. After the protocol was published, we decided to exclude purely pharmacodynamic and pharmacokinetic studies, unless they also reported clinical parameters. We also excluded studies with fewer than 20 participants randomised to each arm. We made these decisions after starting the title and abstract screening, when we realised that many of these small pharmacodynamic or pharmacokinetic studies posed a high risk of reporting drug-drug interactions of macrolides or non-macrolide-related adverse events.

Searching other resources and **Dealing with missing data:** in the protocol we stated that we would contact authors of trials if adverse events data were not published. However, as this evolved into an unexpectedly large review with generally very poor reporting of adverse events, we contacted only trial authors if adverse events were incompletely reported and an e-mail address was available in the publication.

Data collection and analysis: we stated in the protocol that MPH and ST would assess all studies identified by the searches, extract data, and assess risk of bias for each of the included studies. However, the size of the review necessitated involvement of additional authors.

ST participated in the process of selecting studies, while both AMcC and AMS participated in the selection of studies, data extraction, and 'Risk of bias' assessments. Uniform data collection was ensured by the participation of MPH at all stages and by having CDM as the third review author in resolving any discrepancies.

Measures of treatment effect: in the protocol we planned to express all outcomes as Peto odds ratios (OR) as we expected that the included trials would report on few adverse events. However, Peto OR mandates fixed-effect models, which would not be appropriate to apply to our data as several sources of heterogeneity that might undermine the use of a fixed-effect approach exist in this review.

Unit of analysis issues: we deviated from the protocol by including both participants and bacterial isolates as units of analysis when reporting subsequent carriage of macrolide-resistant bacteria.

Data synthesis: as trial authors used a wide range of terms when reporting adverse events, we categorised the reported adverse events using a clinically validated, standardised medical classification system, the Medical Dictionary for Regulatory Activities (MedDRA). We added a section describing the classification system to the review and how we analysed adverse events. To deal with an enormous long tail of (mostly irrelevant) adverse events described in tiny numbers, we decided that we would undertake a meta-analysis when ≥ 3 studies reported a specific adverse event.

Subgroup analysis and investigation of heterogeneity: as in the case of meta-analyses of the primary outcomes, at least three studies were required for subgroup analyses.