

LETTER • OPEN ACCESS

## Ensuring that offsets and other internationally transferred mitigation outcomes contribute effectively to limiting global warming

To cite this article: Myles Allen *et al* 2021 *Environ. Res. Lett.* **16** 074009

View the [article online](#) for updates and enhancements.

ENVIRONMENTAL RESEARCH  
LETTERS

## LETTER

## OPEN ACCESS

RECEIVED  
14 January 2021REVISED  
24 April 2021ACCEPTED FOR PUBLICATION  
29 April 2021PUBLISHED  
23 June 2021

Original content from  
this work may be used  
under the terms of the  
[Creative Commons  
Attribution 4.0 licence](#).

Any further distribution  
of this work must  
maintain attribution to  
the author(s) and the title  
of the work, journal  
citation and DOI.

Ensuring that offsets and other internationally transferred  
mitigation outcomes contribute effectively to limiting global  
warmingMyles Allen<sup>1,2</sup> , Katsumasa Tanaka<sup>3,4</sup> , Adrian Macey<sup>5</sup> , Michelle Cain<sup>6</sup> , Stuart Jenkins<sup>2</sup> ,  
John Lynch<sup>2</sup> and Matthew Smith<sup>1,2</sup><sup>1</sup> Environmental Change Institute, School of Geography and the Environment, University of Oxford, Oxford, United Kingdom<sup>2</sup> Atmospheric, Oceanic and Planetary Physics, Department of Physics, University of Oxford, Oxford, United Kingdom<sup>3</sup> Laboratoire des Sciences du Climat et de l'Environnement (LSCE), IPSL, CEA/CNRS/UVSQ, Université Paris-Saclay, Gif-sur-Yvette, France<sup>4</sup> Earth System Risk Analysis Section, Earth System Division, National Institute for Environmental Studies (NIES), Tsukuba, Japan<sup>5</sup> Institute for Governance and Policy Studies, Victoria University of Wellington, Wellington, New Zealand<sup>6</sup> Centre for Environmental and Agricultural Informatics, Cranfield University, Bedford, United KingdomE-mail: [myles.allen@ouce.ox.ac.uk](mailto:myles.allen@ouce.ox.ac.uk)**Keywords:** offsets, Paris Agreement, internationally transferred mitigation outcomes, voluntary carbon markets, greenhouse gas metrics  
Supplementary material for this article is available [online](#)

## Abstract

Ensuring the environmental integrity of internationally transferred mitigation outcomes, whether through offset arrangements, a market mechanism or non-market approaches, is a priority for the implementation of Article 6 of the Paris Agreement. Any conventional transferred mitigation outcome, such as an offset agreement, that involves exchanging greenhouse gases with different lifetimes can increase global warming on some timescales. We show that a simple 'do no harm' principle regarding the choice of metrics to use in such transactions can be used to guard against this, noting that it may also be applicable in other contexts such as voluntary and compliance carbon markets. We also show that both approximate and exact 'warming equivalent' exchanges are possible, but present challenges of implementation in any conventional market. Warming-equivalent emissions may, however, be useful in formulating warming budgets in a two-basket approach to mitigation and in reporting contributions to warming in the context of the global stocktake.

## 1. Background

Article 6 of the Paris Agreement provides for parties to help achieve their nationally determined contributions (NDCs) through internationally transferred mitigation outcomes (ITMOs). These may take several forms: 'cooperative approaches' (Article 6.2) such as the recent Switzerland–Peru agreement [1]; the market mechanism established under Article 6.4 but not yet operational; and non-market approaches (Article 6.8) for which a not-yet-operational 'framework' has been established. Common to all three is a party (or non-state actor) discharging an undertaking to reduce emissions by paying for or otherwise facilitating corresponding reductions of net emissions (including removals) by another party. ITMOs were extensively discussed at COP 25 in Madrid, 2019, and much remains unresolved [2].

The concerns about environmental integrity under Article 6 are sourced in the well-documented experience of the Kyoto Protocol's flexibility mechanisms—international emissions trading, joint implementation and the clean development mechanism (CDM). Three major concerns are: use of 'hot air' to meet obligations, lack of additionality (where emissions reductions would have happened under business as usual and so create no increase in overall mitigation) and perverse incentives (e.g. HFC 23 destruction projects under the CDM which led the EU, New Zealand and other countries to ban units from these projects from their emissions trading schemes). Such concerns explain the cautious approach [3] many parties, and especially developing countries, are taking to Article 6, which is effectively replacing the Kyoto mechanisms but in a broader context where all countries will be undertaking mit-

igation contributions via their NDCs. Here we focus specifically on the challenge of ensuring the environmental integrity of transfers that involve multiple greenhouse gases (GHGs), and in particular how to avoid unintended warming outcomes resulting from such transfers involving GHGs of different atmospheric residence times.

The use of ‘robust accounting’ to help ensure transparency and environmental integrity is a requirement of Article 6. Three possible definitions of environmental integrity have been identified [4] in the context of Article 6: aggregate achievement of mitigation targets; no increase in global aggregate emissions; and a decrease of global aggregate emissions. All present challenges in the context of multi-gas trading. The 2nd and 3rd definitions both depend on the metric used to aggregate emissions as well as on the counterfactual case in the absence of trading, while the first needs to be qualified ‘where these targets support the achievement of the long-term temperature goal (LTTG)’ (many current ‘mitigation targets’ represent increases of emissions above what would be expected without further policy intervention, so simply meeting and not exceeding these is clearly inconsistent with the LTTG [5]). In the context of the Paris agreement, however, mitigation is undertaken explicitly ‘in order to achieve’ the LTTG, so any outcome or mitigation instrument, such as an ITMO, that might compromise the achievement of the LTTG could be seen as compromising environmental integrity.

While discussion of accounting metrics is continuing under the UNFCCC, it was agreed at COP24 in Katowice that parties would use 100 years time-horizon global warming potential ( $GWP_{100}$ ) values from the IPCC 5th Assessment Report [6] (AR5) to report aggregate emissions and removals of GHGs, expressed as  $CO_2$ -equivalent. The adoption of consistent GWP values is welcome, and provided net emissions of individual gases are also reported separately, which is also required by the UNFCCC reporting protocols, it does not compromise transparency.

## 2. Problems with the environmental integrity of multi-gas transactions

Relying exclusively on  $GWP_{100}$  in ITMOs or offset transactions, however, could increase global warming on some timescales, contrary to the overall aim of Article 2 of the Paris Agreement which sets out to limit warming and does not specify a timescale. For example, suppose a party or non-state actor A decides to emit 1 t  $CO_2$ -equivalent of methane, a potent but short-lived climate pollutant (SLCP), that they had otherwise pledged to avoid emitting. Instead, A decides to pay B to sequester 1 t  $CO_2$ -equivalent of a very-long-lived, cumulative pollutant like  $CO_2$ . Although it has no impact on nominal aggregate  $CO_2$ -equivalent emissions calculated using  $GWP_{100}$ ,

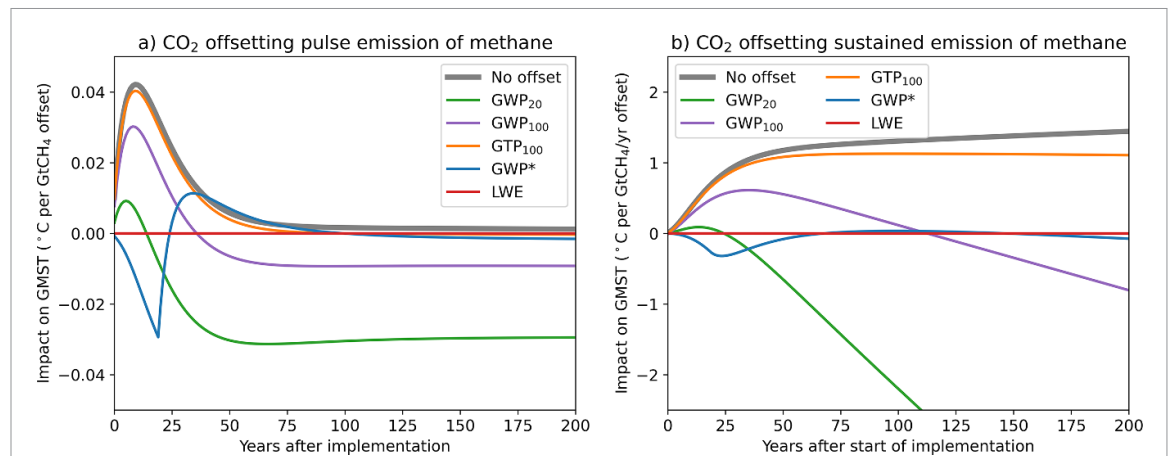
this transaction results in an increase in global temperature for approximately 45 years, and lowered temperatures thereafter (purple line in figure 1(a)). If, conversely, A decides to offset the emission of 1 t of  $CO_2$  by paying B to avoid emitting 1 t  $CO_2$ -equivalent of methane, global temperatures are increased on all timescales greater than 45 years (purple line in figure 2(a)) [7–9].

Given the current level and rate of warming (1.2 °C and about 0.25 °C per decade respectively [10]), any scenario that limits warming to ‘well below 2 °C’ must require, by simple geometry [11], a substantial slow-down if not a complete halt to warming by 2060. Hence any transaction that results in an increase in warming for 45 years, or any timescale on which temperatures might peak, risks compromising the achievement of the LTTG and hence environmental integrity. Likewise, the Paris Agreement did not set out only to limit warming by mid-century without regard to what happens thereafter, so a transaction that increases global temperatures after 2060 could also be argued to be inconsistent with the LTTG.

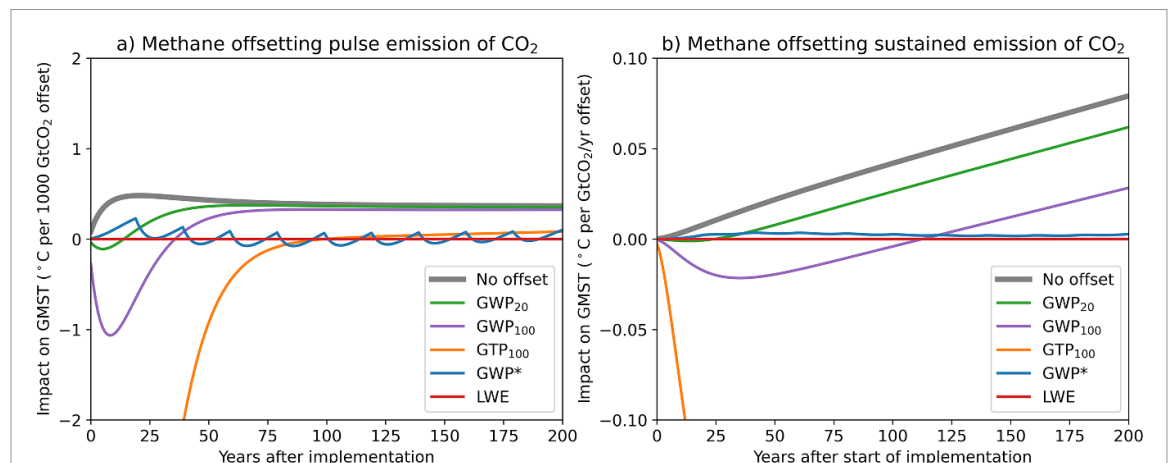
Replacing  $GWP_{100}$  with some other metric, such as the 20-year  $GWP_{20}$ , or 100-year global temperature-change potential,  $GTP_{100}$ , does not solve this problem, since either one transaction or the other would inevitably result in an increase in global temperature on some timescale. The effect is even more pronounced when considering the impact of offsetting sustained emissions. Using avoided methane emissions, landfill methane capture and destruction or restoring tides to coastal wetlands [12] to offset sustained  $CO_2$  emissions using  $GWP_{20}$  (green line in figure 2(b)) would cause temperatures to increase continuously from year 30 onwards, while using  $GTP_{100}$  to offset sustained methane emissions with  $CO_2$  removal causes immediate substantial warming (yellow line in figure 1(b)).

## 3. A dual valuation proposal

Since it is not known when peak warming will occur, any instrument that results in higher global temperatures on any timescale risks compromising the achievement of the LTTG. It has been argued [13] that, because of the challenge of limiting warming to 1.5 °C, ‘pursuing efforts’ should be interpreted as a commitment to return temperatures to below 1.5 °C by 2100, hence providing a timescale. Article 2 of the Paris Agreement is, however, more commonly [14] interpreted as a single goal requiring parties to hold global temperatures ‘well-below 2° C’ and as close to 1.5 °C as they can. Moreover, many adverse impacts of climate change, and hence the risk of dangerous anthropogenic interference in the climate system, increase with peak warming [15] even if temperatures decline thereafter. Hence any instrument, such as a  $CO_2$ -for-methane exchange denominated in  $GWP_{100}$ , that increases peak warming further above



**Figure 1.** Impact on global mean surface temperature of transfers involving 'offsetting' the emission of methane with avoided emission or removal of CO<sub>2</sub>. Left panel shows the impact of a one-off transfer occurring in year 0, while the right panel shows the impact of a sustained transfer offsetting a constant rate of emission of methane with a constant rate of avoided emission or removal of CO<sub>2</sub>, starting in year 0. Green, purple and yellow lines show impact on global temperature when the amount of CO<sub>2</sub> is calculated using GWP<sub>20</sub>, GWP<sub>100</sub>, & GTP<sub>100</sub>, respectively, blue lines using warming-equivalent emissions calculated using GWP\* and red lines using linear warming-equivalent emissions. Grey lines show warming caused by methane emissions without any CO<sub>2</sub> offsetting. Based on the 'do no harm' principle proposed here, GWP<sub>20</sub> would be the recommended conventional metric for this class of transaction. All calculations performed using the standard AR5 impulse response model with thermal response parameters scaled to give an equilibrium climate sensitivity of 2.75 °C (original model was 3.9 °C) [6].



**Figure 2.** As figure 1, but for transfers involving offsetting emission of CO<sub>2</sub> with avoided emission of methane. GTP<sub>100</sub> would be the recommended conventional metric for this class of transaction under a 'do no harm' principle.

1.5 °C, or increases the risk of peak temperatures exceeding 2 °C, is difficult to reconcile with the fundamental aims of both the Paris Agreement and the UNFCCC itself.

To guard against this unintended outcome, parties to any ITMO or offset contract could use a metric value among those assessed by the IPCC that results in 'an overall mitigation of global emissions' [16] whichever metric is used to calculate it. Given the results in figures 1 and 2, this would ensure that the transaction does not significantly increase global warming on any policy-relevant timescale, consistent with the spirit of Article 6.4: throughout the agreement it is clear that mitigation is undertaken 'in order to meet the LTTG'.

Applying this principle would mean using GTP<sub>100</sub> to calculate the amount of avoided methane

emissions required to offset the emission of CO<sub>2</sub> (yellow lines in figure 2), and using GWP<sub>20</sub> to calculate the avoided CO<sub>2</sub> emissions or CO<sub>2</sub> sequestration required to offset the emission of methane (green lines in figure 1). If a cumulative pollutant is being used to offset the emission of a SLCP, the risk is that this might cause short-term warming, so a metric reflecting short-term behaviour such as GWP<sub>20</sub> is used. Conversely, if a SLCP is being used to offset the emission of a cumulative pollutant, the risk is that this might cause warming in the long term, so a metric that reflects long-term behaviour like GTP<sub>100</sub> is used.

The use of GWP<sub>20</sub> and GTP<sub>100</sub> as bounding valuations is somewhat arbitrary: why not GTP<sub>75</sub>? We suggest these because there is some familiarity with them in both the IPCC and UNFCCC, but the concept of warming-equivalent emissions, discussed further

below, provides a less arbitrary justification for a broadly similar range of values.

This ‘dual valuation’ proposal is inspired by the concept of ‘dual accounting’ [17], extended to GTP<sub>100</sub> to avoid over-representing the short-term response [18]. Reference [17] argue that GHGs should be reported using at least two metrics to emphasise the distinct timeframes of their impacts, but leave open the question of which metric should be used in any individual decision or transaction. Our proposal extends this using a transparent ‘do no harm’ (on any policy-relevant timescale) decision rule.

The broad spread between ‘buying’ and ‘selling’ valuations might discourage exchanges involving gases with very different lifetimes. While this could hamper net progress towards mitigation targets due to higher costs for GHG abatements as a result of the restricted use of ITMOs, it would also discourage ‘lock-in’ of policies involving unsustainable combinations of emissions and removals [19]. This reflects previous calls for a ‘two-basket’ approach to mitigation, where it has been argued that shorter- and longer-lived gases are best constrained under separate policies [9]. It would also support any stocktake of progress towards a LTTG: it is impossible to assess the impact on global temperatures of emissions pledges expressed as CO<sub>2</sub>-equivalent emissions aggregated using any pulse-emission metric (so including GWP<sub>20</sub>, GWP<sub>100</sub> and GTP<sub>100</sub>) involving an unspecified mix of long-lived and short-lived GHGs.

The use of dual valuation in ITMOs would ensure that overall warming on all timescales is either the same as or lower than would occur in the absence of any transferred mitigation outcomes. Hence, if a global stocktake of aggregate contributions to mitigation outcomes without transfers were consistent with achieving a LTTG, then if transfers are allowed using dual valuation and (an important proviso) issues with additionality and avoidance of double-counting are addressed, then they would also be consistent with achieving that LTTG with transfers. There are, however, more fundamental problems, that we do not address here, in how ITMOs are reflected in parties’ own NDCs. These issues arise under any regime of participant-determined contributions, and remain under discussion [20].

Allowing ITMOs with dual valuation could, in principle, improve economic efficiency over a strict two-basket approach without compromising environmental integrity. Under a two-basket approach, the amount of mitigation of short-lived versus long-lived GHGs has to be set by policy rather than discovered by the market, which could conflict with the cost-effectiveness principle of the UNFCCC (Article 3.3). Many marginal abatement cost curves for SLCPs are, however, strongly non-linear [21], with a large fraction of emissions avoidable at very low cost. In principle, there is an economic efficiency argument for

allowing the market to discover these opportunities, but because they are so low-cost, they may be expected to occur independent of how ITMOs are defined. The advantage of dual valuation is that it ensures these reductions can still occur, but are not over-valued in terms of CO<sub>2</sub>, thus minimising the degree to which they undermine incentives for CO<sub>2</sub> emissions reductions.

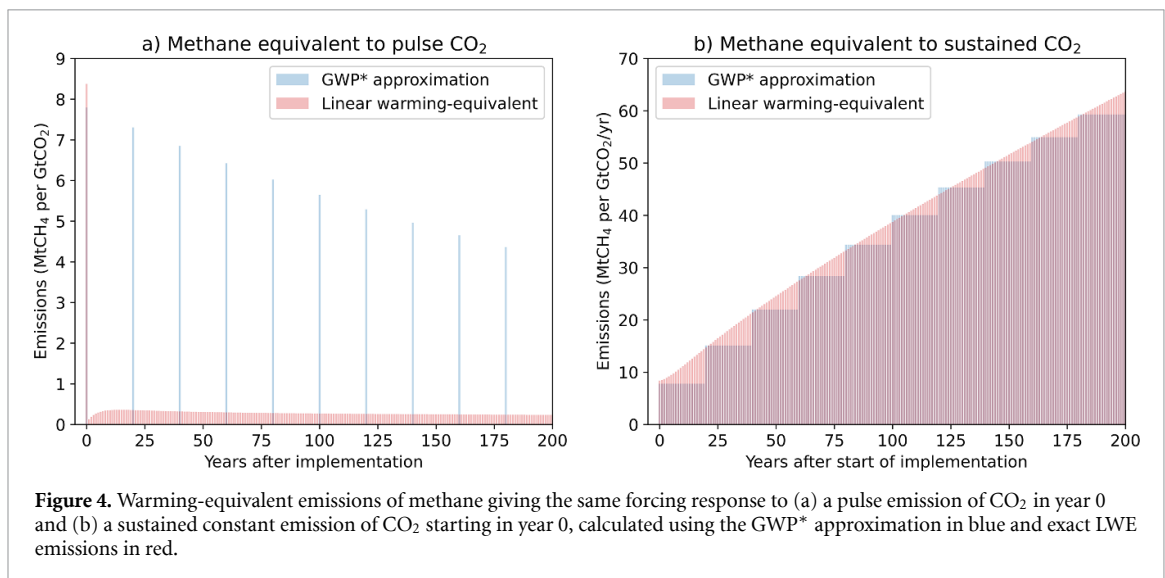
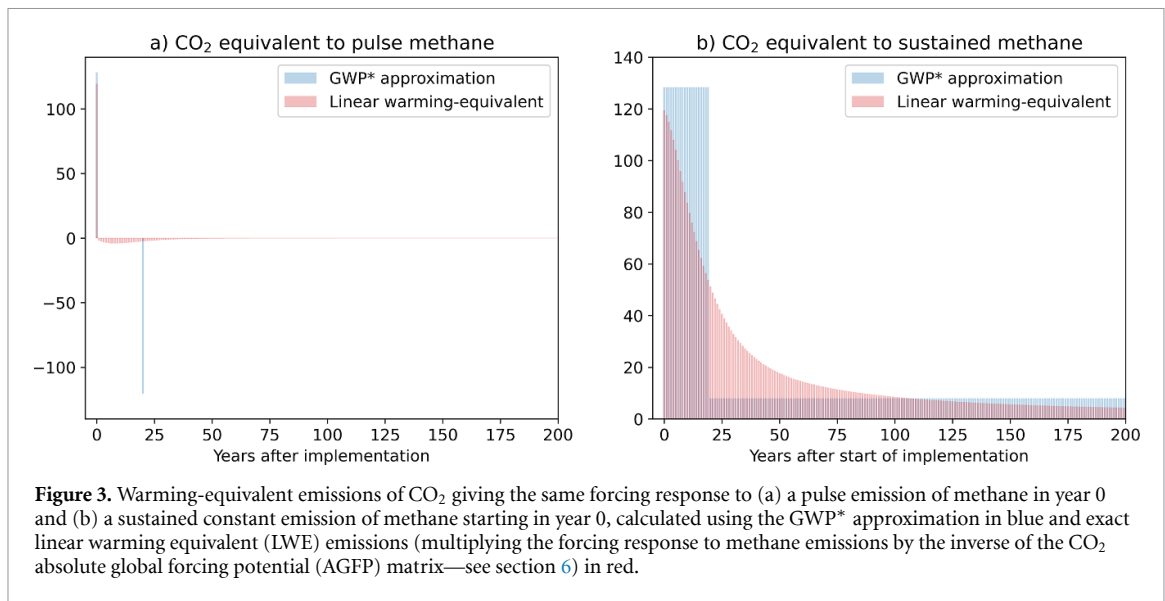
#### 4. Climate neutral transactions using warming-equivalent emissions

To illustrate the difficulties inherent in transactions involving gases with very different lifetimes, we consider what it would take to make such transactions genuinely ‘climate neutral’, in the sense of not causing warming or cooling on any timescale. This would require formulating ITMOs and offsets in terms of ‘warming-equivalent’ emissions.

Methods exist that have been designed to find emissions of SLCPs that approximate the impact of CO<sub>2</sub> emissions on global temperatures on all timescales, and could therefore be used to explore climate neutrality [22, 23]. Various formulations of warming-equivalent emissions have been proposed, either explicitly or implicitly [8, 24, 25], and although they differ in details, they share the common feature that a pulse emission of CO<sub>2</sub> is considered approximately equivalent to a permanently sustained change in the emission rate of methane or any SLCP.

The blue lines in figures 1 and 2 show the impact of one recently-proposed [22] method of calculating warming-equivalent emissions, GWP\*, which uses a ‘flow’ term to represent the short-term impact of any change in SLCP emission rate, and a ‘stock’ term to represent the longer-term adjustment to past increases (the original GWP\* formulation [26] simply equated a one-off pulse CO<sub>2</sub> emission with a sustained increase in SLCP emission rate). Coefficients are further refined to be precisely consistent with radiative forcing from the AR5 impulse response model (see section 6, and [27] for the full derivation).

This method equates an 1 t yr<sup>-1</sup> increase in methane emission rate (1 tCH<sub>4</sub> yr<sup>-1</sup>) with an emission of 128 tCO<sub>2</sub> yr<sup>-1</sup> for the 20 years after the increase occurs, followed by 8 tCO<sub>2</sub> yr<sup>-1</sup> thereafter (figure 3(b)). The AR5 value of GWP<sub>100</sub> for methane (28) is reflected in these coefficients: warming-equivalent emissions  $E^*(t) = 4.53E(t) - 4.25E(t - 20)$  for any SLCP, where  $E(t)$  are CO<sub>2</sub>-equivalent emissions calculated using GWP<sub>100</sub>, hence  $E^*(t)$  is easily calculated for any SLCP reported under UNFCCC guidelines. They capture both the large immediate warming impact of any increase in methane emission rates, and the much lower warming impact of sustained methane emissions [28]. Under GWP\*, a pulse emission of methane is equated with an immediate pulse emission of CO<sub>2</sub> followed by a slightly smaller pulse CO<sub>2</sub> removal 20 years later

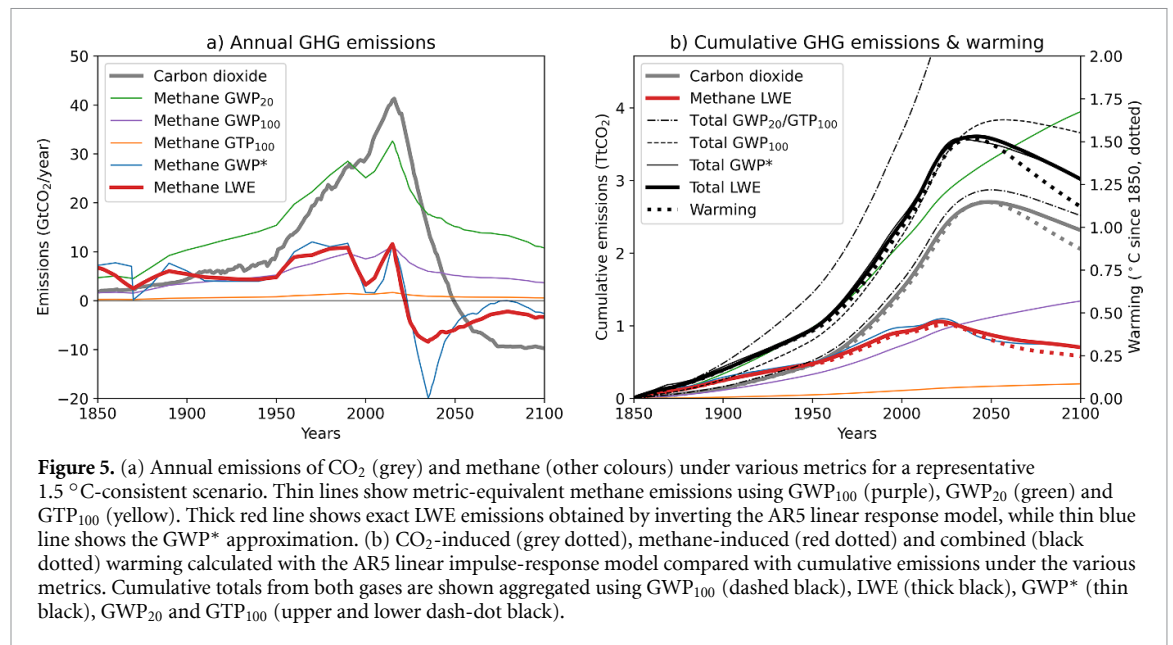


(figure 3(a)), while a pulse emission of CO<sub>2</sub> is equated with ongoing methane emissions represented by a succession of methane pulses declining exponentially in magnitude (see section 6 and figure 4(a)). Hence a warming-equivalent offset of either gas involves an immediate removal (or avoided emissions) of the other gas plus a commitment to further emissions or removals in the future.

Although GWP\* is an improvement on any of the non-warming-equivalent metrics, particularly when applied to the offsetting of sustained emissions of either CO<sub>2</sub> or methane (blue lines in figures 1(b) and 2(b)), we can go one stage further, and calculate the ‘Linear Warming Equivalent (LWE)’ methane emissions required to compensate exactly for the warming caused by a CO<sub>2</sub> emission and vice versa by inverting the linear impulse-response model used to evaluate metric values (see section 6). This calculation, which is both exact and metric-independent (since the same model is used for all metrics), implies that a pulse

emission of 1 tCH<sub>4</sub> has the same warming impact as a pulse emission of 120 tCO<sub>2</sub> (the ratio of methane, including indirect effects, to CO<sub>2</sub> radiative efficiencies per tonne [6]) followed by sustained CO<sub>2</sub> removal following a continuously-varying profile that removes an average of 2 tCO<sub>2</sub> yr<sup>−1</sup> for the first 50 years, and declines thereafter (figure 3(a), red). A pulse emission of 1000 tCO<sub>2</sub> has the same warming impact as a pulse emission of 8.4 tCH<sub>4</sub> followed by sustained methane emission at an average rate of 0.32 tCH<sub>4</sub> yr<sup>−1</sup> for the first 50 years and declining thereafter (figure 4(a), red). Transactions based on LWE emissions have, by construction, no impact on global temperature on any timescale (subject to the linearisation underlying the impulse-response model), shown by the red lines in figures 1 and 2.

Comparing red and blue emissions series in figures 3(a) and (b) suggests the GWP\* metric might be further improved by defining the change in methane emission rate as the difference between the



current years' emissions and average emissions over the past 40 years, rather than the instantaneous value 20 years ago. This is indeed the case, and also has the advantage of reducing the dependency of current GWP\* emissions on events that occurred 20 years ago. Since, however, this complicates the definition of GWP\* and has no impact on cumulative GWP\* emissions on multi-decade timescales, we continue to use the published formulation here.

There is no geophysical reason why warming-equivalent emissions could not be used in the formulation of fully climate neutral offsetting contracts and ITMOs. There are, however, evident challenges [13] in implementing warming-equivalent exchanges, in particular in a party or non-state actor taking on an obligation to an indefinitely-sustained commitment to avoided emissions in future, as would be the case if SLCPs are used to offset CO<sub>2</sub> emissions [9, 29]. Such commitments become particularly problematic at a time when the supply of emissions to be avoided is declining because of global mitigation efforts. As a thought experiment, an alternative to indefinite commitments would be to agree a set time-frame for avoided SLCP emissions, with the remaining balance offset by a one-off CO<sub>2</sub> removal: for example, if methane were to offset a pulse emission of 1000 GtCO<sub>2</sub>, near-exact warming equivalence could be obtained with an immediate removal or avoided emission of  $1000/128 = 7.8$  tCH<sub>4</sub> followed by a removal of 938 ( $1000 \times 120/128$ ) tCO<sub>2</sub> after 20 years, when the next pulse of methane 'comes due' in figure 4(a).

These climate-neutral transactions formulated in terms of warming-equivalent emissions also explain why the apparently ad-hoc proposal in the first part of this paper works as it does: when CO<sub>2</sub> removal is being used to offset methane emissions, we need a

removal of order 100 tCO<sub>2</sub>/tCH<sub>4</sub> to match the immediate impact of a methane emissions pulse shown in figure 3(a), even though much of that CO<sub>2</sub> could, in a perfect warming-equivalent transaction, be re-emitted over the following decades. Hence an exchange rate comparable to GWP<sub>20</sub> must be used to avoid a short-term warming. In contrast, when avoided methane emissions are being used to offset CO<sub>2</sub>, a total of 1/8th tCH<sub>4</sub>/tCO<sub>2</sub> needs to be eventually removed or avoided to compensate for a CO<sub>2</sub> emission pulse (summing to infinity the blue geometric series in 4a), much more than the 1/28th or 1/84th tCH<sub>4</sub> implied by GWP<sub>100</sub> or GWP<sub>20</sub>, and closer to the rate implied by GTP<sub>100</sub>. This also corresponds to the 8:1 ratio required to offset a sustained emission of either gas that has been constant for at least 20 years (figure 3(b)).

Finally, we re-emphasise how warming-equivalent emissions can be used to inform policies in a two-basket approach [9] to mitigation under a global temperature goal, by relating cumulative emissions directly to temperature outcomes [22]. CO<sub>2</sub>-warming-equivalent emissions have, by construction, approximately the same impact on global temperatures as CO<sub>2</sub> emissions. Figure 5(a) shows annual emissions of CO<sub>2</sub> and methane under a range of metrics for a representative 1.5 °C scenario (the median emissions profile of 1.5 °C scenarios in SR1.5 [30]), while figure 5(b) compares cumulative emissions under these different metrics with warming calculated with the AR5 linear model. Cumulative emissions of CO<sub>2</sub> and both exact (LWE) and approximate (GWP\*) warming-equivalent emissions of methane match CO<sub>2</sub>-induced, methane-induced and combined warming up to the time of peak warming (and would match cooling trends after

peak warming if compared to a non-linear model that accounts for changing airborne fraction [11, 29]). This is a linear calculation, and hence can be used to assess both historical contributions to warming and contributions to achieving a temperature goal for individual countries and non-state actors. In contrast, cumulative CO<sub>2</sub>-equivalent emissions of methane aggregated using the conventional GWP<sub>100</sub> are effectively meaningless: they happen, by coincidence, to be approximately proportional to methane-induced warming to date, but diverge as soon as methane emissions start to fall, while cumulative CO<sub>2</sub>-equivalent methane emissions under both GWP<sub>20</sub> and GTP<sub>100</sub> fail to reflect historical contributions to warming entirely.

## 5. Conclusions

There are many challenges in the effective implementation of ITMOs and offset markets, including monitoring, verification, double-counting, additionality and permanence [31]. For ITMOs or offset contracts to cause global warming by design, however, is both undesirable and avoidable. Our ‘dual valuation’ proposal, valuing transactions using the emission metric that results in an overall mitigation of global emissions whatever metric is used to evaluate it, would represent a simple way to take advantage of some opportunities for low-cost SLCP emission reductions without compromising the overall aim of the Paris Agreement to limit the increase in global average temperatures (with no specified timescale). It is consistent with both the underlying scientific framework and metrics presented in AR5 (which informed the Paris Agreement), and more recent research on alternative metric concepts. More work is needed to determine whether insisting on climate neutrality or better in ITMOs using dual valuation would lead to an overall increase in climate mitigation.

A two-basket approach, under which emissions of cumulative pollutants and SLCPs are specified separately in inventories, NDCs and mid-century long-term strategies would be the most robust in terms of supporting stocktakes of progress to a LTTG, because there would then be a transparent link between reported and projected emissions and warming outcomes. But however desirable scientifically, the potential costs of a pure two-basket approach should also be recognised. Suppose country A is implementing an economy-wide carbon price of \$25 per tCO<sub>2</sub>, while methane abatement opportunities are available in country B for less than \$100 per tCH<sub>4</sub> that are not being realised because country B has not adopted a particularly ambitious NDC. This is clearly inefficient on any measure. The simplest solution would be for country B to enhance the ambition of the SLCP component of its NDC, but this may take time, and require additional resources. In the meantime, introducing ITMOs using dual valuation would allow

country A to support achieving those methane abatement opportunities without flooding the market and undermining their domestic CO<sub>2</sub> mitigation efforts.

We also show that fully climate neutral transactions could be constructed, but if SLCPs are used to completely offset CO<sub>2</sub> emissions, these would require a potentially indefinite commitment to future emission reductions or removals to compensate for the climate impact of current CO<sub>2</sub> emissions, presenting even more implementation challenges. Either exact or approximate warming-equivalent emissions can, however, be used to compare the global temperature implications of separate targets for cumulative climate pollutants and SLCPs in a two-basket approach to mitigation in pursuit of a LTTG.

## 6. Methods

For methane with a GWP<sub>100</sub> of 28.4 and using updated coefficients [27] for GWP\*, CO<sub>2</sub>-warming-equivalent emissions are given by  $E^*(t) = 128 \times E_{\text{CH}_4}(t) - 120 \times E_{\text{CH}_4}(t - 20)$ , where  $E_{\text{CH}_4}(t)$  are methane emissions at time  $t$ , and  $E_{\text{CH}_4}(t - 20)$  methane emissions in the 20 years earlier. CO<sub>2</sub>-warming-equivalent emissions corresponding to a 1 tCH<sub>4</sub> pulse emission of methane in year 0 are therefore a pulse of 128 tCO<sub>2</sub>-we in year 0 and a pulse removal of 120 tCO<sub>2</sub>-we in year 20 (blue bars in figure 3(a)), as the two terms on the RHS of the definition become non-zero at these respective points in time. Coefficients from ref. [22] are scaled by a factor of 1.13 to ensure an exact match between 100 years integrated radiative forcing caused by a pulse methane emission and that caused by the warming-equivalent emission of CO<sub>2</sub> [27]. This improves consistency with the underlying linear impulse response model and the modelled response to ambitious mitigation scenarios (as expected, because the impulse response model is tuned to a constant-composition scenario).

Methane warming-equivalent emissions under GWP\* corresponding to a 1000 tCO<sub>2</sub> pulse are a  $1000/128 = 7.8$  tCH<sub>4</sub> pulse in year 0 (the first term on RHS of the definition of  $E^*$ , because in this case  $E_{\text{CH}_4}(t - 20) = 0$ ). After 20 years,  $E_{\text{CH}_4}(t - 20) = 7.8$  tCH<sub>4</sub>, so to match the impact of ongoing zero emissions of CO<sub>2</sub>, a further emission of  $7.8 \times 120/128 = 7.3$  tCH<sub>4</sub> is required to give zero warming-equivalent emissions  $E^*$ . This is followed by a sequence of pulses at 20-year intervals each 120/128 of the previous pulse (blue bars in figure 4(a)), giving an eventual total of  $(1000/128)/(1 - 120/128) = 125$  tCH<sub>4</sub>, using the standard formula for summing a geometric series. Figures 3(b) and 4(b), for step emission profiles, are simply the time-integral of a series of the pulses shown in figures 3(a) and 4(a) respectively.

Exact LWE emissions can be calculated by noting that the forcing timeseries resulting from any emission perturbation timeseries of a GHG A, under

the linearity assumptions inherent in all metric calculations, is given by the equation  $\mathbf{f} = \mathbf{F}_A \mathbf{e}_A$  where the  $i$ th element of the vector  $\mathbf{f}$  is the forcing in year  $i$ , the  $j$ th element of the vector  $\mathbf{e}_A$  is emissions in year  $j$ , and  $\mathbf{F}_A$  is a lower-diagonal Toeplitz matrix the first column of which is the first derivative of the AGWP of gas A, known as the Absolute Global Forcing Potential, AGFP [23]. The next column is identical to the first column lagged by 1 year and so on, so  $(\mathbf{F}_A)_{ij} = \text{AGFP}_{i-j+1} = \text{AGWP}_{i-j+1} - \text{AGWP}_{i-j}$  for all  $i \geq j$  and zero otherwise. Because the AGFP matrix is generally invertible, the emissions anomaly timeseries of gas B that gives an identical forcing history and hence temperature response to an emissions anomaly timeseries of gas A is given by  $\mathbf{e}_B = \mathbf{F}_B^{-1} \mathbf{F}_A \mathbf{e}_A$ .

Warming caused by a timeseries of CO<sub>2</sub> emissions representing the exact LWE counterpart to a timeseries of methane emissions is identical to the warming caused by those methane emissions. Hence LWE emissions, by construction, indicate precisely the same sensitivity of warming at some arbitrary date in the future to variations in emissions now as is given by the time-dependent GTP [32]. Warming-equivalent emissions can thus be thought of as a generalisation of the time-dependent GTP from a single-year pulse to a complete emissions history.

Timeseries of CO<sub>2</sub> emissions that give identical forcing and hence warming responses to pulse and constant methane emissions under the linear impulse response model used for metric calculations in AR5 are shown in red in figure 3, while figure 4 shows warming-equivalent emissions of methane corresponding to pulse and constant CO<sub>2</sub> emissions. Thick red lines in figure 5 show annual and cumulative linear-warming-equivalent emissions of methane calculated by applying this formula to the full 251 years emissions timeseries 1850–2100. The operation clearly acts as a strong high-pass filter, equating strongly declining methane emissions with negative warming-equivalent emissions of CO<sub>2</sub>, as required to have the same impact on global temperatures.

Figure 3 also explains why it is important that a time-interval  $\Delta t$  in the definition of GWP\* must be of the order of 20 years: the size of the coefficients multiplying  $E(t)$  and  $E(t - \Delta t)$  are inversely proportional to this time-interval. If  $\Delta t$  is substantially less than 20 years, then the coefficient multiplying  $E(t)$  exceeds the ratio of the instantaneous radiative efficiencies of methane and CO<sub>2</sub>. This time-interval was presented in [22, 26] as a pragmatic choice, but it turns out to play a more fundamental role [27]. Confusion over this [33] has led to a widespread misconception that warming-equivalent emissions are only applicable to global scenarios. This cannot be the case because global emissions are simply the

sum of contributions expressed in any linear metric, so warming-equivalent emissions can be calculated on any scale. The sensitivity to  $\Delta t$  is simply less obvious for smoother global timeseries. On timescales shorter than 20 years, exact LWE emissions give a more accurate indication of warming-equivalent emissions but whether this precision is worth the additional complexity is debateable, since internal variability would mask the temperature response even to rapid forcing changes on these timescales.

## Data availability statement

A Python notebook ITMO\_figs.ipynb and datafile IAMC\_med15\_plushist.csv to reproduce the calculations and figures in this article are provided as supplementary files (available online at [stacks.iop.org/ERL/16/074009/mmedia](https://stacks.iop.org/ERL/16/074009/mmedia) and at [www.oxfordmartin.ox.ac.uk/pollutants/](http://www.oxfordmartin.ox.ac.uk/pollutants/)).

## Acknowledgments

K T and M R A acknowledge support from the Integrated Research Program for Advancing Climate Models (TOUGOU Program), the Ministry of Education, Culture, Sports, Science, and Technology, Japan; M R A and M C were additionally supported by the FORCeS and 4C H2020 projects under Grant Agreement Numbers 821205 and 821003 and A M by the Institut d'Etudes Avancées de Nantes, 5, allée Jacques Berque, 44000 Nantes, France. J L acknowledges funding from the Wellcome Trust, Our Planet Our Health (Livestock, Environment and People—LEAP), award number 205212/Z/16/Z. M A S, M C and M R A acknowledge support from the Natural Environment Research Council award number NE/T004053/1 and the Oxford Martin Programme on Climate Pollutants. K T also benefited from State assistance managed by the National Research Agency in France under the 'Programme d'Investissements d'Avenir' under the reference 'ANR-19-MPGA-0008'.

## ORCID iDs

Myles Allen  <https://orcid.org/0000-0002-1721-7172>

Katsumasa Tanaka  <https://orcid.org/0000-0001-9601-6442>

Adrian Macey  <https://orcid.org/0000-0002-6963-893X>

Michelle Cain  <https://orcid.org/0000-0003-2062-6566>

Stuart Jenkins  <https://orcid.org/0000-0003-2284-0302>

John Lynch  <https://orcid.org/0000-0001-7863-1767>

## References

- [1] (Available at: <https://andina.pe/ingles/noticia-peru-switzerland-sign-agreement-to-reduce-effects-of-climate-change-818437.aspx>)
- [2] (Available at: <https://unfccc.int/sites/default/files/resource/SBSTA51.DT10d.pdf>)
- [3] See for example the submission to the UNFCCC on article 6 by the association of small island states (AOSIS) (available at: [www4.unfccc.int/sites/SubmissionsStaging/Documents/167\\_z131542508049675849-AOSIS%20Submission%20on%20Art%206.2%20and%20%206.4.Nov.2017.cleandocx344\\_131542508049675849-AOSIS%20Submission%20on%20Art%206.2%20and%20%206.4.Nov.2017.cleandocx.pdf](http://www4.unfccc.int/sites/SubmissionsStaging/Documents/167_z131542508049675849-AOSIS%20Submission%20on%20Art%206.2%20and%20%206.4.Nov.2017.cleandocx344_131542508049675849-AOSIS%20Submission%20on%20Art%206.2%20and%20%206.4.Nov.2017.cleandocx.pdf))
- [4] Schneider L and Theuer S L H 2019 Environmental integrity of international carbon market mechanisms under the Paris Agreement *Clim. Policy* **19** 386–400
- [5] La Hoz Theuer S, Schneider L and Broekhoff D 2019 When less is more: limits to international transfers under article 6 of the Paris Agreement *Clim. Policy* **19** 401–13
- [6] Myhre G et al 2013 Anthropogenic and natural radiative forcing *Climate Change 2013: The Physical Science Basis. Contribution of Working Group I to the 5th Assessment Report of the IPCC* ed T F Stocker et al (Cambridge: Cambridge University Press)
- [7] Fuglestad J S, Bernsten T K, Godal O and Skodvin T 2000 Climate implications of GWP-based reductions in greenhouse gas emissions *Geophys. Res. Lett.* **27** 409–12
- [8] Shine K P, Fuglestad J S, Hailemariam K and Stuber N 2005 Alternatives to the global warming potential for comparing climate impacts of emissions of greenhouse gases *Clim. Change* **68** 281–302
- [9] Daniel J S et al 2012 Limitations of single-basket trading: lessons from the Montreal protocol for climate policy *Clim. Change* **111** 241–8
- [10] Hausteijn K, Allen M R, Forster P M, Otto F E L, Mitchell D M, Matthews H D and Frame D J 2017 A robust real-time global warming index *Sci. Rep.* **7** 15417
- [11] Leach N J, Millar R J, Hausteijn K, Jenkins S, Graham E and Allen M R 2018 Current level and rate of warming determine emissions budgets under ambitious mitigation *Nat. Geosci.* **11** 574–9
- [12] Kroeger K D, Crooks S, Moseman-Valtierra S and Tang J 2017 Restoring tides to reduce methane emissions in impounded wetlands: a new and potent blue carbon climate change intervention *Sci. Rep.* **7** 11914
- [13] Schleussner C F, Nauels A, Schaeffer M, Hare W and Rogelj J 2019 Inconsistencies when applying novel metrics for emissions accounting to the Paris Agreement *Environ. Res. Lett.* **14** 124055
- [14] Rajamani L and Werksman J 2018 The legal character and operational relevance of the Paris Agreement's temperature goal *Phil. Trans. R. Soc. A* **376** 20160458
- [15] Hoegh-Guldberg O et al 2018 Impacts of 1.5° C global warming on natural and human systems *Global Warming of 1.5° C. An IPCC Special Report* ed V Masson-Delmotte et al (IPCC)
- [16] 2015 UNFCCC/CP/2015/L.9/Rev.1, Article 6.4d
- [17] Ocko I, Hamburg S P, Jacob D, Keith D W, Keohane N O, Oppenheimer M, Roy-Mayhew J D, Schrag D P and Pacala S W 2017 Unmask temporal trade-offs in climate policy debates *Science* **356** 492–3
- [18] Tanaka K, Cavalett O, Collins B and Cherubini F 2019 Asserting the climate benefits of the coal-to-gas shift across temporal and spatial scales *Nat. Clim. Change* **9** 389–96
- [19] Wang-Helmreich H and Kreibich N 2019 The potential impacts of a domestic offset component in a carbon tax on mitigation of national emissions *Renew. Sustain. Energy Rev.* **101** 453–60
- [20] Fuessler J, Kohli A, Spalding-Fecher R and Broekhoff D 2019 Article 6 in the Paris Agreement as an ambition mechanism: options and recommendations (available at: [www.carbonlimits.no/wp-content/uploads/2019/07/Ambition-Raising-and-Article-6-Final.pdf](http://www.carbonlimits.no/wp-content/uploads/2019/07/Ambition-Raising-and-Article-6-Final.pdf))
- [21] Huntingford C et al 2015 The implications of carbon dioxide and methane exchange for the heavy mitigation RCP2.6 scenario under two metrics *Environ. Sci. Policy* **51** 77–87
- [22] Cain M, Lynch J, Allen M R, Fuglestad J S, Frame D J and Macey A H 2019 Improved calculation of warming-equivalent emissions for short-lived climate pollutants *Npj Clim. Atmos. Sci.* **2** 1–7
- [23] Collins W, Frame D J, Fuglestad J S and Shine K P 2020 Stable climate metrics for emissions of short and long-lived species—combining steps and pulses *Environ. Res. Lett.* **15** 024018
- [24] Wigley T M L 1998 The Kyoto Protocol: CO<sub>2</sub> CH<sub>4</sub> and climate implications *Geophys. Res. Lett.* **25** 2285–8
- [25] Lauder A R et al Offsetting methane emissions—an alternative to emission equivalence metrics *Int. J. Greenhouse Gas Control* **12** 419–29
- [26] Allen M R, Fuglestad J S, Shine K P, Reisinger A, Pierrehumbert R T and Forster P M 2016 New use of global warming potentials to compare cumulative and short-lived climate pollutants *Nat. Clim. Change* **6** 773–6
- [27] Smith M, Cain M and Allen M R 2021 Further improvement of warming-equivalent emissions calculation *npj Clim. Atmos. Sci.* **4** 19
- [28] Lynch J, Cain M, Pierrehumbert R and Allen M R 2020 Demonstrating GWP\*: a means of reporting warming-equivalent emissions that captures the contrasting impacts of short- and long-lived climate pollutants *Environ. Res. Lett.* **15** 044023
- [29] Allen M R, Shine K P, Fuglestad J S, Millar R J, Cain M, Frame D J and Macey A H 2018 A solution to the misrepresentations of CO<sub>2</sub>-equivalent emissions of short-lived climate pollutants under ambitious mitigation *npj Clim. Atmos. Sci.* **1** 16
- [30] Huppmann D et al 2018 IAMC 1.5° C scenario explorer and data hosted by IIASA *Integrated Assessment Modeling Consortium and International Institute for Applied Systems Analysis* (<https://doi.org/10.22022/SR15/08-2018.15429>)
- [31] Müller B and Michaelowa A 2019 How to operationalize accounting under article 6 market mechanisms of the Paris Agreement *Clim. Policy* **7** 812–9
- [32] Shine K P, Bernsten T K, Fuglestad J S, Skeie R B and Stuber N 2007 Comparing the climate effect of emissions of short- and long-lived climate agents *Phil. Trans. R. Soc. A* **365** 1903–14
- [33] Rogelj J and Schleussner C-F 2019 Unintentional unfairness when applying new greenhouse gas emissions metrics at country level *Environ. Res. Lett.* **14** 114039